www.vishay.com

Vishay Spectrol

Ten Turns Servo or Bushing Mount Hall Effect Sensor in Size 09 (22.2 mm)



QUICK REFERENCE DATA Multi Turn ROTATIONAL, hall effect Sensor type Output type Wires or rear turrets Market appliance Industrial 7/8" (22.2 mm) Dimensions

FEATURES

All electrical angles available up to: 3600°



- Accurate linearity down to: ± 0.5 % RoHS • Very long life: 50M cycles for servo, 10M cycles COMPLIANT for bushing
- Non contacting technology: Hall effect; true power on sensor
- · Model dedicated to applications requiring long life
- Material categorization: For definitions of compliance please see www.vishay.com/doc?99912

ELECTRICAL SPECIFICATIONS				
PARAMETER	STANDARD SPECIAL			
Electrical angle	10 turns 3600°	Any other angle upon request		
Linearity	± 1 %	± 0.5 %		
Supply voltage	5 V _{DC} ± 10 %	Other upon request		
Supply current	< 16 mA for single	< 32 mA for redundant		
Output signal	Analog ratiometric 1 % to 99 % of V _{supply} (other on request) or PWM 1 kHz, 10 % to 90 % duty cycle or SPI binary on 5 V or binary on 3.3 V			
Over voltage protection	+ 20 V _{DC}			
Reverse voltage protection	- 10 V _{DC}			
Load resistance recommended	Min. 1 k Ω for analog output and PWM output			
Hysteresis static	10° on drive shaft			

MECHANICAL SPECIFICATIONS		
PARAMETER		
Mechanical travel	3600° continuous	
Bearing type	A sleeve bearing for bushing model/2 ball bearings for servo model	
Standard	IP 50; other on request	
Resolution	12 bits for analog and PWM, 14 bits for SPI	

ORDERING INFORMATION/DESCRIPTION									
34 THE	В	1	Α	Т	Α	2S22	XXXX	BO 1	e1
MODEL	MOUNTING TYPE	NUMBER OF SIGNALS	LINEARITY	OUTPUT TYPE	OUTPUT SIGNAL	SHAFT TYPE	SPECIAL REQUEST	PACKAGING	LEAD FINISH
	B: Bushing S: Servo	1: Single 2: Redundant	A: ± 1 % B: ± 0.5 %	T: Turrets Z: Custom W: Wires	A: Analog CW B: Analog CCW C: PWM CW D: PWM CCW E: SPI CW ⁽¹⁾ F: SPI CCW ⁽¹⁾ G: Analog inverted slope H: PWM inverted slope K: SPI inverted slope ⁽¹⁾ Z: Other output	2: 3.175 mm 9: Special P: Plain S: Slotted Z: Other type		Box of 1 piece	
					Shaft ler	ngth from moun	ting face sta	ndard: 22 mm	

Note

⁽¹⁾ SPI output \rightarrow output type: Wires

SAP PART NUMBERING GUIDELINES							
34 THE	S	2	В	Т	С	2P12	XXXX
MODEL	SERVO TYPE	2 OUTPUT SIGNALS	LINEARITY	OUTPUT TYPE	OUTPUT SIGNAL	SHAFT TYPE	SPECIAL REQUEST
			B: ± 0.5 %				
Revision: 25-Jul- ⁻	12		1			Docume	ent Number: 5711

For technical questions, contact: sferprecisionpot@vishay.com

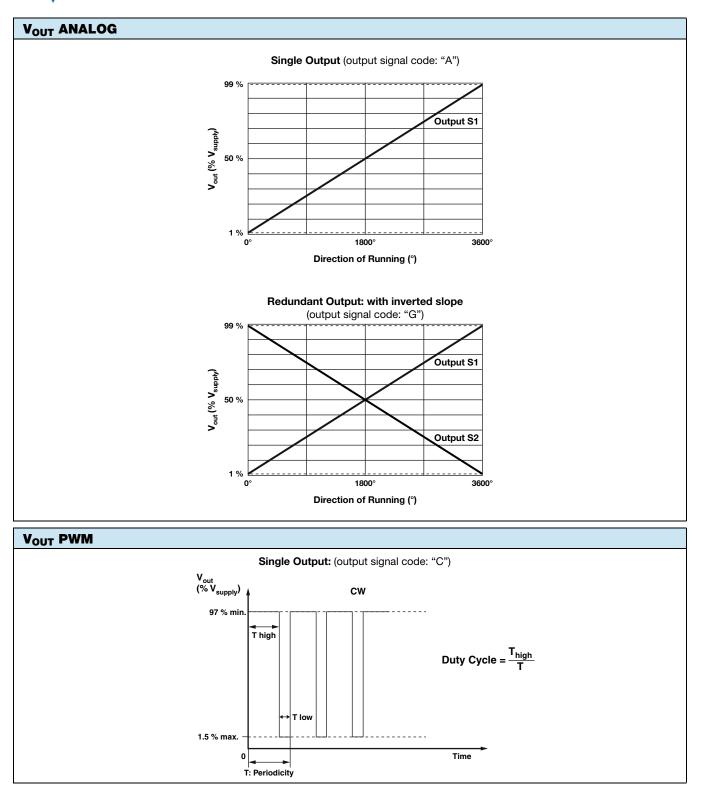
ARE SUBJECT TO SPECIFIC DISCLAIMERS, SET FORTH AT www.vishay.com/doc?91000

THIS DOCUMENT IS SUBJECT TO CHANGE WITHOUT NOTICE. THE PRODUCTS DESCRIBED HEREIN AND THIS DOCUMENT

www.vishay.com

34 THE

Vishay Spectrol



V_{OUT} SPI

Notice on demand

Output signal code: "E" if CW (single or redundant identical) Output signal code: "F" if CCW (single or redundant identical) Output signal code: "K" if CW (if redundant but inverted slope)

Downloaded from Arrow.com.

Document Number: 57114

2

SHAY, www.vishay.com

34 THE

Vishay Spectrol

MECHANICAL SPECIFICATIONS				
PARAMETER	STANDARD SPECIA			
Mounting type	Servo mounting type or bushing mount (delivered with nut and washer)			
Housing	Anodized aluminum			
Shaft guiding	2 ball bearings for servo and sleeve bearing for bushing			
Shaft	Stainless steel Ø 3.175 Other on reques			
Outputs	Turrets Other on request			
Mechanical travel	3600° and no stop			

ENVIRONMENTAL SPECIFICATIONS				
Operating temperature range	- 40 °C; + 85 °C			
Life	> 10M of cycles for bushing > 50M of cycles for servo			
Rotational speed (max.)	1200 rpm			
Immunity to radiated electromagnetic disturbances	200 V/m 150 kHz/1 GHz, IEC 62132-2 part 2 (level A)			
Immunity to power frequency magnetic field	200 A/m 50 Hz/60 Hz, EN 61000-4-8 (level A)			
Radiated electromagnetic emissions	30 MHz/1 GHz < 30 dBµV/m, EN 61000-6-4 (level A)			
Electrostatic discharges	Contact discharges: ± 4 kV Air discharges: ± 8 kV, EN 61000-4-2			
Sine vibration on 3 axes	1.5 mm or 20 <i>g</i> from 10 Hz to 2000 Hz			
Mechanical shocks on 3 axes	50 g, 11 ms, half sine			

3 For technical questions, contact: <u>sferprecisionpot@vishay.com</u>

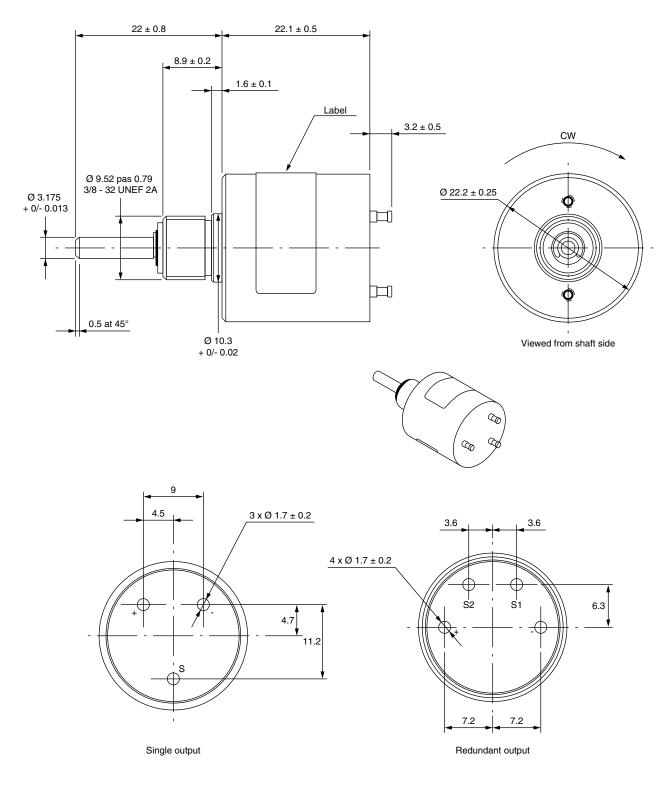
THIS DOCUMENT IS SUBJECT TO CHANGE WITHOUT NOTICE. THE PRODUCTS DESCRIBED HEREIN AND THIS DOCUMENT ARE SUBJECT TO SPECIFIC DISCLAIMERS, SET FORTH AT www.vishay.com/doc?91000



Vishay Spectrol

DIMENSIONS in millimeters

Drawing for bushing mount type: 34THEB...



4 For technical questions, contact: <u>sferprecisionpot@vishay.com</u>

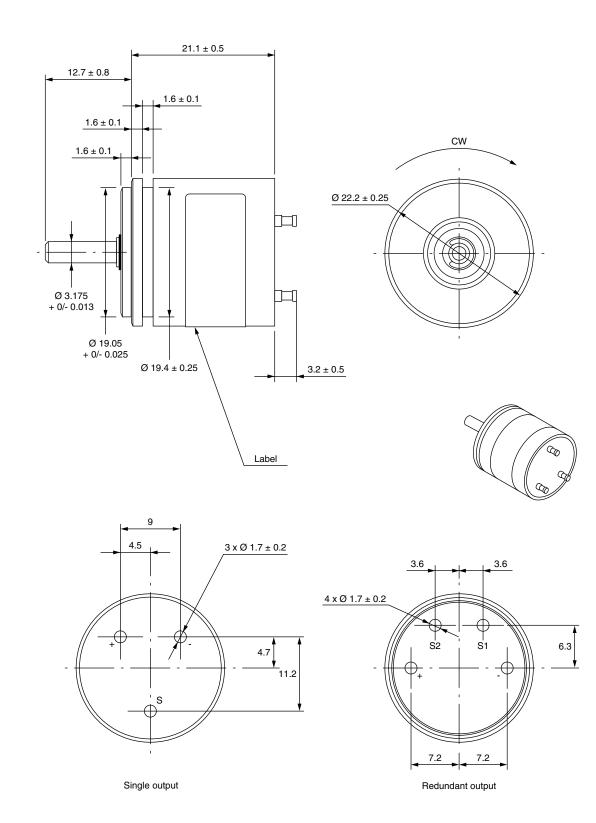
THIS DOCUMENT IS SUBJECT TO CHANGE WITHOUT NOTICE. THE PRODUCTS DESCRIBED HEREIN AND THIS DOCUMENT ARE SUBJECT TO SPECIFIC DISCLAIMERS, SET FORTH AT www.vishay.com/doc?91000



Vishay Spectrol

DIMENSIONS in millimeters

Drawing for servo mount type: 34THES...



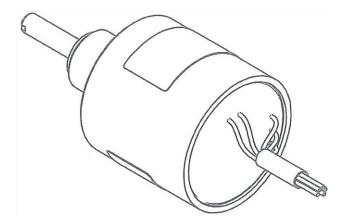
5 For technical questions, contact: sferprecisionpot@vishay.com

THIS DOCUMENT IS SUBJECT TO CHANGE WITHOUT NOTICE. THE PRODUCTS DESCRIBED HEREIN AND THIS DOCUMENT ARE SUBJECT TO SPECIFIC DISCLAIMERS, SET FORTH AT www.vishay.com/doc?91000

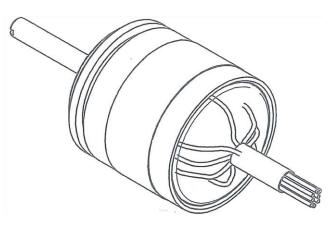
www.vishay.com

BUSHING AND SERVO TYPES

Output by wires for output signal "SPI" single and redundant



SINGLE SPI OUTPUT (servo and bushing)			
WIRE COLOR	OUTPUT		
Yellow	GND (-)		
Red	MOSI		
Green	V _{CC} (+)		
White	SS		
Blue	SCLK		



REDUNDANT SPI OUTPUT (servo and bushing)			
WIRE COLOR	OUTPUT		
Black	V-		
Red	V+		
Yellow	O/I 1		
Blue	CLK 1		
White	/SS 1		
Green	O/I 2		
Violet	CLK 2		
Grey	/SS 2		

THIS DOCUMENT IS SUBJECT TO CHANGE WITHOUT NOTICE. THE PRODUCTS DESCRIBED HEREIN AND THIS DOCUMENT ARE SUBJECT TO SPECIFIC DISCLAIMERS, SET FORTH AT www.vishay.com/doc?91000



Vishay

Disclaimer

ALL PRODUCT, PRODUCT SPECIFICATIONS AND DATA ARE SUBJECT TO CHANGE WITHOUT NOTICE TO IMPROVE RELIABILITY, FUNCTION OR DESIGN OR OTHERWISE.

Vishay Intertechnology, Inc., its affiliates, agents, and employees, and all persons acting on its or their behalf (collectively, "Vishay"), disclaim any and all liability for any errors, inaccuracies or incompleteness contained in any datasheet or in any other disclosure relating to any product.

Vishay makes no warranty, representation or guarantee regarding the suitability of the products for any particular purpose or the continuing production of any product. To the maximum extent permitted by applicable law, Vishay disclaims (i) any and all liability arising out of the application or use of any product, (ii) any and all liability, including without limitation special, consequential or incidental damages, and (iii) any and all implied warranties, including warranties of fitness for particular purpose, non-infringement and merchantability.

Statements regarding the suitability of products for certain types of applications are based on Vishay's knowledge of typical requirements that are often placed on Vishay products in generic applications. Such statements are not binding statements about the suitability of products for a particular application. It is the customer's responsibility to validate that a particular product with the properties described in the product specification is suitable for use in a particular application. Parameters provided in datasheets and / or specifications may vary in different applications and performance may vary over time. All operating parameters, including typical parameters, must be validated for each customer application by the customer's technical experts. Product specifications do not expand or otherwise modify Vishay's terms and conditions of purchase, including but not limited to the warranty expressed therein.

Hyperlinks included in this datasheet may direct users to third-party websites. These links are provided as a convenience and for informational purposes only. Inclusion of these hyperlinks does not constitute an endorsement or an approval by Vishay of any of the products, services or opinions of the corporation, organization or individual associated with the third-party website. Vishay disclaims any and all liability and bears no responsibility for the accuracy, legality or content of the third-party website or for that of subsequent links.

Except as expressly indicated in writing, Vishay products are not designed for use in medical, life-saving, or life-sustaining applications or for any other application in which the failure of the Vishay product could result in personal injury or death. Customers using or selling Vishay products not expressly indicated for use in such applications do so at their own risk. Please contact authorized Vishay personnel to obtain written terms and conditions regarding products designed for such applications.

No license, express or implied, by estoppel or otherwise, to any intellectual property rights is granted by this document or by any conduct of Vishay. Product names and markings noted herein may be trademarks of their respective owners.