HCTF Series



Vishay Beyschlag

High Current Thermal Fuse

FEATURES

- Functioning temperature: $\mathcal{G}_{F} = (235 \pm 15) \ ^{\circ}\text{C}$
- Holding temperature: $\vartheta_{\rm H} = 160 \ ^{\circ}{\rm C}$
- Current: ≤ 55 A
- · Suitable for resistive welding systems
- · Material categorization: For definitions of compliance please see www.vishay.com/doc?99912

APPLICATIONS

- Automotive
 - Fan control units
 - ABS
 - Diesel glow plug relays
 - Diesel pre-heaters
 - Electric coolant pumps

TECHNICAL SPECIFICATIONS				
DESCRIPTION	HCTF 235			
Functioning temperature ϑ_{F}	(235 ± 15) °C			
Holding temperature $\vartheta_{\rm H}$ (1000 h)	160 °C			
Voltage U _{DC}	24 V			
Current I _{DC} ⁽¹⁾	≤ 55 A			
Cold resistance R _{cold}	\leq 0.1 m Ω			
Residual resistance R _s after breaking	> 1 MΩ			

Note

number 30).

⁽¹⁾ Current rating depends on external thermal management.

The HCTF series is especially designed for high current

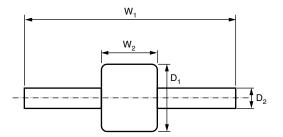
applications with an operation temperature up to 160 °C.

In case of excess heat in the range of the functioning

temperature of (235 ± 15) °C the thermo fuse opens automatically and disconnects the circuit. Typical

applications are automotive power electronics that are connected to steady battery power (B+ or terminal

DIMENSIONS



DIMENSIONS - Mass and relevant physical dimensions					
ТҮРЕ	W ₁ (mm)	W ₂ (mm)	D ₁ (mm)	D ₂ (mm)	MASS (g)
HCTF	19.8 ± 0.5	6.5 ± 0.5	8.0 ± 0.5	1.8 ± 0.2	1.3 ± 0.3

Revision: 10-Apr-13

ARE SUBJECT TO SPECIFIC DISCLAIMERS, SET FORTH AT www.vishay.com/doc?91000

Document Number: 28798



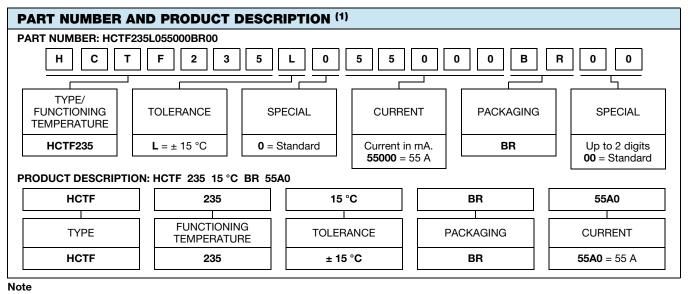
COMPLIANT

1

HCTF Series

www.vishay.com

Vishay Beyschlag



⁽¹⁾ Products can be ordered using either the PART NUMBER or the PRODUCT DESCRIPTION

PACKAGING						
ТҮРЕ	CODE	QUANTITY	CARRIER TAPE	WIDTH	PITCH	REEL DIAMETER
HCTF	BR	750	Blister tape acc. IEC 60286-3 type III	32 mm	12 mm	360 mm/14.2"

ASSEMBLY

The high current thermal fuse HCTF 235 is suitable for processing on e.g. automatic electric resistance welding or crimping assembly systems. Any deformation and overheating of the component body to levels above the holding temperature has to be avoided during the assembly.

The HCTF 235 CP complies with the JIG 101 list of legal restrictions on hazardous substances.

This includes full compliance with the following directives:

- 2000/53/EC End of Life Vehicle Directive (ELV) and Annex II (ELV II)
- 2011/65/EU Restriction of the use of Hazardous Substances Directive (RoHS)
- 2002/96/EC Waste Electrical and Electronic Equipment Directive (WEEE)

RELATED PRODUCTS

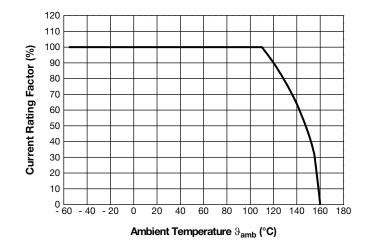
A version for automatic insert systems is available, too. See datasheet: HCTF 235 CP Series (<u>www.vishay.com/doc?28850</u>)

THIS DOCUMENT IS SUBJECT TO CHANGE WITHOUT NOTICE. THE PRODUCTS DESCRIBED HEREIN AND THIS DOCUMENT ARE SUBJECT TO SPECIFIC DISCLAIMERS, SET FORTH AT www.vishay.com/doc?91000



Vishay Beyschlag

FUNCTIONAL PERFORMANCE



Current Rating Factor vs. Ambient Temperature ϑ_{amb}

Note

• The current rating factor depends on the mounting and environmental conditions. The power dissipation on the thermal fuse generates a temperature rise against the local ambient, depending on the heat flow supported by additional conductive materials as electrical wires, lead frames or other electrical connections (thermal resistance). Please contact the factory (please refer to e-mail contact below) for support and further technical details.

Unless otherwise specified the following values apply:

Air pressure: 86 kPa to 106 kPa (860 mbar to 1060 mbar).

Temperature: 15 °C to 35 °C

Relative humidity: 25 % to 75 %

TESTS AND REQUIREMENTS

All tests are carried out in accordance with the following test procedures and specifications:

IEC 60115-1

ICE 60068-1

IEC 61340-3-1

MIL-STD-202

The tests are carried out under standard atmospheric conditions in accordance with IEC 60068-1, 5.3.

TEST PROCEDURES AND REQUIREMENTS					
EN 60115-1 CLAUSE	IEC 60068-2 TEST METHOD	TEST	PROCEDURE	REQUIREMENTS	
4.25.3	-	Endurance	Unpowered; 160 °C; 1000 h	$R \le 0.2 \text{ m}\Omega$	
-	-	Operational life acc. to MIL-STD-202 METHOD 108A	55 A; 1000 h; case temperature max. 160 °C	$R \le 0.2 \text{ m}\Omega$	
4.19	14 (Na)	Rapid change of temperature	10 min at - 55 °C and 10 min at 155 °C; transition time < 10 s; 1000 cycles	$R \le 0.2 \ \mathrm{m}\Omega$	
4.23.6	30 (Db)	Damp heat, cyclic	55 °C; 5 days > 90 % RH; 5 cycles	$R \le 0.2 \text{ m}\Omega$	
-	27 (Ea)	Mechanical shock	Half sine pulse shape; 6 ms; peak acceleration 100 g; 3 shocks in both directions of each axis	<i>R</i> ≤ 0.2 mΩ	

3 For technical questions, contact: <u>fuse@vishay.com</u> Document Number: 28798



Vishay Beyschlag

TEST PROCEDURES AND REQUIREMENTS				
EN 60115-1 CLAUSE	IEC 60068-2 TEST METHOD	TEST	PROCEDURE	REQUIREMENTS
4.22	6 (Fc)	Vibration	$ f_1: 10 \text{ Hz}; f_2: 2000 \text{ Hz} \\ amplitude \pm 1.5 \text{ mm or} \\ acceleration 50 \text{ m/s}^2 (5 \text{ g}), \\ whatever is less severe. \\ 20 \text{ min/cycle } (f_1-f_2-f_1); \\ 10 \text{ cycles each for 3 axes} $	<i>R</i> ≤ 0.2 mΩ
4.40	-	ESD; Human body model acc. to IEC 61340-3-1	U = 4 kV; C = 100 pF; <i>R</i> = 1.5 kΩ; 3 pos. + 3 neg.	$R \le 0.2 \text{ m}\Omega$
-	-	Time until opening	Unpowered; pre-heated at 200 °C oil bath at 275 °C ± 5 K	≤ 2.0 min
4.16	21 (Ua1)	Robustness of terminations	Tensile force (40 ±4) N; $R \le 0.2 \text{ m}\Omega$ 10 s	
4.35	-	Flammability	Needle flame test; 10 s	No burning after 30 s

THIS DOCUMENT IS SUBJECT TO CHANGE WITHOUT NOTICE. THE PRODUCTS DESCRIBED HEREIN AND THIS DOCUMENT ARE SUBJECT TO SPECIFIC DISCLAIMERS, SET FORTH AT www.vishay.com/doc?91000

4



Vishay

Disclaimer

ALL PRODUCT, PRODUCT SPECIFICATIONS AND DATA ARE SUBJECT TO CHANGE WITHOUT NOTICE TO IMPROVE RELIABILITY, FUNCTION OR DESIGN OR OTHERWISE.

Vishay Intertechnology, Inc., its affiliates, agents, and employees, and all persons acting on its or their behalf (collectively, "Vishay"), disclaim any and all liability for any errors, inaccuracies or incompleteness contained in any datasheet or in any other disclosure relating to any product.

Vishay makes no warranty, representation or guarantee regarding the suitability of the products for any particular purpose or the continuing production of any product. To the maximum extent permitted by applicable law, Vishay disclaims (i) any and all liability arising out of the application or use of any product, (ii) any and all liability, including without limitation special, consequential or incidental damages, and (iii) any and all implied warranties, including warranties of fitness for particular purpose, non-infringement and merchantability.

Statements regarding the suitability of products for certain types of applications are based on Vishay's knowledge of typical requirements that are often placed on Vishay products in generic applications. Such statements are not binding statements about the suitability of products for a particular application. It is the customer's responsibility to validate that a particular product with the properties described in the product specification is suitable for use in a particular application. Parameters provided in datasheets and / or specifications may vary in different applications and performance may vary over time. All operating parameters, including typical parameters, must be validated for each customer application by the customer's technical experts. Product specifications do not expand or otherwise modify Vishay's terms and conditions of purchase, including but not limited to the warranty expressed therein.

Hyperlinks included in this datasheet may direct users to third-party websites. These links are provided as a convenience and for informational purposes only. Inclusion of these hyperlinks does not constitute an endorsement or an approval by Vishay of any of the products, services or opinions of the corporation, organization or individual associated with the third-party website. Vishay disclaims any and all liability and bears no responsibility for the accuracy, legality or content of the third-party website or for that of subsequent links.

Except as expressly indicated in writing, Vishay products are not designed for use in medical, life-saving, or life-sustaining applications or for any other application in which the failure of the Vishay product could result in personal injury or death. Customers using or selling Vishay products not expressly indicated for use in such applications do so at their own risk. Please contact authorized Vishay personnel to obtain written terms and conditions regarding products designed for such applications.

No license, express or implied, by estoppel or otherwise, to any intellectual property rights is granted by this document or by any conduct of Vishay. Product names and markings noted herein may be trademarks of their respective owners.