

BAS70T /-04T /-05T /-06T

SURFACE MOUNT SCHOTTKY BARRIER DIODE

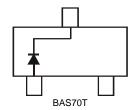
Features

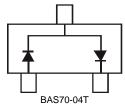
- Low Turn-on Voltage
- Fast Switching
- PN Junction Guard Ring for Transient and ESD Protection
- Ultra-Small Surface Mount Package
- Lead Free/RoHS Compliant (Note 3)
- "Green" Device (Note 4 and 5)

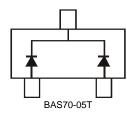
Mechanical Data

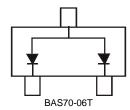
- Case: SOT-523
- Case Material: Molded Plastic. UL Flammability Classification Rating 94V-0
- Moisture Sensitivity: Level 1 per J-STD-020D
- Terminals: Finish Solderable per MIL-STD-202, Method 208
- Lead Free Plating (Matte Tin Finish annealed over Alloy 42 leadframe).
- Polarity: See Diagrams Below
- Marking Information: See Page 2
- Ordering Information, See Page 2
- Weight: 0.002 grams (approximate)











Maximum Ratings @T_A = 25°C unless otherwise specified

Characteristic		Symbol	Value	Unit	
Peak Repetitive Reverse Voltage Working Peak Reverse Voltage DC Blocking Voltage		V _{RRM} V _{RWM} V _R	70	V	
RMS Reverse Voltage		V _{R(RMS)}	49	V	
Forward Continuous Current	(Note 1)	I _{FM}	70	mA	
Non-Repetitive Peak Forward Surge Current	@ $t_p < 1.0s$	I _{FSM}	100	mA	

Thermal Characteristics

Characteristic		Symbol	Value	Unit
Power Dissipation	(Note 1)	P _D	150	mW
Thermal Resistance Junction to Ambient Air	(Note 1)	$R_{ heta JA}$	833	°C/W
Operating Temperature Range		TJ	-55 to +125	°C
Storage Temperature Range		T _{STG}	-65 to +150	°C

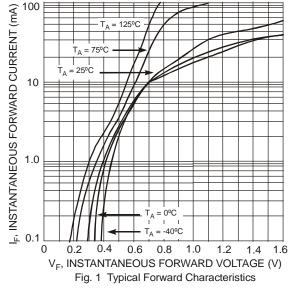
Electrical Characteristics @T_A = 25°C unless otherwise specified

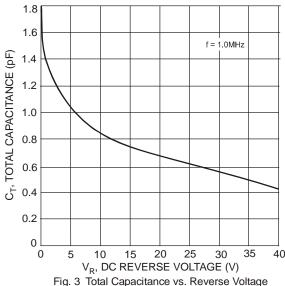
Characteristic	Symbol	Min	Max	Unit	Test Condition	
Reverse Breakdown Voltage	(Note 2)	$V_{(BR)R}$	70	_	1	$I_R = 10\mu A$
Forward Voltage		VF		410 1000		$t_p < 300 \mu s$, $I_F = 1.0 mA$ $t_p < 300 \mu s$, $I_F = 15 mA$
Leakage Current	(Note 2)	I _R	_	100	nA	$t_p < 300 \mu s, V_R = 50 V$
Total Capacitance		C _T	_	2.0	pF	$V_R = 0V$, $f = 1.0MHz$
Reverse Recovery Time		t _{rr}		5.0		$I_F = I_R = 10 \text{mA} \text{ to } I_R = 1.0 \text{mA},$ $I_{rr} = 0.1 \times I_R, R_L = 100 \Omega$

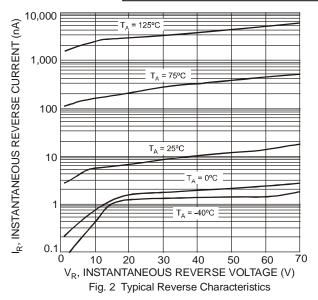
Notes:

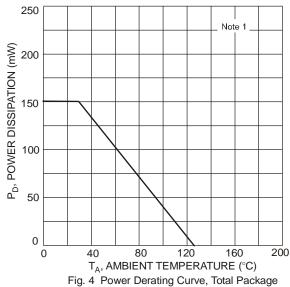
- Device mounted on FR-4 PC board with recommended pad layout, which can be found on our website at http://www.diodes.com/datasheets/ap02001.pdf.
- 2. Short duration pulse test used to minimize self-heating effect.
- No purposefully added lead.
- 4. Diodes Inc.'s "Green" policy can be found on our website at http://www.diodes.com/products/lead_free/index.php.
- Product manufactured with Date Code UO (week 40, 2007) and newer are built with Green Molding Compound. Product manufactured prior to Date Code UO are built with Non-Green Molding Compound and may contain Halogens or Sb2O3 Fire Retardants.









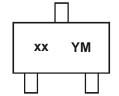


Ordering Information (Note 6)

Part Number	Case	Packaging
BAS70T-7-F	SOT-523	3000/Tape & Reel
BAS70-04T-7-F	SOT-523	3000/Tape & Reel
BAS70-05T-7-F	SOT-523	3000/Tape & Reel
BAS70-06T-7-F	SOT-523	3000/Tape & Reel

6. For packaging details, go to our website at http://www.diodes.com/datasheets/ap02007.pdf. Notes:

Marking Information



xx = Product Type Marking Code

7C = BAS70T

7D = BAS70-04T

7E = BAS70-05T

7F = BAS70-06TYM = Date Code Marking

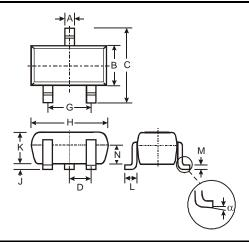
Y = Year (ex: N = 2002)

M = Month (ex: 9 = September)

Date Code Ke	y				Ш	ш	ı	M = Month	(ex: 9 = S	Septembe	er)			
Year	2002	2003	2004	2005	2006	2007	2008	2009	2010	2011	2012	2013	2014	2015
Code	N	Р	R	S	Т	U	V	W	Χ	Υ	Z	Α	В	С
Month	Jan	Feb	Ма	r	Apr	May	Jun	Jul	Aug	Se	р (Oct	Nov	Dec
Code	1	2	3		4	5	6	7	8	a		0	N	

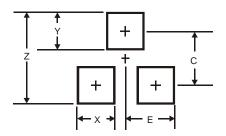


Package Outline Dimensions



SOT-523						
Dim	Min	Max	Тур			
Α	0.15	0.30	0.22			
В	0.75	0.85	0.80			
С	1.45	1.75	1.60			
D	0.50					
G	0.90	1.10	1.00			
Н	1.50	1.70	1.60			
J	0.00	0.10	0.05			
K	0.60	0.80	0.75			
L	0.10	0.30	0.22			
M	0.10	0.20	0.12			
N	0.45	0.65	0.50			
α	0°	8°				
All	All Dimensions in mm					

Suggested Pad Layout



Dimensions	Value (in mm)
Z	1.8
Х	0.4
Υ	0.51
С	1.3
E	0.7

IMPORTANT NOTICE

Diodes Incorporated and its subsidiaries reserve the right to make modifications, enhancements, improvements, corrections or other changes without further notice to any product herein. Diodes Incorporated does not assume any liability arising out of the application or use of any product described herein; neither does it convey any license under its patent rights, nor the rights of others. The user of products in such applications shall assume all risks of such use and will agree to hold Diodes Incorporated and all the companies whose products are represented on our website, harmless against all damages.

LIFE SUPPORT

Diodes Incorporated products are not authorized for use as critical components in life support devices or systems without the expressed written approval of the President of Diodes Incorporated.