




Ultra Low Jitter LVPECL Crystal Oscillator 7.0 x 5.0mm

2.5/3.3V LVPECL XO

UX72/UX702



7.0 x 5.0mm Ceramic SMD

Product Features

- Ultra low phase jitter for 40G/100G systems
 - 0.1ps RMS max. (12kHz to 20MHz), Category 1
 - 0.2ps RMS max. (12kHz to 20MHz), Category 1
 - 0.3ps RMS max. (12kHz to 20MHz), Category 2
- Industrial Temperature Range
- Pb-free & RoHS compliant

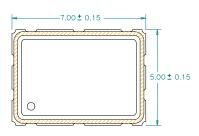
Product Description

The UX72/UX702 XO series is a high performance LVPECL crystal oscillator family with ultra low jitter performance. It supports various options including wider frequency range, 2.5/3.3 voltage, various stabilities, and different package sizes. It is designed to meet the clock source specifications for communication systems, and other high performance equipment.

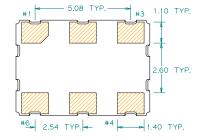
Applications

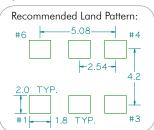
- Networking Systems
- Servers and Storage Systems
- Profession Video Equipments
- Test and Measurement
- FPGA/ASIC Clock Generation

Package: (Scale: none; dimensions are in mm)









*Extended high frequency power decoupling is recommended (see test circuit for minimum recommendation). To ensure optimal performance, do not route RF traces beneath the package.

Pin Functions:


Pin	Function
1	OE Function
2	N/C
3	Ground
4	Q
5	Q
6	V _{CC}

Part Ordering Information Category 1:

UX72 XXX YYY © L YYYY = Specification Code ® XXX = Frequency Code - Product Family

*Not for all frequencies in the frequency range. Please contact sales for details.

Part Ordering Information Category 2:



© Diodes Incorporated • US: +1-408-232-9100 TW: +886-3-4518888

• www.diodes.com





Ultra Low Jitter LVPECL Crystal Oscillator 7.0 x 5.0mm

Electrical Performance

Parameter	Min.	Тур.	Max.	Units	Notes	
Output Frequency	50		320	MHz		
Supply Voltage	3.135	3.3	3.465	3.7	G 1	
	2.375	2.5	2.625	V	See ordering options	
Supply Current, Output Enabled			70	mA		
Supply Current, Output Disabled			10	mA		
Frequency Stability			±50	ppm	See ordering options	
Operating Temperature Range	-40		+85	°C	See ordering options	
Output Logic 0, V _{OL}			V _{CC} -1.620	V		
Output Logic 1, V _{OH}	V _{DD} -1.025			V		
Output Load	50Ω to V_{CC} -2V output termination					
Duty Cycle	45		55	%	Measured 50% V _{CC}	
Rise and Fall Time			850	ps	Measured 20/80% of waveform	
Jitter, Phase RMS (1-σ), Category 1			0.1	ps	12kHz to 20 MHz frequency band, See	
			0.2	ps	ordering information category 1	
Jitter, Phase RMS (1-σ), Category 2			0.3	ps	12kHz to 20 MHz frequency band, See ordering information category 2	
Jitter, Accumulated RMS (1-σ)		7		ps	20,000 Consecutive Periods	
Jitter, pk-pk		25	40	ps	100,000 random periods	

Notes:

Output Enable / Disable Function

Parameter	Min.	Тур.	Max.	Units	Notes
Input Voltage (pin 1), Output Enable	0.7 V _{CC}			V	or open
Input Voltage (pin 1), Output Disable (low power standby)			0.3 V _{CC}	V	Output is Hi-Z
Internal Pullup Resistance		50		kΩ	
Output Disable Delay			200	ns	
Output Enable Delay			2	ms	
Start up Time			3	ms	

Absolute Maximum Ratings

Parameter	Min.	Тур.	Max.	Units	Notes
Storage Temperature	-55		+125	°C	

For the latest product information visit: https://www.diodes.com/products/connectivity-and-timing/crystal-and-crystal-oscillator/

For test circuit go to: https://www.diodes.com/assets/sre/tc_pecl.pdf

For soldering reflow profile and reliability test ratings go to: $\underline{\text{https://www.diodes.com/assets/sre/reflow.pdf}}$

For tape and reel information go to: https://www.diodes.com/assets/sre/tr 7050 xo.pdf

^{1.} Stability includes all combinations of operating temperature, load changes, rated input (supply) voltage changes, initial calibration tolerance (25°C), aging (1 year at 25°C average effective ambient temperature), shock and vibration.

^{2.} For specifications othere than those listed, please contact sales.