

TS4431

1.224V Open Collector Shunt Voltage Reference

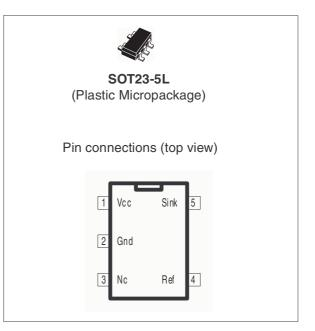
- Internal 1.224V ±0.5% precision
- Low output saturation voltage 75 mV max between SINK and GND
- Low current consumption: 250µA
- Industrial temperature range: -40 to +85°C
- 100ppm/°C temperature coefficient

Description

The TS4431 is a four-terminal device dedicated to low voltage Switch Mode Power Supplies (SMPS).

It integrates a 1.224V voltage reference, an amplifier, and an open collector output transistor in a single package. The TS4431's operating mode is similar to the well-known standard voltage reference, the TL431. It maintains the desired feedback voltage at the REF pin in a closed loop configuration by sinking a current proportional to the error voltage at the REF pin.

TS4431 features an open collector transistor with an ultra-low saturation voltage, allowing it to be used in series with the optocoupler in an SMPS architecture to regulate low voltage SMPS.



Applications

- Low voltage switch mode power supplies
- Isolated DC/DC converter
- Computers
- Low voltage discrete regulator

Order Codes

Part Number	Accuracy	Temperature Range	Package	Packing	Marking
TS4431AILT	0.5%	-40. +85°C	SOT23-5	Tape & Reel	L288
TS4431ILT	1%	-40, 403 0			L275

1 Absolute Maximum Ratings

	Rey parameters and their absolute maximum ratings			
Symbol	Parameter	Value	Unit	
I _{SINK}	Output sink current	30	mA	
V _{CC}	Supply voltage	12	V	
V _{SINK}	Output voltage	12	V	
P _D	Power Dissipation ⁽¹⁾ SOT23-5	500	mW	
T _{STD}	Storage Temperature	-65 to +150	°C	
ESD	Human Body Model (HBM)	2	kV	
	Machine Model (MM)	200	V	
T _{LEAD}	Lead Temperature (soldering, 10 seconds)	250	°C	

 Table 1.
 Key parameters and their absolute maximum ratings

 P_D has been calculated with T_{AMB} = 25°C, T_{Junction}=150°C and Rth_{JA} = 250°C/W for the SOT23-5 package Rth_{JC} = 81°C/W for the SOT23-5 package

Table 2. Operating conditions

Symbol	Parameter	Value	Unit
T _{OPER}	Operating temperature range	-40 to +85	°C
V _{CC}	Supply voltage	1.5 to 10	V
I _{SINK}	Output sink current	20	mA

2

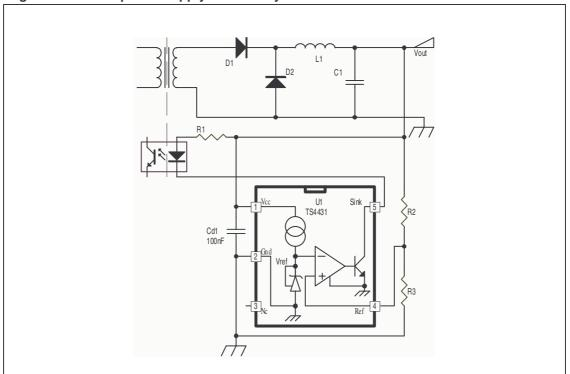


Figure 1. SMPS power supply: secondary side



57

3 Electrical Characteristics

otherwise specified							
Symbol	Parameter	Test Condition	Min.	Тур.	Max.	Unit	
V _{REF}			1.218	1.224	1.230	V	
	Reference voltage TS4431A 0.5%	-40°C < T < +85°C	1.209		1.239		
V _{REF}	Reference voltage TS4431 1%		1.212	1.224	1.236	V	
V REF	neletence voltage 134431 1 /8	-40°C < T < +85°C	1.203		1.245		
Т _С	Temperature coefficient				100	ppm/°C	
ΔV_{REF}	Change in V _{REF} due to change in	V _{CC} =1.5 to 10V		1	2		
ΔV_{CC}	V _{CC}	-40°C < T < +85°C		2	3	mV	
Δv_{REF}	Change in V _{REF} due to change in	I _{SINK} =0.5 to 20mA		7	10		
$\overline{\Delta I_{SINK}}$	I _{SINK}	-40°C < T < +85°C			15	mV	
las	Cupply ourrent	I _{SINK} =2mA		250	300	μΑ	
I _{CC}	Supply current	-40°C < T < +85°C			350		
1	OFF-State supply current	Ref < 0.6V		15	20		
I _{OFF}	OFF-State supply current	-40°C < T < +85°C			30	μA	
1	Reference input current	0.1< I _{SINK} < 10mA		0.4	1		
I _{REF}	Reference input current	-40°C < T < +85°C			2	μA	
	Output transistor saturation	I _{SINK} =5mA		30	50	mV	
N.		-40°C < T < +85°C			60		
V _{SAT}	voltage	I _{SINK} =20mA		90	100		
		-40°C < T < +85°C			120		
I _{ОН}		V _{SINK} =V _{CC}			0.05		
	Output leakage current	-40°C < T < +85°C			0.1	μA	

Table 3. Electrical characteristics for $T_{amb} = 25^{\circ}C$, $V_{CC} = 1.8V$, $I_{SINK} = 2mA$ unless otherwise specified

Note: Limits are 100% production tested at 25°C. Limits over temperature are guaranteed through correlation and by design.

4/8

Figure 2. Vref vs. temp. lsink=2mA

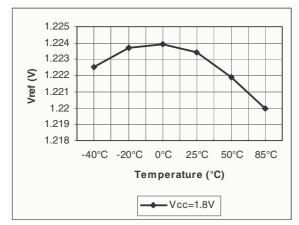


Figure 4. dVref/dVcc vs. temp. lsink=2mA

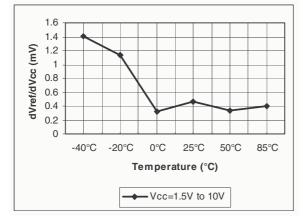


Figure 6. Icc vs. temp. lsink=2mA

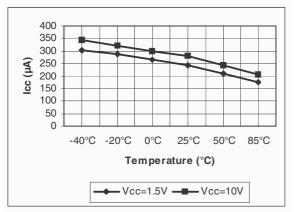


Figure 3. Vref vs. temp. lsink=2mA

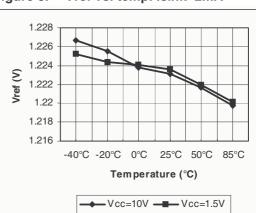


Figure 5. Icc vs. temp. lsink=2mA

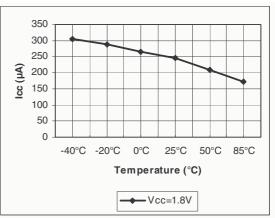


Figure 7. Vref vs. temp. Vcc=1.8V

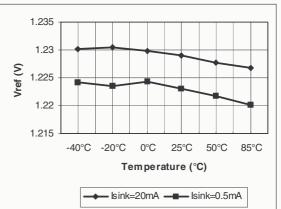


Figure 8. dVref/dIsink vs. temp. Vcc=1.8V

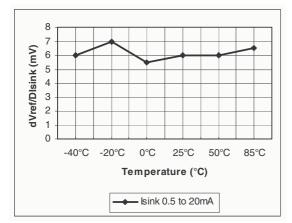


Figure 10. Vsat vs. temp. Vcc=1.8V

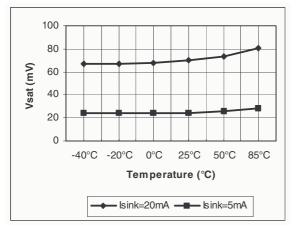
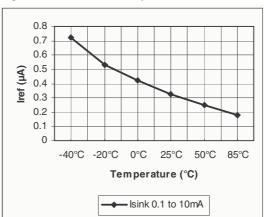


Figure 9. Iref vs. temp. Vcc=1.8V

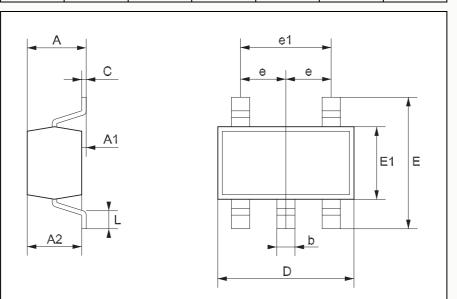


4 Package Mechanical Data

In order to meet environmental requirements, ST offers these devices in ECOPACK[®] packages. These packages have a Lead-free second level interconnect. The category of second level interconnect is marked on the package and on the inner box label, in compliance with JEDEC Standard JESD97. The maximum ratings related to soldering conditions are also marked on the inner box label. ECOPACK is an ST trademark. ECOPACK specifications are available at: www.st.com.

	SOT23-5L MECHANICAL DATA					
DIM.	mm.			mils		
	MIN.	ТҮР	MAX.	MIN.	ТҮР.	MAX.
А	0.90		1.45	35.4		57.1
A1	0.00		0.15	0.0		5.9
A2	0.90		1.30	35.4		51.2
b	0.35		0.50	13.7		19.7
С	0.09		0.20	3.5		7.8
D	2.80		3.00	110.2		118.1
E	2.60		3.00	102.3		118.1
E1	1.50		1.75	59.0		68.8
е		0.95			37.4	
e1		1.9			74.8	
L	0.35		0.55	13.7		21.6

SOT23-5L Package



57

5 Revision History

Date	Revision	Changes	
March 2005	1	First release corresponding to Preliminary Data version of datasheet.	
Nov. 2005	. 2005 2 First release of fully mature product data sheet.		

Information furnished is believed to be accurate and reliable. However, STMicroelectronics assumes no responsibility for the consequences of use of such information nor for any infringement of patents or other rights of third parties which may result from its use. No license is granted by implication or otherwise under any patent or patent rights of STMicroelectronics. Specifications mentioned in this publication are subject to change without notice. This publication supersedes and replaces all information previously supplied. STMicroelectronics products are not authorized for use as critical components in life support devices or systems without express written approval of STMicroelectronics.

The ST logo is a registered trademark of STMicroelectronics. All other names are the property of their respective owners

© 2005 STMicroelectronics - All rights reserved

STMicroelectronics group of companies

Australia - Belgium - Brazil - Canada - China - Czech Republic - Finland - France - Germany - Hong Kong - India - Israel - Italy - Japan -Malaysia - Malta - Morocco - Singapore - Spain - Sweden - Switzerland - United Kingdom - United States of America

www.st.com

8/8

