# RD0306T

# Planar Ultrafast Rectifier Fast trr type, 3A, 600V, 50ns, TP/TP-FA

### Features

- High breakdown voltage (VRRM=600V)
- Low noise at the time of reverse recovery
- Halogen free compliance

- Fast reverse recovery time
- Low forward voltage (V<sub>F</sub> max=1.5V)

# **Specifications**

#### Absolute Maximum Ratings at Ta=25°C

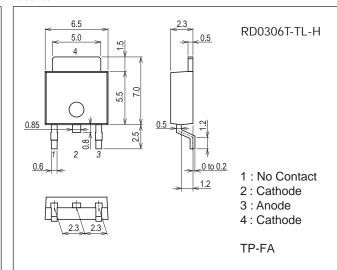
Parameter	Symbol	Conditions	Ratings	Unit
Repetitive Peak Reverse Voltage	VRRM		600	V
Average Output Current	IO		3	А
Surge Forward Current	IFSM	Sine wave 10ms, 1 cycle	40	А
Junction Temperature	Tj		150	°C
Storage Temperature	Tstg		-55 to +150	°C

Stresses exceeding Maximum Ratings may damage the device. Maximum Ratings are stress ratings only. Functional operation above the Recommended Operating Conditions is not implied. Extended exposure to stresses above the Recommended Operating Conditions may affect device reliability.

# Package Dimensions unit : mm (typ) 7518-002

#### 6.5 RD0306T-H 0.5 5.0 4 7.0 5.5 0.85 0.7 .1.2 1.6 0.8 0.6 ٥ 5 1 : No Contact 2 : Cathode 3 : Anode 4 : Cathode ΤP

Package Dimensions unit : mm (typ) 7003-001



#### Product & Package Information

- Package : TP
- JEITA, JEDEC : SC-64, TO-251, SOT-553, DPAK
- Minimum Packing Quantity : 500 pcs./bag
- Package : TP-FA

• JEITA, JEDEC : SC-63, TO-252, SOT-428, DPAK

• Minimum Packing Quantity : 700 pcs./reel



Packing Type (TP-FA) : TL

## Electrical Connection





Semiconductor Components Industries, LLC, 2013 September, 2013



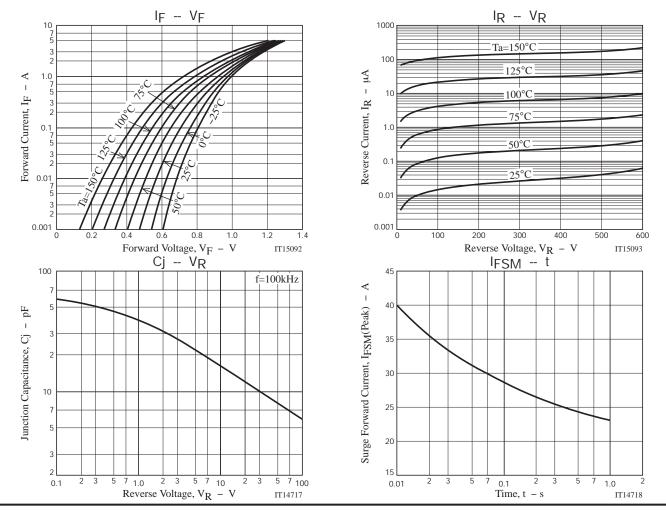
http://onsemi.com

#### Electrical Characteristics at Ta=25°C

Parameter	Symbol	Conditions	Ratings			Unit	
raianetei	Symbol		min	typ	max	Unit	
Reverse Voltage	VR	IR=1mA	600			V	
Forward Voltage	VF	IF=3A		1.2	1.5	V	
Reverse Current	IR	V <sub>R</sub> =600V			10	μΑ	
	t <sub>rr</sub> 1	IF=3A, di / dt=100A/µs		40	50	ns	
Reverse Recovery Time	t <sub>rr</sub> 2	IF=0.5A, IR=1A		16		ns	
Thermal Resistance	Rth(j-c)	Junction -Case		6		°C / W	

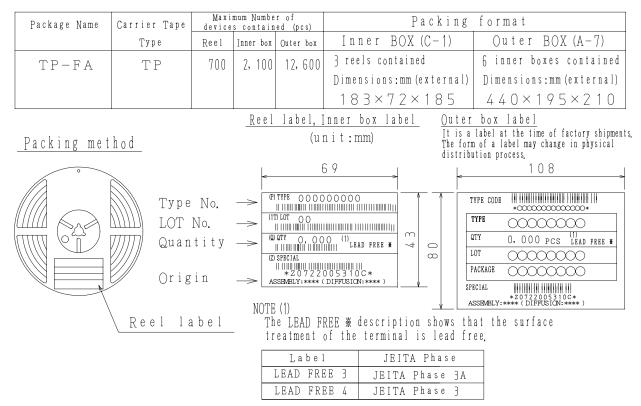
#### **Ordering Information**

Device	Package	Shipping	memo	
RD0306T-H	TP	500pcs./bag	Dh Free and halegen Free	
RD0306T-TL-H	TP-FA	700pcs./reel	Pb Free and halogen Free	



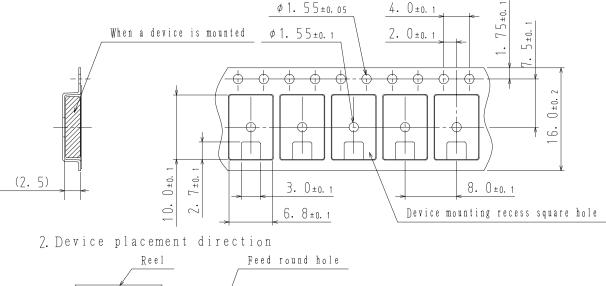
#### Taping Specification RD0306T-TL-H

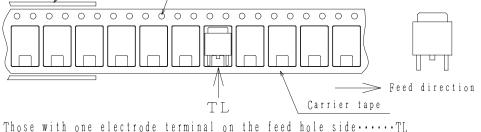
Packing Format



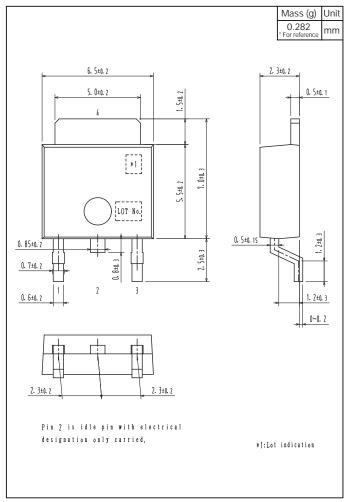
### Taping configuration

1. Carrier tape size (unit:mm)

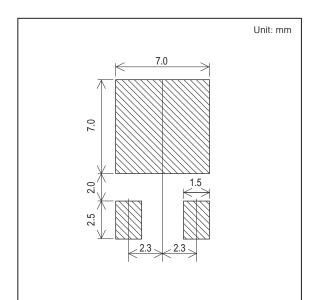




#### Outline Drawing RD0306T-TL-H



#### Land Pattern Example



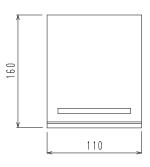
#### Bag Packing Specification RD0306T-H

<u>1. Packing Format</u>

Package Name		Maximum Numbe	r of devices cont	ained (pcs)	
I dougso Hamo	Bag	Inner box	Outer box		
TP	B-1		A-1	A-2	
	500	10,000	50,000	30,000	
		Packing format (Dimensions:mm (external))			
		Inner box	Outer box		
		B-1	A-1	A-2	
		4 4 5 × 2 2 5 × 5 5	470×250×300	470×250×190	

<u>2. Bag dimensions</u>





# <u>4. Outer box label</u>

(unit:mm)

It is a label at the time of factory shipments, The form of a label may change in physical distribution process.

3. Bag	label, [nner	b o x	label
	(unit:mm)		

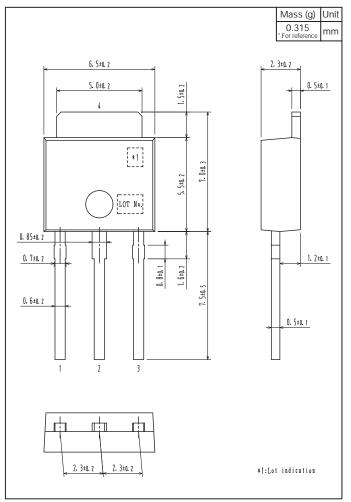
	L 69	
Туре No. —>	(P) TYPE 0000000000	Î
LOT No>		
Quantity —>	(Q) QTY O, OOO (1) 	4 3
Origin ->	(2) SPECIAL 	V

NOTE (1) The LEAD FREE \* description shows that the surface treatment of the terminal is lead free.

Label			JEITA Phase
LEAD	FREE	3	JEITA Phase 3A
LEAD	FREE	4	JEITA Phase 3

	TYPE CODE ************************************
	TYPE COCCOCC
0	QTY 0,000 PCS LEAD FREE #
8	LOT 00000000 TOJ
	PACKAGE COCOCOCO
	SPECIAL
	*20722005310C* ASSEMBLY:**** (DIFFUSION:****)
	108

### Outline Drawing RD0306T-H



ON Semiconductor and the ON logo are registered trademarks of Semiconductor Components Industries, LLC (SCILLC). SCILLC owns the rights to a number of patents, trademarks, copyrights, trade secrets, and other intellectual property. A listing of SCILLC's product/patent coverage may be accessed at www.onsemi.com/site/pdf/Patent-Marking.pdf. SCILLC reserves the right to make changes without further notice to any products herein. SCILLC makes no warranty, representation or guarantee regarding the suitability of its products for any particular purpose, nor does SCILLC assume any liability arising out of the application or use of any product or circuit, and specifically disclaims any and all liability, including without limitation special, consequential or incidental damages. "Typical" parameters which may be provided in SCILLC data sheets and/or specifications can and do vary in different applications and actual performance may vary over time. All operating parameters, including "Typical" must be validated for each customer application by customer's technical experts. SCILLC does not convey any license under its patent rights nor the rights of others. SCILLC products are not designed, intended, or authorized for use as components in systems intended for surgical implant into the body, or other applications intended to support or sustain life, or for any other application in which the failure of the SCILLC product could create a situation where personal injury or death may occur. Should Buyer purchase or use SCILLC products for any such unintended or unauthorized application, Buyer shall indemnify and hold SCILLC and its officers, employees, subsidiaries, affiliates, and distributors death associated with such unintended or unauthorized use, even if such claim alleges that SCILLC was negligent regarding the design or manufacture of the part. SCILLC is an Equal Opportunity/Affirmative Action Employer. This literature is subject to all applicable copyright laws and is not for resale in any manner.