Ordering number : EN2623F

# **LA6500**

#### **Monolithic Linear IC**

# **Power Operational Amplifier**



http://onsemi.com

#### Overview

The LA6500 is a power operational amplifier.

#### **Features**

- High output current ( $I_O \max = 1.0A$ )
- High gain
- With current limiter
- Capable of being operated from single supply

### **Specifications**

**Maximum Ratings** at  $Ta = 25^{\circ}C$ 

| Parameter                   | Symbol                           | Conditions                    | Ratings     | Unit |
|-----------------------------|----------------------------------|-------------------------------|-------------|------|
| Maximum supply voltage      | V <sub>CC</sub> /V <sub>EE</sub> |                               | ±18         | V    |
| Differential input voltage  | V <sub>ID</sub>                  |                               | 30          | V    |
| Common-mode input voltage   | VIN                              |                               | ±15         | V    |
| Output current              | I <sub>O</sub> max               |                               | 1.0         | Α    |
| Allowable power dissipation | Pd max1                          | With infinity large heat sink | 20          | W    |
|                             | Pd max2                          | Independent IC                | 1.75        | W    |
| Operating temperature       | Topr                             |                               | -20 to +75  | °C   |
| Storage temperature         | Tstg                             |                               | -55 to +150 | °C   |

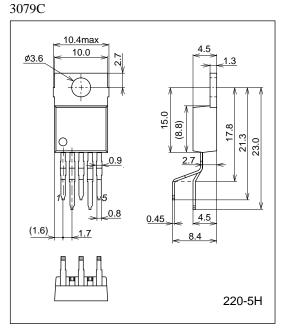
Stresses exceeding Maximum Ratings may damage the device. Maximum Ratings are stress ratings only. Functional operation above the Recommended Operating Conditions is not implied. Extended exposure to stresses above the Recommended Operating Conditions may affect device reliability.

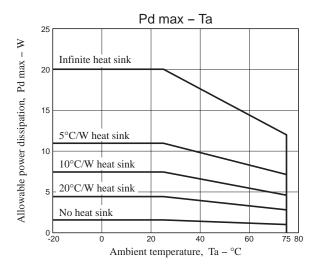
# Electrical Characteristics at Ta = 25°C, $V_{CC}$ / $V_{EE} = \pm 15V$

| Parameter                       | Symbol          | Conditions  | Ratings |      |      | 1.1-24 |
|---------------------------------|-----------------|---|---------|------|------|--------|
|                                 |                 |   | min     | typ  | max  | Unit   |
| Quiescent current dissipation   | Icco            |   |         | 6.0  | 12.0 | mA     |
| Input offset voltage            | V <sub>IO</sub> |   |         | 2    | 6    | mV     |
| Input offset current            | ΙΙΟ             |   |         | 10   | 200  | nA     |
| Input bias current              | IB              |   |         | 100  | 700  | nA     |
| Common-mode input voltage range | VICM            |   | -15     |      | +13  | V      |
| Common-mode rejection           | CMR             |   | 70      | 80   |      | dB     |
| Maximum output voltage          | VO              | $R_L = 33\Omega$  | ±12     | ±13  |      | V      |
| Voltage gain                    | VGO             |   |         | 100  |      | dB     |
| Slew rate                       | SR              | $G_V = 0$ , $R_L = 33\Omega$ , $R = 2.2\Omega$ , $L = 0.1\mu F$ |         | 0.15 |      | V/μs   |
| Equivalent input noise voltage  | V <sub>NI</sub> | Rg = $1k\Omega$ , DIN AUDIO                                     |         | 2    |      | μV     |
| Supply voltage rejection        | SVR             |   |         | 30   | 150  | μV/V   |
| Limiting current                | I <sub>SC</sub> |   |         | 1.0  |      | Α      |

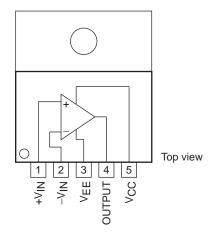
# **Package Dimensions**

unit: mm (typ)

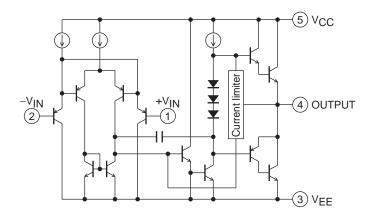




# **Pin Assignment**

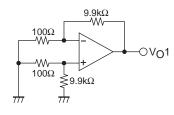


## **Equivalent Circuit**



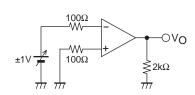
### **Test Circuit**

(1)  $V_{IO}$ , SVRR



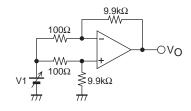
$$\begin{aligned} & \cdot \text{V}_{IO} \text{ is } & \text{V}_{CC}/\text{V}_{EE} = \pm 15\text{V} \\ & \cdot \text{SVRR is} \begin{cases} \text{V}_{CC} = 15, 5\text{V} \\ \text{V}_{EE} = -5, -15\text{V} \end{cases} \end{aligned}$$

 $(2) V_{O}$ 



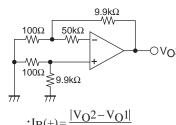
$$\begin{array}{c} \cdot V_{IO} \!=\! V_{O}1/100 \\ \text{SVR}(+) \\ \text{SVR}(-) \end{array} \! = \! \left| \frac{\Delta V_{O}1}{100 \! \times \! 10V} \right|$$

(3) CMMR, V<sub>ICM</sub>



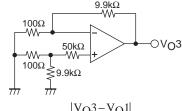
• CMRR  $V1 = \pm 7.5V$  $15 \times 100$  $\cdot$  CMR = 20log

(3)  $I_B(+)$ 



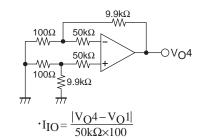
$$I_B(+) = \frac{|V_O 2 - V_O 1|}{50k\Omega \times 100}$$

(4)  $I_B(-)$ 

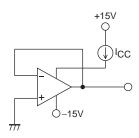


$$I_B(-) = \frac{|V_O 3 - V_O 1|}{50 k \Omega \times 100}$$

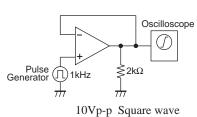
(5) I<sub>IO</sub>

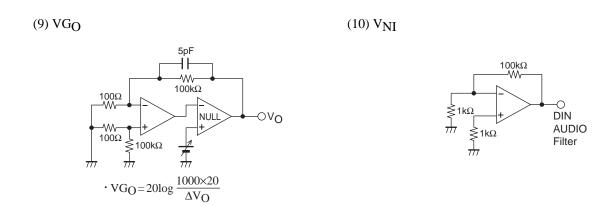


(7) I<sub>C</sub>C

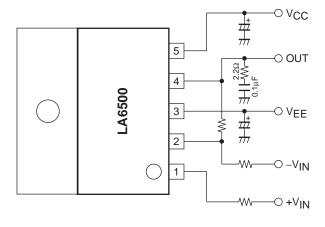


(8) SR





### **Application Circuit Example**



ON Semiconductor and the ON logo are registered trademarks of Semiconductor Components Industries, LLC (SCILLC). SCILLC owns the rights to a number of patents, trademarks, copyrights, trade secrets, and other intellectual property. A listing of SCILLC's product/patent coverage may be accessed at www.onsemi.com/site/pdf/Patent-Marking.pdf. SCILLC reserves the right to make changes without further notice to any products herein. SCILLC makes no warranty, representation or guarantee regarding the suitability of its products for any particular purpose, nor does SCILLC assume any liability arising out of the application or use of any product or circuit, and specifically disclaims any and all liability, including without limitation special, consequential or incidental damages. "Typical" parameters which may be provided in SCILLC data sheets and/or specifications can and do vary in different applications and actual performance may vary over time. All operating parameters, including "Typicals" must be validated for each customer application by customer's technical experts. SCILLC does not convey any license under its patent rights nor the rights of others. SCILLC products are not designed, intended, or authorized for use as components in systems intended for surgical implant into the body, or other applications intended to support or sustain life, or for any other application in which the failure of the SCILLC product could create a situation where personal injury or death may occur. Should Buyer purchase or use SCILLC products for any such unintended or unauthorized application, Buyer shall indemnify and hold SCILLC and its officers, employees, subsidiaries, affiliates, and distributors harmless against all claims, costs, damages, and expenses, and reasonable attorney fees arising out of, directly or indirectly, any claim of personal injury or death associated with such unintended or unauthorized use, even if such claim alleges that SCILLC was negligent regarding the design or manufacture of the part. SCILLC is an Equa