1500 Watt Mosorb™ Zener Transient Voltage Suppressors

Unidirectional

Mosorb devices are designed to protect voltage sensitive components from high voltage, high-energy transients. They have excellent clamping capability, high surge capability, low zener impedance and fast response time. These devices are ON Semiconductor's exclusive, cost-effective, highly reliable Surmetic™ axial leaded package and are ideally-suited for use in communication systems, numerical controls, process controls, medical equipment, business machines, power supplies and many other industrial/consumer applications, to protect CMOS, MOS and Bipolar integrated circuits.

Features

- Working Peak Reverse Voltage Range 5.8 V to 214 V
- Peak Power 1500 Watts @ 1 ms
- ESD Rating of Class 3 (>16 kV) per Human Body Model
- Maximum Clamp Voltage @ Peak Pulse Current
- Low Leakage < 5 µA Above 10 V
- UL 497B for Isolated Loop Circuit Protection
- Response Time is Typically < 1 ns
- Pb-Free Packages are Available

Mechanical Characteristics

CASE: Void-free, transfer-molded, thermosetting plastic **FINISH:** All external surfaces are corrosion resistant and leads are readily solderable

MAXIMUM LEAD TEMPERATURE FOR SOLDERING PURPOSES:

230°C, 1/16 in from the case for 10 seconds **POLARITY:** Cathode indicated by polarity band

MOUNTING POSITION: Any

ON

ON Semiconductor®

http://onsemi.com





MARKING DIAGRAM



A = Assembly Location 1.5KExxxA = ON Device Code 1N6xxxA = JEDEC Device Code

YY = Year WW = Work Week

(See Table on Page 3)
■ Pb-Free Package
(Note: Microdot may be in either location)

ORDERING INFORMATION

Device	Package	Shipping [†]		
1.5KExxxA	Axial Lead	500 Units/Box		
1.5KExxxAG	Axial Lead (Pb-Free)	500 Units/Box		
1.5KExxxARL4	Axial Lead	1500/Tape & Reel		
1.5KExxxARL4G	Axial Lead (Pb-Free)	1500/Tape & Reel		
1N6xxxA	Axial Lead	500 Units/Box		
1N6xxxAG	Axial Lead (Pb-Free)	500 Units/Box		
1N6xxxARL4	Axial Lead	1500/Tape & Reel		
1N6xxxARL4G	Axial Lead (Pb-Free)	1500/Tape & Reel		

[†]For information on tape and reel specifications, including part orientation and tape sizes, please refer to our Tape and Reel Packaging Specifications Brochure, BRD8011/D.

Preferred devices are recommended choices for future use and best overall value.

^{*}For additional information on our Pb-Free strategy and soldering details, please download the ON Semiconductor Soldering and Mounting Techniques Reference Manual, SOLDERRM/D.

MAXIMUM RATINGS

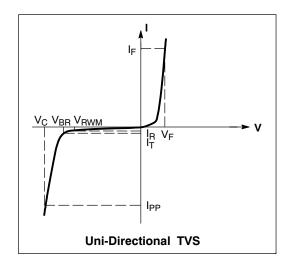
Rating	Symbol	Value	Unit
Peak Power Dissipation (Note 1) @ T _L ≤ 25°C	P _{PK}	1500	W
Steady State Power Dissipation @ T _L ≤ 75°C, Lead Length = 3/8 in Derated above T ₁ = 75°C	P _D	5.0	W mW/°C
Thermal Resistance, Junction-to-Lead	$R_{ heta JL}$	20	°C/W
Forward Surge Current (Note 2) @ T _A = 25°C	I _{FSM}	200	Α
Operating and Storage Temperature Range	T _J , T _{stg}	- 65 to +175	°C

Stresses exceeding Maximum Ratings may damage the device. Maximum Ratings are stress ratings only. Functional operation above the Recommended Operating Conditions is not implied. Extended exposure to stresses above the Recommended Operating Conditions may affect device reliability.

- Nonrepetitive current pulse per Figure 5 and derated above T_A = 25°C per Figure 2.
 1/2 sine wave (or equivalent square wave), PW = 8.3 ms, duty cycle = 4 pulses per minute maximum.

ELECTRICAL CHARACTERISTICS ($T_A = 25^{\circ}C$ unless otherwise noted, $V_F = 3.5$ V Max., I_F (Note 3) = 100 A)

Symbol	Parameter
I _{PP}	Maximum Reverse Peak Pulse Current
V _C	Clamping Voltage @ I _{PP}
V_{RWM}	Working Peak Reverse Voltage
I _R	Maximum Reverse Leakage Current @ V _{RWM}
V_{BR}	Breakdown Voltage @ I _T
Ι _Τ	Test Current
ΘV_{BR}	Maximum Temperature Coefficient of V _{BR}
lF	Forward Current
V _F	Forward Voltage @ I _F



ELECTRICAL CHARACTERISTICS (T_A = 25°C unless otherwise noted, V_F = 3.5 V Max. @ I_F (Note 3) = 100 A)

Device Device (Note 4) (Note 5) I _R @ V _{RWM} V _{BR} (Note 6) (Votts) @ I _T V _C I _P ØV _{BR} 1.5KE6.B.A, G 1.0Te6.P.A, G 5.8 1000 6.45 6.8 7.14 10 10.5 14.3 0.057 1.5KE7.S.A 1.0Te6.P.A, G 5.8 1000 7.13 7.5 7.88 10 11.3 132 0.061 1.5KE8.2A, G 1.0Te6.P.A, G 7.02 200 7.79 8.2 8.61 10 12.1 124 0.065 1.5KE9.1A, G 1.0Te7.A, G 7.78 50 8.65 9.1 9.55 1 13.4 112 0.068 1.5KE11A, G 1.0Te7.A, G 8.55 10 9.5 10 10.5 1 14.5 103 0.073 1.5KE11A, G 1.0Te7.A, G 9.4 5 10.5 11 11.6 1 15.6 96 0.075 1.5KE13A, G 1.0E27A, G 11.1 5 12.4 13 13.7 1 18.2 82 0.081 1.5KE13A, G 1.0E27A, G 11.1 5 12.4 13 13.7 1 18.2 82 0.081 1.5KE15A, G 1.0Te7.A, G 13.6 5 15.2 16 16.8 1 22.5 67 0.066 1.5KE18A, G 1.0Te7.A, G 15.3 5 17.1 18 18.9 1 25.2 59.5 0.086 1.5KE2A, G 1.0Te7.A, G 15.3 5 17.1 18 18.9 1 25.2 59.5 0.086 1.5KE2A, G 1.0Te7.A, G 15.3 5 17.1 18 18.9 1 25.2 59.5 0.086 1.5KE2A, G 1.0Te7.A, G 15.3 5 17.1 18 18.9 1 25.2 59.5 0.086 1.5KE2A, G 1.0Te7.A, G 15.3 5 17.1 18 18.9 1 25.2 59.5 0.086 1.5KE2A, G 1.0Te7.A, G 15.3 5 17.1 18 18.9 1 25.2 59.5 0.086 1.5KE2A, G 1.0Te7.A, G 15.3 5 17.1 18 18.9 1 25.2 59.5 0.086 1.5KE2A, G 1.0Te7.A, G 15.3 5 22.8 24 25.2 1 33.2 45 0.094 1.5KE2A, G 1.0Te7.A, G 25.6 5 28.5 30 31.5 1 41.4 36 0.097 1.5KE3A, G 1.0Te7.A, G 15.3 5 27.7 28.4 1 37.5 40 0.096 1.5KE3A, G 1.0Te7.A, G 15.3 5 27.7 27.7 28.4 1 37.5 40 0.096 1.5KE3A, G 1.0Te7.A, G 15.3 5 37.1 39 41 1 53.9 25.3 0.010 1.5KE3A, G 1.0Te7.A, G 15.5 5 25.7 27.7 28.4 1 37.5 40 0.096 1.5KE3A, G 1.0Te7.A, G 1.0Te7.A, G 1.0Te7.A, G			V _{RWM}			Breakdov	vn Voltage	V _C @ I _{PP} (Note 7)			
Device		· · · · · · · · · · · · · · · · · · ·		I _R @ V _{RWM}	V _{BR} (Note 6) (Volts)		@ I _T	V _C	I _{PP}	ΘV_{BR}	
1.5KE7.5A, G 1N626BA, G 7.02 200 7.13 7.5 7.88 10 11.3 132 0.061 1.5KE8.A, G 1N626BA, G 7.02 200 7.79 8.2 8.61 10 12.1 12.4 0.065 1.5KE9.A, G 1N626BA, G 7.02 200 7.79 8.2 8.61 10 12.1 12.4 0.065 1.5KE10A, G 1N627DA, G 7.78 50 8.65 9.1 9.55 1 13.4 112 0.066 1.5KE10A, G 1N627DA, G 7.78 50 8.65 9.1 9.55 1 13.4 112 0.068 1.5KE11A, G 1N627BA, G 9.4 5 10.5 11 11.6 1 15.6 96 0.075 1.5KE11A, G 1N627BA, G 10.2 5 11.4 12 12.6 1 16.7 90 0.078 1.5KE13A, G 1N627BA, G 11.1 5 12.4 13 13.7 1 18.2 82 0.081 1.5KE13A, G 1N627BA, G 11.1 5 12.4 13 13.7 1 18.2 82 0.081 1.5KE13A, G 1N627BA, G 11.8 5 15.8 1 12.4 13 13.7 1 18.2 82 0.081 1.5KE13A, G 1N627BA, G 11.3 5 15.8 1 12.2 77 0.084 1.5KE13A, G 1N627BA, G 15.3 5 15.2 16 16.8 1 22.5 67 0.086 1.5KE13A, G 1N627BA, G 15.3 5 17.1 18 18.8 18.9 1 22.5 59.5 0.088 1.5KE20A, G 1N627BA, G 17.1 5 19 20 21 1 27.7 54 0.09 1.5KE23A, G 1N627BA, G 17.1 5 19 20 21 1 27.7 54 0.09 1.5KE2A, G 1N627BA, G 17.1 5 19 20 21 1 27.7 54 0.09 1.5KE2A, G 1N628BA, G 23.1 5 25.7 27 28.4 1 33.2 45 0.094 1.5KE27A, G 1N628BA, G 23.1 5 25.7 27 28.4 1 37.5 40 0.096 1.5KE3A, G 1N628BA, G 23.1 5 25.7 27 28.4 1 37.5 40 0.096 1.5KE3A, G 1N628BA, G 30.8 5 34.2 36 37.8 1 49.9 30 0.099 1.5KE3A, G 1N628BA, G 30.8 5 34.2 36 37.8 1 49.9 30 0.099 1.5KE3A, G 1N628BA, G 36.8 5 40.9 43 45.2 1 59.3 25.3 0.101 1.5KE3A, G 1N628BA, G 36.8 5 40.9 43 45.2 1 59.3 25.3 0.101 1.5KE3A, G 1N628BA, G 36.8 5 40.9 43 45.2 1 59.3 25.3 0.101 1.5KE5A, G 1N628BA, G 36.8 5 40.9 43 45.2 1 59.3 25.3 0.101 1.5KE5A, G 1N628BA, G 36.8 5 5 37.1 39 41 1 9.2 16.3 0.101 1.5KE5A, G 1N628BA, G 36.8 5 5 37.1 39 41 1 10.3 14.6 0.105 1.5KE5A, G 1N628BA, G 36.8 5 5 37.1 39 41 1 10.3 14.6 0.105 1.5KE5A, G 1N628BA, G 36.8 5 5 37.1 39 41 1 10.3 14.6 0.105 1.5KE5A, G 1N628BA, G 36.8 5 5 37.1 39 41 1 10.3 14.6 0.105 1.5KE5A, G 1N628BA, G 36.8 5 5 35.5 5 36.5 5 38.8 1 77 7 19.5 0.103 1.5KE5A, G 1N628BA, G 36.8 5 5 35.5 5 36.5 5 38.8 1 77 7 19.5 0.103 1.5KE5A, G 1N628BA, G 36.8 5 5 35.5 5 36.5 5 38.8 1 77 7 19.5 0.103 1.5KE3A, G 1N628BA, G 36.8 5 5 36.5 5 36.5 5 38.8 1 77	Device [†]		(Volts)	(μA)	Min	Nom	Max	(mA)	(Volts)	(A)	(%/°C)
1.5KE19.A, G 1N6269A, G 7.02 200 7.79 8.2 8.61 10 12.1 124 0.065 1.5KE91.A, G 1N6270A, G 7.78 50 8.65 9.1 9.55 1 13.4 112 0.068 1.5KE91.A, G 1N6270A, G 7.78 50 8.65 9.1 10 10.5 1 13.4 112 0.068 1.5KE91.A, G 1N6270A, G 9.4 5 10.5 11 11.6 1 15.6 96 0.075 1.5KE12.A, G 1N6270A, G 10.2 5 11.4 12 12.6 1 16.7 90 0.078 1.5KE12.A, G 1N6270A, G 11.1 5 12.4 13 13.7 1 18.2 82 0.081 1.5KE13.A, G 1N6270A, G 11.1 5 12.4 13 13.7 1 18.2 82 0.081 1.5KE13.A, G 1N6270A, G 13.6 5 15.2 16 16.8 1 22.5 67 0.086 1.5KE13.A, G 1N6270A, G 13.6 5 15.2 16 16.8 1 22.5 67 0.086 1.5KE13.A, G 1N6270A, G 17.1 5 19 20 21 1 27.7 54 0.09 1.5KE20A, G 1N6270A, G 17.1 5 19 20 21 1 27.7 54 0.09 1.5KE20A, G 1N6270A, G 12.8 5 20.9 22 23.1 1 30.6 49 0.092 1.5KE20A, G 1N6280A, G 23.1 5 25.7 27 28.4 1 37.5 40 0.096 1.5KE30A, G 1N6280A, G 23.1 5 25.7 27 28.4 1 37.5 40 0.096 1.5KE30A, G 1N6280A, G 23.1 5 25.7 27 28.4 1 37.5 40 0.096 1.5KE30A, G 1N6280A, G 23.1 5 25.7 27 28.4 1 37.5 40 0.096 1.5KE30A, G 1N6280A, G 23.1 5 25.7 27 28.4 1 37.5 40 0.096 1.5KE30A, G 1N6280A, G 23.1 5 25.7 27 28.4 1 37.5 40 0.096 1.5KE30A, G 1N6280A, G 23.1 5 25.7 27 28.4 1 37.5 40 0.096 1.5KE30A, G 1N6280A, G 30.8 5 34.2 36 37.8 1 49.9 30 0.099 1.5KE30A, G 1N6280A, G 30.8 5 34.2 36 37.8 1 49.9 30 0.099 1.5KE30A, G 1N6280A, G 30.8 5 34.2 36 37.8 1 49.9 30 0.099 1.5KE30A, G 1N6280A, G 30.8 5 34.2 36 37.8 1 49.9 30 0.099 1.5KE30A, G 1N6280A, G 35.8 5 40.9 43 45.2 1 59.3 25.3 0.101 1.5KE30A, G 1N6280A, G 35.8 5 40.9 43 45.2 1 59.3 25.3 0.101 1.5KE30A, G 1N6280A, G 35.8 5 50.9 62 65.1 1 85 17.7 19.5 0.103 1.5KE30A, G 1N6280A, G 35.8 5 5 39.5 65 88.8 1 77 19.5 0.103 1.5KE30A, G 1N6280A, G 35.8 5 5 39.5 65 88.8 1 77 19.5 0.103 1.5KE30A, G 1N6280A, G 35.8 5 5 39.5 66 87.1 1 137 11 0.106 1.5KE30A, G 1N6290A, G 55.1 5 5 5 5 5 5 5 5 5 5 5 5 5 5 5 5 5	1.5KE6.8A, G	1N6267A, G	5.8	1000	6.45	6.8	7.14	10	10.5	143	0.057
1.5KE9.1A, G	1.5KE7.5A, G	1N6268A, G	6.4	500	7.13	7.5	7.88	10	11.3	132	0.061
1.5KE10A, G	1.5KE8.2A, G	1N6269A, G	7.02	200	7.79	8.2	8.61	10	12.1	124	0.065
1.5KE11A, G 1N6272A, G 9.4 5 10.5 11 11.6 1 15.6 96 0.075 1.5KE12A, G 1N6273A, G 10.2 5 11.4 12 12.6 1 16.7 90 0.078 1.5KE13A, G 1N6275A, G 12.8 5 14.3 15 15.8 1 21.2 71 0.084 1.5KE16A, G 1N6276A, G 13.6 5 15.2 16 16.8 1 22.5 67 0.086 1.5KE18A, G 1N6278A, G 13.6 5 17.1 18 18.9 1 25.5 59.5 0.088 1.5KE2A, G 1N6278A, G 17.1 5 19 20 21 1 27.7 54 0.09 1.5KE2A, G 1N628A, G 20.5 5 22.8 24 25.2 1 33.2 45 0.094 1.5KE3A, G 1N628A, G 25.6 5 28.5 30 31.5 1	1.5KE9.1A, G	1N6270A, G	7.78	50	8.65	9.1	9.55	1	13.4	112	0.068
1.5KE12A, G	1.5KE10A, G	1N6271A, G	8.55	10	9.5	10	10.5	1	14.5	103	0.073
1.5KE13A, G 1N6274A, G 11.1 5 12.4 13 13.7 1 18.2 82 0.081 1.5KE15A, G 1N6275A, G 12.8 5 14.3 15 15.8 1 21.2 71 0.084 1.5KE16A, G 1N6276A, G 13.6 5 15.2 16 16.8 1 22.5 67 0.086 1.5KE18A, G 1N6277A, G 15.3 5 17.1 18 18.9 1 25.2 59.5 0.088 1.5KE20A, G 1N6278A, G 17.1 5 19 20 21 1 27.7 54 0.09 1.5KE27A, G 1N628A, G 20.5 5 22.8 24 25.2 1 33.2 45 0.09 1.5KE3A, G 1N628A, G 23.1 5 25.7 27 28.4 1 37.5 40 0.096 1.5KE3A, G 1N628A, G 25.6 5 28.5 30 31.5 1	1.5KE11A, G	1N6272A, G	9.4	5	10.5	11	11.6	1	15.6	96	0.075
1.5KE15A, G 1.86275A, G 12.8 5 14.3 15 15.8 1 21.2 71 0.084 1.5KE16A, G 1.16276A, G 13.6 5 15.2 16 16.8 1 22.5 67 0.086 1.5KE2AA, G 1.16277A, G 15.3 5 17.1 18 18.9 1 25.2 59.5 0.088 1.5KE2AA, G 1.16279A, G 18.8 5 20.9 22 23.1 1 30.6 49 0.092 1.5KE2AA, G 116280A, G 20.5 5 22.8 24 25.2 1 33.2 45 0.094 1.5KE2AA, G 116280A, G 23.1 5 25.7 27 28.4 1 37.5 40 0.096 1.5KE3AA, G 11628AA, G 28.2 5 31.4 33 34.7 1 45.7 33 0.098 1.5KE3AA, G 11628AA, G 30.8 5 34.2 36 37.8	1.5KE12A, G	1N6273A, G	10.2	5	11.4	12	12.6	1	16.7	90	0.078
1.5KE16A, G 1N6276A, G 13.6 5 15.2 16 16.8 1 22.5 67 0.086 1.5KE2A, G 1N6277A, G 15.3 5 17.1 18 18.9 1 25.2 59.5 0.088 1.5KE2A, G 1N6279A, G 17.1 5 19 20 21 1 27.7 54 0.09 1.5KE2A, G 1N628A, G 20.5 5 22.8 24 25.2 1 33.2 45 0.094 1.5KE2A, G 1N628A, G 23.1 5 25.7 27 28.4 1 37.5 40 0.096 1.5KE3A, G 1N628A, G 25.6 5 28.5 30 31.5 1 41.4 36 0.097 1.5KE3A, G 1N628A, G 30.8 5 34.2 36 37.8 1 49.9 30 0.098 1.5KE3A, G 1N628A, G 33.3 5 37.1 39 41 1 53.9 28 0.1 1.5KE3A, G 1N628A, G 36.8 5 40	1.5KE13A, G	1N6274A, G	11.1	5	12.4	13	13.7	1	18.2	82	0.081
1.5KE18A, G 1N8277A, G 15.3 5 17.1 18 18.9 1 25.2 59.5 0.088 1.5KE2AA, G 1N6278A, G 17.1 5 19 20 21 1 27.7 54 0.09 1.5KE2AA, G 1N6279A, G 18.8 5 20.9 22 23.1 1 30.6 49 0.092 1.5KE2AA, G 1N628AA, G 23.1 5 25.7 27 28.4 1 37.5 40 0.096 1.5KE3AA, G 1N628AA, G 25.6 5 28.5 30 31.5 1 41.4 36 0.097 1.5KE3AA, G 1N628AA, G 30.8 5 34.2 36 37.8 1 49.9 30 0.099 1.5KE3AA, G 1N628AA, G 36.8 5 40.9 43 45.2 1 59.3 25.3 0.101 1.5KE3AA, G 1N628AA, G 40.2 5 44.7 47 49.4 1	1.5KE15A, G	1N6275A, G	12.8	5	14.3	15	15.8	1	21.2	71	0.084
1.5KE20A, G 1N6278A, G 17.1 5 19 20 21 1 27.7 54 0.09 1.5KE22A, G 1N6280A, G 20.5 5 22.8 24 22.5 1 33.2 45 0.092 1.5KE27A, G 1N6281A, G 20.5 5 22.8 24 22.5 1 33.2 45 0.094 1.5KE30A, G 1N6281A, G 23.1 5 25.7 27 28.4 1 37.5 40 0.096 1.5KE30A, G 1N6283A, G 28.2 5 31.4 33 34.7 1 45.7 33 0.099 1.5KE33A, G 1N628A, G 30.8 5 34.2 36 37.8 1 49.9 30 0.099 1.5KE33A, G 1N628A, G 36.8 5 37.1 39 41 1 53.9 25.3 0.101 1.5KE3A, G 1N628A, G 36.8 5 40.9 43 45.2 1	1.5KE16A, G	1N6276A, G	13.6	5	15.2	16	16.8	1	22.5	67	0.086
1.5KE22A, G 1 N6279A, G 18.8 5 20.9 22 23.1 1 30.6 49 0.092 1.5KE24A, G 1N6280A, G 20.5 5 22.8 24 25.2 1 33.2 45 0.094 1.5KE30A, G 1N6281A, G 23.1 5 25.7 27 28.4 1 37.5 40 0.096 1.5KE30A, G 1N6283A, G 25.6 5 28.5 30 31.5 1 41.4 36 0.097 1.5KE30A, G 1N6285A, G 28.2 5 31.4 33 34.7 1 45.7 33 0.098 1.5KE39A, G 1N6285A, G 30.8 5 34.1 39 41 1 53.9 28 0.1 1.5KE3A, G 1N6285A, G 36.8 5 40.9 43 45.2 1 59.3 25.3 0.101 1.5KE3A, G 1N6285A, G 40.2 5 44.7 47 49.4 1	1.5KE18A, G	1N6277A, G	15.3	5	17.1	18	18.9	1	25.2	59.5	0.088
1.5KE24A, G 1N6280A, G 20.5 5 22.8 24 25.2 1 33.2 45 0.094 1.5KE27A, G 1N6281A, G 23.1 5 25.7 27 28.4 1 37.5 40 0.096 1.5KE30A, G 1N628AA, G 28.2 5 31.4 33 34.7 1 45.7 33 0.098 1.5KE39A, G 1N628AA, G 30.8 5 34.2 36 37.8 1 49.9 30 0.099 1.5KE39A, G 1N628AA, G 33.3 5 37.1 39 41 1 53.9 28 0.1 1.5KE47A, G 1N628AA, G 40.2 5 44.7 47 49.4 1 64.8 23.2 0.101 1.5KE51A, G 1N628BA, G 47.8 5 53.2 56 58.8 1 77 19.5 0.103 1.5KE56A, G 1N6289A, G 47.8 5 53.2 56 58.8 1	1.5KE20A, G	1N6278A, G	17.1	5	19	20	21	1	27.7	54	0.09
1.5KE27A, G 1N6281A, G 23.1 5 25.7 27 28.4 1 37.5 40 0.096 1.5KE30A, G 1N6282A, G 25.6 5 28.5 30 31.5 1 41.4 36 0.097 1.5KE33A, G 1N628A, G 28.2 5 31.4 33 34.7 1 45.7 33 0.098 1.5KE39A, G 1N6285A, G 33.3 5 34.2 36 37.8 1 49.9 30 0.099 1.5KE47A, G 1N6286A, G 36.8 5 40.9 43 45.2 1 59.3 25.3 0.101 1.5KE47A, G 1N6287A, G 40.2 5 44.7 47 49.4 1 64.8 23.2 0.101 1.5KE5A, G 1N6287A, G 40.2 5 44.7 47 49.4 1 64.8 23.2 0.101 1.5KE5A, G 1N628A, G 43.6 5 48.5 51 53.6 1 <td>1.5KE22A, G</td> <td>1N6279A, G</td> <td>18.8</td> <td>5</td> <td>20.9</td> <td>22</td> <td>23.1</td> <td>1</td> <td>30.6</td> <td>49</td> <td>0.092</td>	1.5KE22A, G	1N6279A, G	18.8	5	20.9	22	23.1	1	30.6	49	0.092
1.5KE30A, G 1N6282A, G 25.6 5 28.5 30 31.5 1 41.4 36 0.097 1.5KE33A, G 1N6283A, G 28.2 5 31.4 33 34.7 1 45.7 33 0.098 1.5KE39A, G 1N6285A, G 30.8 5 34.2 36 37.8 1 49.9 30 0.099 1.5KE39A, G 1N6286A, G 36.8 5 40.9 43 45.2 1 53.9 28 0.1 1.5KE47A, G 1N6287A, G 40.2 5 44.7 47 49.4 1 64.8 23.2 0.101 1.5KE56A, G 1N6289A, G 47.8 5 53.2 56 58.8 1 77 19.5 0.103 1.5KE56A, G 1N6299A, G 47.8 5 53.2 56 58.8 1 77 19.5 0.103 1.5KE56A, G 1N6299A, G 58.1 5 64.6 68 71.4 1	1.5KE24A, G	1N6280A, G	20.5	5	22.8	24	25.2	1	33.2	45	0.094
1.5KE33A, G 1N6283A, G 28.2 5 31.4 33 34.7 1 45.7 33 0.098 1.5KE36A, G 1N6284A, G 30.8 5 34.2 36 37.8 1 49.9 30 0.099 1.5KE39A, G 1N6286A, G 33.3 5 37.1 39 41 1 53.9 28 0.1 1.5KE47A, G 1N6286A, G 36.8 5 40.9 43 45.2 1 59.3 25.3 0.101 1.5KE47A, G 1N6287A, G 40.2 5 44.7 47 49.4 1 64.8 23.2 0.101 1.5KE51A, G 1N6289A, G 43.6 5 48.5 51 53.6 1 70.1 21.4 0.102 1.5KE62A, G 1N629A, G 43.6 5 48.5 51 53.6 1 70.1 21.4 0.102 1.5KE63A, G 1N629A, G 53 5 58.9 62 65.1 1	1.5KE27A, G	1N6281A, G	23.1	5	25.7	27	28.4	1	37.5	40	0.096
1.5KE36A, G 1N6284A, G 30.8 5 34.2 36 37.8 1 49.9 30 0.099 1.5KE39A, G 1N6285A, G 33.3 5 37.1 39 41 1 53.9 28 0.1 1.5KE47A, G 1N6287A, G 40.2 5 44.7 47 49.4 1 64.8 23.2 0.101 1.5KE51A, G 1N6289A, G 43.6 5 48.5 51 53.6 1 70.1 21.4 0.102 1.5KE56A, G 1N6289A, G 47.8 5 53.2 56 58.8 1 77 19.5 0.103 1.5KE62A, G 1N6290A, G 53 5 58.9 62 65.1 1 85 17.7 0.104 1.5KE68A, G 1N6291A, G 58.1 5 64.6 68 71.4 1 92 16.3 0.104 1.5KE82A, G 1N6293A, G 70.1 5 77.9 82 86.1 1 113 13.3 0.105 1.5KE91A, G 1N6295A, G 85.5 <td< td=""><td>1.5KE30A, G</td><td>1N6282A, G</td><td>25.6</td><td>5</td><td>28.5</td><td>30</td><td>31.5</td><td>1</td><td>41.4</td><td>36</td><td>0.097</td></td<>	1.5KE30A, G	1N6282A, G	25.6	5	28.5	30	31.5	1	41.4	36	0.097
1.5KE39A, G 1N6285A, G 33.3 5 37.1 39 41 1 53.9 28 0.1 1.5KE43A, G 1N6286A, G 36.8 5 40.9 43 45.2 1 59.3 25.3 0.101 1.5KE47A, G 1N6287A, G 40.2 5 44.7 47 49.4 1 64.8 23.2 0.101 1.5KE51A, G 1N6289A, G 43.6 5 48.5 51 53.6 1 70.1 21.4 0.102 1.5KE56A, G 1N6289A, G 47.8 5 53.2 56 58.8 1 77 19.5 0.103 1.5KE62A, G 1N6291A, G 58.1 5 64.6 68 71.4 1 92 16.3 0.104 1.5KE68A, G 1N6291A, G 64.1 5 71.3 75 78.8 1 103 14.6 0.105 1.5KE75A, G 1N6293A, G 70.1 5 77.9 82 86.1 1 </td <td>1.5KE33A, G</td> <td>1N6283A, G</td> <td></td> <td>5</td> <td>31.4</td> <td>33</td> <td>34.7</td> <td>1</td> <td>45.7</td> <td>33</td> <td>0.098</td>	1.5KE33A, G	1N6283A, G		5	31.4	33	34.7	1	45.7	33	0.098
1.5KE43A, G 1N6286A, G 36.8 5 40.9 43 45.2 1 59.3 25.3 0.101 1.5KE47A, G 1N6287A, G 40.2 5 44.7 47 49.4 1 64.8 23.2 0.101 1.5KE51A, G 1N6288A, G 43.6 5 48.5 51 53.6 1 70.1 21.4 0.102 1.5KE56A, G 1N6289A, G 47.8 5 53.2 56 58.8 1 77 19.5 0.103 1.5KE68A, G 1N6290A, G 53 5 58.9 62 65.1 1 85 17.7 0.104 1.5KE68A, G 1N6291A, G 58.1 5 64.6 68 71.4 1 92 16.3 0.104 1.5KE75A, G 1N6293A, G 70.1 5 77.9 82 86.1 1 103 14.6 0.105 1.5KE91A, G 1N6294A, G 77.8 5 86.5 91 95.5 1 125 12 0.106 1.5KE10A, G 1N6296A, G 85.5	1.5KE36A, G	1N6284A, G	30.8	5	34.2	36	37.8	1	49.9	30	0.099
1.5KE47A, G 1N6287A, G 40.2 5 44.7 47 49.4 1 64.8 23.2 0.101 1.5KE51A, G 1N6288A, G 43.6 5 48.5 51 53.6 1 70.1 21.4 0.102 1.5KE56A, G 1N6289A, G 47.8 5 53.2 56 58.8 1 77 19.5 0.103 1.5KE62A, G 1N6290A, G 53 5 58.9 62 65.1 1 85 17.7 0.104 1.5KE68A, G 1N6291A, G 58.1 5 64.6 68 71.4 1 92 16.3 0.104 1.5KE75A, G 1N6291A, G 58.1 5 64.6 68 71.4 1 92 16.3 0.104 1.5KE82A, G 1N6293A, G 70.1 5 77.9 82 86.1 1 113 13.3 0.105 1.5KE91A, G 1N6295A, G 85.5 5 95 100 105 1 <td>1.5KE39A, G</td> <td>1N6285A, G</td> <td>33.3</td> <td></td> <td>37.1</td> <td>39</td> <td>41</td> <td>1</td> <td>53.9</td> <td>28</td> <td>0.1</td>	1.5KE39A, G	1N6285A, G	33.3		37.1	39	41	1	53.9	28	0.1
1.5KE51A, G 1N6288A, G 43.6 5 48.5 51 53.6 1 70.1 21.4 0.102 1.5KE56A, G 1N6289A, G 47.8 5 53.2 56 58.8 1 77 19.5 0.103 1.5KE62A, G 1N6290A, G 53 5 58.9 62 65.1 1 85 17.7 0.104 1.5KE68A, G 1N6291A, G 58.1 5 64.6 68 71.4 1 92 16.3 0.104 1.5KE75A, G 1N6292A, G 64.1 5 71.3 75 78.8 1 103 14.6 0.105 1.5KE82A, G 1N6293A, G 70.1 5 77.9 82 86.1 1 113 13.3 0.105 1.5KE91A, G 1N6295A, G 77.8 5 86.5 91 95.5 1 125 12 0.106 1.5KE100A, G 1N6295A, G 85.5 5 95 100 105 1	1.5KE43A, G	1N6286A, G	36.8	5	40.9	43	45.2	1	59.3	25.3	0.101
1.5KE56A, G 1N6289A, G 47.8 5 53.2 56 58.8 1 77 19.5 0.103 1.5KE62A, G 1N6290A, G 53 5 58.9 62 65.1 1 85 17.7 0.104 1.5KE68A, G 1N6291A, G 58.1 5 64.6 68 71.4 1 92 16.3 0.104 1.5KE75A, G 1N6292A, G 64.1 5 71.3 75 78.8 1 103 14.6 0.105 1.5KE82A, G 1N6293A, G 70.1 5 77.9 82 86.1 1 113 13.3 0.105 1.5KE91A, G 1N6294A, G 77.8 5 86.5 91 95.5 1 125 12 0.106 1.5KE100A, G 1N6295A, G 85.5 5 95 100 105 1 137 11 0.106 1.5KE120A, G 1N6296A, G 94 5 105 110 116 1	1.5KE47A, G	1N6287A, G	40.2	5	44.7	47	49.4	1	64.8	23.2	0.101
1.5KE62A, G 1N6290A, G 53 5 58.9 62 65.1 1 85 17.7 0.104 1.5KE68A, G 1N6291A, G 58.1 5 64.6 68 71.4 1 92 16.3 0.104 1.5KE75A, G 1N6292A, G 64.1 5 71.3 75 78.8 1 103 14.6 0.105 1.5KE82A, G 1N6293A, G 70.1 5 77.9 82 86.1 1 113 13.3 0.105 1.5KE91A, G 1N6294A, G 77.8 5 86.5 91 95.5 1 125 12 0.106 1.5KE100A, G 1N6295A, G 85.5 5 95 100 105 1 137 11 0.106 1.5KE10A, G 1N6296A, G 94 5 105 110 116 1 152 9.9 0.107 1.5KE130A, G 1N6297A, G 102 5 114 120 126 1	1.5KE51A, G	1N6288A, G	43.6	5	48.5	51	<i>53.6</i>	1	70.1	21.4	0.102
1.5KE68A, G 1N6291A, G 58.1 5 64.6 68 71.4 1 92 16.3 0.104 1.5KE75A, G 1N6292A, G 64.1 5 71.3 75 78.8 1 103 14.6 0.105 1.5KE82A, G 1N6293A, G 70.1 5 77.9 82 86.1 1 113 13.3 0.105 1.5KE91A, G 1N6294A, G 77.8 5 86.5 91 95.5 1 125 12 0.106 1.5KE100A, G 1N6295A, G 85.5 5 95 100 105 1 137 11 0.106 1.5KE10A, G 1N6296A, G 94 5 105 110 116 1 152 9.9 0.107 1.5KE120A, G 1N6297A, G 102 5 114 120 126 1 165 9.1 0.107 1.5KE130A, G 1N6298A, G 111 5 124 130 137 1 179 8.4 0.107 1.5KE150A, G 1N6300A, G 136 5 <td>1.5KE56A, G</td> <td>1N6289A, G</td> <td>47.8</td> <td></td> <td></td> <td>56</td> <td>58.8</td> <td>1</td> <td>77</td> <td>19.5</td> <td>0.103</td>	1.5KE56A, G	1N6289A, G	47.8			56	58.8	1	77	19.5	0.103
1.5KE75A, G 1N6292A, G 64.1 5 71.3 75 78.8 1 103 14.6 0.105 1.5KE82A, G 1N6293A, G 70.1 5 77.9 82 86.1 1 113 13.3 0.105 1.5KE91A, G 1N6294A, G 77.8 5 86.5 91 95.5 1 125 12 0.106 1.5KE100A, G 1N6295A, G 85.5 5 95 100 105 1 137 11 0.106 1.5KE110A, G 1N6296A, G 94 5 105 110 116 1 152 9.9 0.107 1.5KE120A, G 1N6297A, G 102 5 114 120 126 1 165 9.1 0.107 1.5KE130A, G 1N6298A, G 111 5 124 130 137 1 179 8.4 0.107 1.5KE150A, G 1N6299A, G 128 5 143 150 158 1 207 7.2 0.108 1.5KE160A, G 1N6300A, G 136 5 <td>1.5KE62A, G</td> <td>1N6290A, G</td> <td>53</td> <td>5</td> <td>58.9</td> <td>62</td> <td>65.1</td> <td>1</td> <td>85</td> <td>17.7</td> <td>0.104</td>	1.5KE62A, G	1N6290A, G	53	5	58.9	62	65.1	1	85	17.7	0.104
1.5KE82A, G 1N6293A, G 70.1 5 77.9 82 86.1 1 113 13.3 0.105 1.5KE91A, G 1N6294A, G 77.8 5 86.5 91 95.5 1 125 12 0.106 1.5KE100A, G 1N6295A, G 85.5 5 95 100 105 1 137 11 0.106 1.5KE110A, G 1N6296A, G 94 5 105 110 116 1 152 9.9 0.107 1.5KE120A, G 1N6297A, G 102 5 114 120 126 1 165 9.1 0.107 1.5KE130A, G 1N6298A, G 111 5 124 130 137 1 179 8.4 0.107 1.5KE150A, G 1N6299A, G 128 5 143 150 158 1 207 7.2 0.108 1.5KE160A, G 1N6300A, G 136 5 152 160 168 1 219 6.8 0.108 1.5KE180A, G 1N6301A, G 145 5	,	1N6291A, G	58.1	5	64.6	68	71.4	1	92	16.3	0.104
1.5KE91A, G 1N6294A, G 77.8 5 86.5 91 95.5 1 125 12 0.106 1.5KE100A, G 1N6295A, G 85.5 5 95 100 105 1 137 11 0.106 1.5KE110A, G 1N6296A, G 94 5 105 110 116 1 152 9.9 0.107 1.5KE120A, G 1N6297A, G 102 5 114 120 126 1 165 9.1 0.107 1.5KE130A, G 1N6298A, G 111 5 124 130 137 1 179 8.4 0.107 1.5KE150A, G 1N6299A, G 128 5 143 150 158 1 207 7.2 0.108 1.5KE160A, G 1N6300A, G 136 5 152 160 168 1 219 6.8 0.108 1.5KE180A, G 1N6301A, G 145 5 162 170 179 1 234 6.4 0.108 1.5KE200A, G 1N6303A, G 171 5	1.5KE75A, G	1N6292A, G	64.1		71.3	75	78.8	1	103	14.6	0.105
1.5KE100A, G 1N6295A, G 85.5 5 95 100 105 1 137 11 0.106 1.5KE110A, G 1N6296A, G 94 5 105 110 116 1 152 9.9 0.107 1.5KE120A, G 1N6297A, G 102 5 114 120 126 1 165 9.1 0.107 1.5KE130A, G 1N6298A, G 111 5 124 130 137 1 179 8.4 0.107 1.5KE150A, G 1N6299A, G 128 5 143 150 158 1 207 7.2 0.108 1.5KE160A, G 1N6300A, G 136 5 152 160 168 1 219 6.8 0.108 1.5KE170A, G 1N6301A, G 145 5 162 170 179 1 234 6.4 0.108 1.5KE200A, G 1N6303A, G 171 5 190 200 210 1 274 5.5 0.108 1.5KE200A, G 1N6303A, G 171 5	1.5KE82A, G	1N6293A, G									
1.5KE110A, G 1N6296A, G 94 5 105 110 116 1 152 9.9 0.107 1.5KE120A, G 1N6297A, G 102 5 114 120 126 1 165 9.1 0.107 1.5KE130A, G 1N6298A, G 111 5 124 130 137 1 179 8.4 0.107 1.5KE150A, G 1N6299A, G 128 5 143 150 158 1 207 7.2 0.108 1.5KE160A, G 1N6300A, G 136 5 152 160 168 1 219 6.8 0.108 1.5KE170A, G 1N6301A, G 145 5 162 170 179 1 234 6.4 0.108 1.5KE180A, G 1N6302A, G* 154 5 171 180 189 1 246 6.1 0.108 1.5KE200A, G 1N6303A, G 171 5 190 200 210 1 274 5.5 0.108 1.5KE220A, G 185 5 209	1.5KE91A, G	1N6294A, G	77.8	5	86.5	91	95.5	1	125	12	0.106
1.5KE120A, G 1N6297A, G 102 5 114 120 126 1 165 9.1 0.107 1.5KE130A, G 1N6298A, G 111 5 124 130 137 1 179 8.4 0.107 1.5KE150A, G 1N6299A, G 128 5 143 150 158 1 207 7.2 0.108 1.5KE160A, G 1N6300A, G 136 5 152 160 168 1 219 6.8 0.108 1.5KE170A, G 1N6301A, G 145 5 162 170 179 1 234 6.4 0.108 1.5KE180A, G 1N6302A, G* 154 5 171 180 189 1 246 6.1 0.108 1.5KE200A, G 1N6303A, G 171 5 190 200 210 1 274 5.5 0.108 1.5KE200A, G 185 5 209 220 231 1 328 4.6 0.109	1.5KE100A, G	1N6295A, G			95	100	105		137		0.106
1.5KE130A, G 1N6298A, G 111 5 124 130 137 1 179 8.4 0.107 1.5KE150A, G 1N6299A, G 128 5 143 150 158 1 207 7.2 0.108 1.5KE160A, G 1N6300A, G 136 5 152 160 168 1 219 6.8 0.108 1.5KE170A, G 1N6301A, G 145 5 162 170 179 1 234 6.4 0.108 1.5KE180A, G 1N6302A, G* 154 5 171 180 189 1 246 6.1 0.108 1.5KE200A, G 1N6303A, G 171 5 190 200 210 1 274 5.5 0.108 1.5KE220A, G 185 5 209 220 231 1 328 4.6 0.109	1.5KE110A, G	,	94		105	110	116		152	9.9	0.107
1.5KE150A, G 1N6299A, G 128 5 143 150 158 1 207 7.2 0.108 1.5KE160A, G 1N6300A, G 136 5 152 160 168 1 219 6.8 0.108 1.5KE170A, G 1N6301A, G 145 5 162 170 179 1 234 6.4 0.108 1.5KE180A, G 1N6302A, G* 154 5 171 180 189 1 246 6.1 0.108 1.5KE200A, G 1N6303A, G 171 5 190 200 210 1 274 5.5 0.108 1.5KE220A, G 185 5 209 220 231 1 328 4.6 0.109	1.5KE120A, G	1N6297A, G	102		114	120	126		165	9.1	0.107
1.5KE160A, G 1N6300A, G 136 5 152 160 168 1 219 6.8 0.108 1.5KE170A, G 1N6301A, G 145 5 162 170 179 1 234 6.4 0.108 1.5KE180A, G 1N6302A, G* 154 5 171 180 189 1 246 6.1 0.108 1.5KE200A, G 1N6303A, G 171 5 190 200 210 1 274 5.5 0.108 1.5KE220A, G 185 5 209 220 231 1 328 4.6 0.109	1.5KE130A, G	1N6298A, G	111	5	124	130	137	1	179	8.4	0.107
1.5KE170A, G 1N6301A, G 145 5 162 170 179 1 234 6.4 0.108 1.5KE180A, G 1N6302A, G* 154 5 171 180 189 1 246 6.1 0.108 1.5KE200A, G 1N6303A, G 171 5 190 200 210 1 274 5.5 0.108 1.5KE220A, G 185 5 209 220 231 1 328 4.6 0.109	1.5KE150A, G	1N6299A, G	128	5	143	150	158	1	207	7.2	0.108
1.5KE180A, G 1N6302A, G* 154 5 171 180 189 1 246 6.1 0.108 1.5KE200A, G 1N6303A, G 171 5 190 200 210 1 274 5.5 0.108 1.5KE220A, G 185 5 209 220 231 1 328 4.6 0.109	1.5KE160A, G	1N6300A, G	136	5	152	160	168	1	219	6.8	0.108
1.5KE200A, G 1N6303A, G 171 5 190 200 210 1 274 5.5 0.108 1.5KE220A, G 185 5 209 220 231 1 328 4.6 0.109	1.5KE170A, G	1N6301A, G	145		162	170	179		234	6.4	0.108
1.5KE220A, G 185 5 209 220 231 1 328 4.6 0.109	1.5KE180A, G	1N6302A, G*	154	5	171	180	189	1	246	6.1	0.108
	1.5KE200A, G	1N6303A, G	171	5	190	200	210	1	274	5.5	0.108
1.5KE250A, G 214 5 237 250 263 1 344 5 0.109	1.5KE220A, G		185	5	209	220	231	1	328	4.6	0.109
<u> </u>	1.5KE250A, G		214	5	237	250	263	1	344	5	0.109

Devices listed in **bold**, **italic** are ON Semiconductor Preferred devices. **Preferred** devices are recommended choices for future use and best overall value.

^{3. 1/2} sine wave (or equivalent square wave), PW = 8.3 ms, duty cycle = 4 pulses per minute maximum.

^{4.} Indicates JEDEC registered data

Indicates JEDEC registered data
 A transient suppressor is normally selected according to the maximum working peak reverse voltage (V_{RWM}), which should be equal to or greater than the dc or continuous peak operating voltage level.
 V_{BR} measured at pulse test current I_T at an ambient temperature of 25°C
 Surge current waveform per Figure 5 and derate per Figures 1 and 2.
 †The "G" suffix indicates Pb-Free package available.

^{*}Not Available in the 1500/Tape & Reel

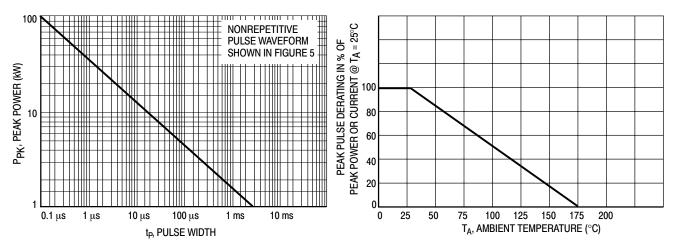


Figure 1. Pulse Rating Curve

Figure 2. Pulse Derating Curve

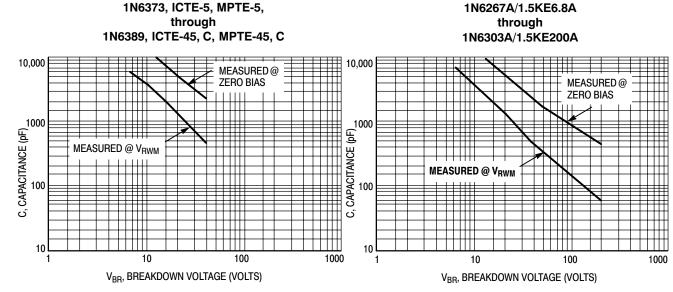


Figure 3. Capacitance versus Breakdown Voltage

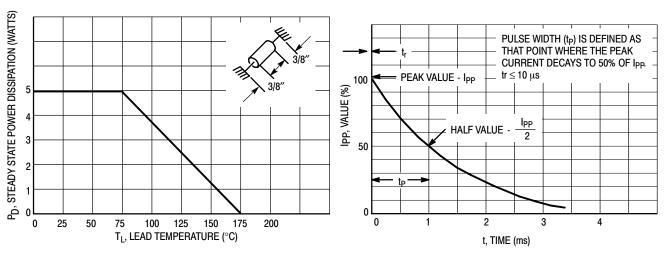


Figure 4. Steady State Power Derating

Figure 5. Pulse Waveform

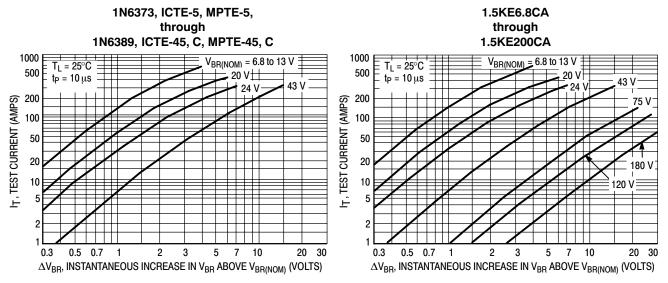


Figure 6. Dynamic Impedance

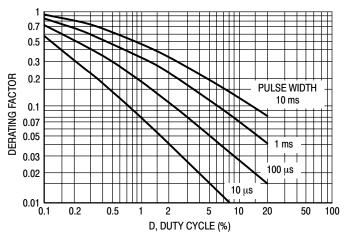


Figure 7. Typical Derating Factor for Duty Cycle

APPLICATION NOTES

RESPONSE TIME

In most applications, the transient suppressor device is placed in parallel with the equipment or component to be protected. In this situation, there is a time delay associated with the capacitance of the device and an overshoot condition associated with the inductance of the device and the inductance of the connection method. The capacitance effect is of minor importance in the parallel protection scheme because it only produces a time delay in the transition from the operating voltage to the clamp voltage as shown in Figure 8.

The inductive effects in the device are due to actual turn-on time (time required for the device to go from zero current to full current) and lead inductance. This inductive effect produces an overshoot in the voltage across the equipment or component being protected as shown in Figure 9. Minimizing this overshoot is very important in the

application, since the main purpose for adding a transient suppressor is to clamp voltage spikes. These devices have excellent response time, typically in the picosecond range and negligible inductance. However, external inductive effects could produce unacceptable overshoot. Proper circuit layout, minimum lead lengths and placing the suppressor device as close as possible to the equipment or components to be protected will minimize this overshoot.

Some input impedance represented by Z_{in} is essential to prevent overstress of the protection device. This impedance should be as high as possible, without restricting the circuit operation.

DUTY CYCLE DERATING

The data of Figure 1 applies for non-repetitive conditions and at a lead temperature of 25°C. If the duty cycle increases, the peak power must be reduced as indicated by the curves of Figure 7. Average power must be derated as the lead or

ambient temperature rises above 25°C. The average power derating curve normally given on data sheets may be normalized and used for this purpose.

At first glance the derating curves of Figure 7 appear to be in error as the 10 ms pulse has a higher derating factor than

the $10~\mu s$ pulse. However, when the derating factor for a given pulse of Figure 7 is multiplied by the peak power value of Figure 1 for the same pulse, the results follow the expected trend.

TYPICAL PROTECTION CIRCUIT

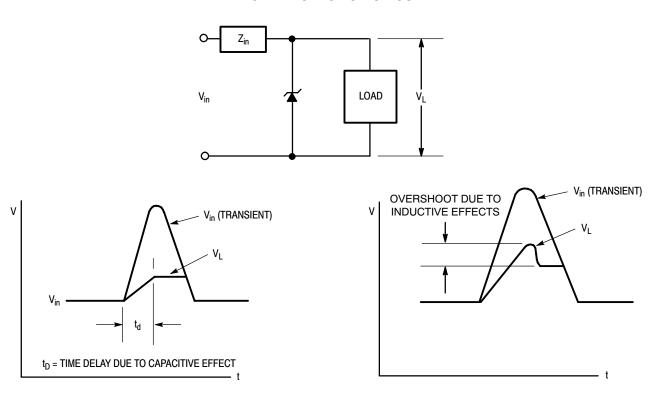


Figure 8. Figure 9.

UL RECOGNITION*

The entire series has *Underwriters Laboratory Recognition* for the classification of protectors (QVGV2) under the UL standard for safety 497B and File #E210057. Many competitors only have one or two devices recognized or have recognition in a non-protective category. Some competitors have no recognition at all. With the UL497B recognition, our parts successfully passed several tests including Strike Voltage Breakdown test, Endurance

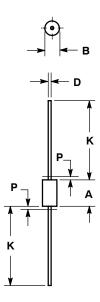
Conditioning, Temperature test, Dielectric Voltage-Withstand test, Discharge test and several more.

Whereas, some competitors have only passed a flammability test for the package material, we have been recognized for much more to be included in their Protector category.

*Applies to 1.5KE6.8A thru 1.5KE250A

OUTLINE DIMENSIONS

MOSORB CASE 41A-04 ISSUE D



NOTES:

- DIMENSIONING AND TOLERANCING PER ANSI
 YAA FM 1000
- Y14.5M, 1982.
 2. CONTROLLING DIMENSION: INCH.
- LEAD FINISH AND DIAMETER UNCONTROLLED IN DIMENSION P.
- 4. 041A-01 THRU 041A-03 OBSOLETE, NEW STANDARD 041A-04.

	INC	HES	MILLIMETERS			
DIM	MIN	MAX	MIN	MAX		
Α	0.335	0.374	8.50	9.50		
В	0.189	0.209	4.80	5.30		
D	0.038	0.042	0.96	1.06		
K	1.000		25.40			
P		0.050		1 27		

Mosorb and Surmetic are trademarks of Semiconductor Components Industries, LLC.

ON Semiconductor and the registered trademarks of Semiconductor Components Industries, LLC (SCILLC). SCILLC reserves the right to make changes without further notice to any products herein. SCILLC makes no warranty, representation or guarantee regarding the suitability of its products for any particular purpose, nor does SCILLC assume any liability arising out of the application or use of any product or circuit, and specifically disclaims any and all liability, including without limitation special, consequential or incidental damages. "Typical" parameters which may be provided in SCILLC data sheets and/or specifications can and do vary in different applications and actual performance may vary over time. All operating parameters, including "Typicals" must be validated for each customer application by customer's technical experts. SCILLC does not convey any license under its patent rights nor the rights of others. SCILLC products are not designed, intended, or authorized for use as components in systems intended for surgical implant into the body, or other applications intended to support or sustain life, or for any other application in which the failure of the SCILLC product could create a situation where personal injury or death may occur. Should Buyer purchase or use SCILLC products for any such unintended or unauthorized application, Buyer shall indemnify and hold SCILLC and its officers, employees, subsidiaries, and distributors harmless against all claims, costs, damages, and expenses, and reasonable attorney fees arising out of, directly or indirectly, any claim of personal injury or death associated with such unintended or unauthorized use, even if such claim alleges that SCILLC was negligent regarding the design or manufacture of the part. SCILLC is an Equal Opportunity/Affirmative Action Employer. This literature is subject to all applicable copyright laws and is not for resale in any manner.

PUBLICATION ORDERING INFORMATION

LITERATURE FULFILLMENT:

Literature Distribution Center for ON Semiconductor P.O. Box 5163, Denver, Colorado 80217 USA

Phone: 303-675-2175 or 800-344-3860 Toll Free USA/Canada Fax: 303-675-2176 or 800-344-3867 Toll Free USA/Canada

Email: orderlit@onsemi.com

N. American Technical Support: 800-282-9855 Toll Free USA/Canada

Europe, Middle East and Africa Technical Support: Phone: 421 33 790 2910 Japan Customer Focus Center

Japan Customer Focus Center Phone: 81-3-5773-3850 ON Semiconductor Website: www.onsemi.com

Order Literature: http://www.onsemi.com/orderlit

For additional information, please contact your local Sales Representative