Model 140

RoHS COMPLIANT

www.vishay.com

Vishay Spectrol

¹/₂" (12.7 mm) Single - Turn Wirewound **Bushing Mount Type Precision Potentiometer**



click logo to get started.

DESIGN SUPPORT TOOLS



QUICK REFERENCE DATA

| Sensor type | ROTATIONAL, single turn wirewound | | | |
|------------------|---|--|--|--|
| Output type | Output by turrets | | | |
| Market appliance | Professional | | | |
| Dimensions | ¹ / ₂ " (12.7 mm) | | | |

FEATURES

- Ohmic value range: 50 Ω up to 20 kΩ
- Smallest size available: 12.7 mm
- · Mechanical stops on request
- · High torque and sealed versions available
- Material categorization: for definitions of compliance please see www.vishay.com/doc?99912

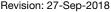
| ELECTRICAL SPECIFICATIONS | |
|-----------------------------|--|
| PARAMETER | |
| Total Resistance | 50 Ω to 20 kΩ |
| Tolerance | ± 5 % |
| Absolute Minimum Resistance | Linearity x total resistance or 0.5 Ω , whichever is greater |
| Linearity (Independent) | ± 1.0 % |
| Noise | 100 Ω ENR |
| Power Rating | 2 W at 40 °C ambient derating linearly to zero at 125 °C |
| Insulation Resistance | 1000 MΩ min. 500 V _{DC} |
| Dielectric Strength | 1000 V _{BMS} , 60 Hz |
| Electrical Angle | 320° ± 5° |
| End Voltage | Linearity x total applied voltage for total resistance above 20 Ω ; 2.0 % of total applied voltage for 20 Ω and below |

| MATERIAL SPECIFICATIONS | | | |
|---|---|--|--|
| Shaft | Stainless steel, non magnetic non-passivated | | |
| Housing | Aluminum, anodized | | |
| Rear Lid | Molded glass filled thermoset plastic | | |
| Terminals | Brass, gold plated | | |
| Mounting Hardware Lockwasher Internal Tooth: Panel Nut: | Steel, nickel plated Brass, nickel plated | | |

| ENVIRONMENTAL SPECIFICATIONS | | | |
|------------------------------|-------------------------------|--|--|
| Vibration | 20 <i>g</i> thru 2000 Hz | | |
| Shock | 50 <i>g</i> | | |
| Salt Spray | 96 h | | |
| Rotational Life | 500 000 shaft revolutions | | |
| Load Life | 900 h | | |
| Temperature Range | -55 °C to +125 °C (operating) | | |
| Note | | | |

Nothing stated herein shall be construed as a guarantee of quality or durability

| ORDERING INFORMATION | | | | | |
|--|---|--|--|--|--|
| 1 4 0 MODEL STYLE 140 B: bushing | B 0 MECHANICAL OPTIONS 0: stops, slotted shaft (std) 1: plain shaft 2: shaft lock 3: continuous rotation 4: combination 1 and 2 5: combination 1 and 3 6: combination 2 and 3 7: combination 1, 2, and 3 | 350FEATURES0: standard torque1: center tap (10K max. Rt) 2: high torque3: sealed construction 4: combination 1 and 2 5: combination 1 and 3 6: combination 2 and 3 7: combination 1, 2, and 3 | $VALUE$ $470 = 47 \Omega$ $222 = 2.200 \Omega$ $103 = 10 k\Omega$ For ohmic value range see electrical specification | X X X SPECIAL REQUEST Custom reference | |
| PART NUMBER DE | PART NUMBER DESCRIPTION (for information only) | | | | |
| 140- MODEL | 0- I MECHANICAL OPTIONS | 3- FEATURES | 502 OHMIC VALUE | XXXX SPECIAL | |
| Bevision: 27-Sen-2018 | | 1 | | Document Number: 57097 | |



ocument Number: 5709

For technical questions, contact: sferprecisionpot@vishay.com

THIS DOCUMENT IS SUBJECT TO CHANGE WITHOUT NOTICE. THE PRODUCTS DESCRIBED HEREIN AND THIS DOCUMENT

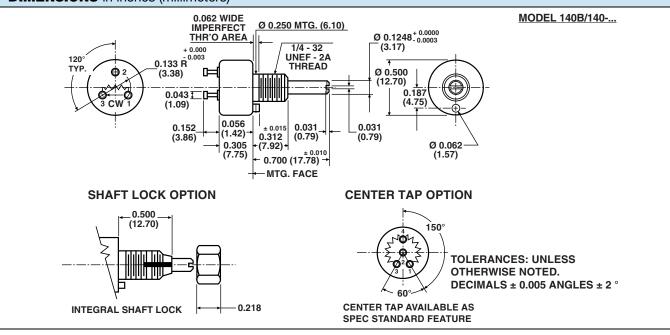
ARE SUBJECT TO SPECIFIC DISCLAIMERS, SET FORTH AT www.vishav.com/doc?91000



Model 140

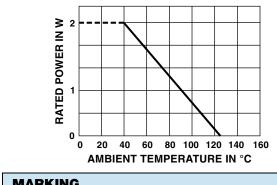
Vishay Spectrol

DIMENSIONS in inches (millimeters)



| MECHANICAL SPECIFICATIONS | |
|--|--|
| PARAMETER | |
| Rotation | 330° ± 5° |
| Bearing Type Torque (maximums) | SLEEVE BEARING |
| Starting | 0.2 oz in (14.40 g - cm) |
| Running | 0.2 oz in (14.40 g - cm) |
| Dead Zone | Not applicable |
| Weight | 0.1 oz. maximum (2.84 g) |
| Stop Strength | 5 in - Ibs (5.76 kg - cm) static |
| Runouts (maximum) Shaft (TIR) Pilot Dia. (TIR) Lateral (TIR) Shaft End Play Shaft Radial Play | 0.002" (0.05 cm) 0.002" (0.05 cm) 0.003" (0.08 cm) 0.006" (0.15 cm) 0.003" (0.08 cm) |

POWER RATING CHART



| MARKING | |
|------------------------|---|
| Unit Identification | Units shall be marked with manufacturer's name, model number, resistance value and tolerance, circuit diagram, terminal identification, linearity and data code. Example of a marking for a standard part: 140-1-2-103 |

| RESISTANCE ELEMENT DATA | | | | | |
|------------------------------------|------------------------|---------------------|---|---|------------------------------------|
| STD RESISTANCE VALUES (Ω) | RESO- LUTION (%) | ohms Per Turn | MAXIMUM CURRENT AT 40 °C AMBIENT (mA) | MAXIMUM VOLTAGE ACROSS COIL (V) | WIRE TEMP. COEF. (ppm/°C) |
| 50 | 0.542 | 0.271 | 200.0 | 10.0 | 20 |
| 100 | 0.431 | 0.431 | 141.0 | 14.1 | 20 |
| 200 | 0.361 | 0.722 | 100.0 | 20.0 | 20 |
| 500 | 0.312 | 1.56 | 63.2 | 31.6 | 20 |
| 1K | 0.255 | 2.55 | 44.7 | 44.7 | 20 |
| 2K | 0.197 | 3.94 | 31.6 | 63.2 | 20 |
| 5K | 0.170 | 8.50 | 20.0 | 100.0 | 20 |
| 10K | 0.147 | 14.7 | 14.1 | 141.0 | 20 |
| 20K | 0.105 | 21.0 | 10.0 | 200.0 | 20 |

Revision: 27-Sep-2018

2

Document Number: 57097

For technical questions, contact: <u>sferprecisionpot@vishay.com</u>

THIS DOCUMENT IS SUBJECT TO CHANGE WITHOUT NOTICE. THE PRODUCTS DESCRIBED HEREIN AND THIS DOCUMENT ARE SUBJECT TO SPECIFIC DISCLAIMERS, SET FORTH AT www.vishay.com/doc?91000

Downloaded from Arrow.com.



Vishay

Disclaimer

ALL PRODUCT, PRODUCT SPECIFICATIONS AND DATA ARE SUBJECT TO CHANGE WITHOUT NOTICE TO IMPROVE RELIABILITY, FUNCTION OR DESIGN OR OTHERWISE.

Vishay Intertechnology, Inc., its affiliates, agents, and employees, and all persons acting on its or their behalf (collectively, "Vishay"), disclaim any and all liability for any errors, inaccuracies or incompleteness contained in any datasheet or in any other disclosure relating to any product.

Vishay makes no warranty, representation or guarantee regarding the suitability of the products for any particular purpose or the continuing production of any product. To the maximum extent permitted by applicable law, Vishay disclaims (i) any and all liability arising out of the application or use of any product, (ii) any and all liability, including without limitation special, consequential or incidental damages, and (iii) any and all implied warranties, including warranties of fitness for particular purpose, non-infringement and merchantability.

Statements regarding the suitability of products for certain types of applications are based on Vishay's knowledge of typical requirements that are often placed on Vishay products in generic applications. Such statements are not binding statements about the suitability of products for a particular application. It is the customer's responsibility to validate that a particular product with the properties described in the product specification is suitable for use in a particular application. Parameters provided in datasheets and / or specifications may vary in different applications and performance may vary over time. All operating parameters, including typical parameters, must be validated for each customer application by the customer's technical experts. Product specifications do not expand or otherwise modify Vishay's terms and conditions of purchase, including but not limited to the warranty expressed therein.

Hyperlinks included in this datasheet may direct users to third-party websites. These links are provided as a convenience and for informational purposes only. Inclusion of these hyperlinks does not constitute an endorsement or an approval by Vishay of any of the products, services or opinions of the corporation, organization or individual associated with the third-party website. Vishay disclaims any and all liability and bears no responsibility for the accuracy, legality or content of the third-party website or for that of subsequent links.

Except as expressly indicated in writing, Vishay products are not designed for use in medical, life-saving, or life-sustaining applications or for any other application in which the failure of the Vishay product could result in personal injury or death. Customers using or selling Vishay products not expressly indicated for use in such applications do so at their own risk. Please contact authorized Vishay personnel to obtain written terms and conditions regarding products designed for such applications.

No license, express or implied, by estoppel or otherwise, to any intellectual property rights is granted by this document or by any conduct of Vishay. Product names and markings noted herein may be trademarks of their respective owners.