

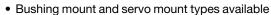
Vishay Spectrol

2" (50.8 mm) Single Turn Conductive Plastic Precision Potentiometer



QUICK REFERENCE DATA		
Sensor type	ROTATIONAL, conductive plastic	
Output type	Output by turrets	
Market appliance	Professional	
Dimensions	2" (50.8 mm)	

FEATURES

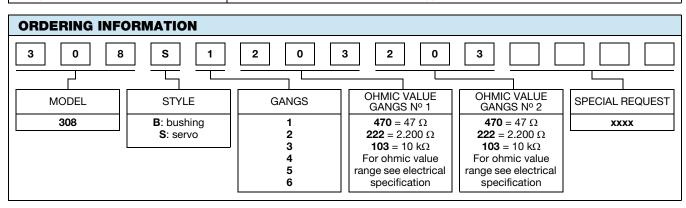


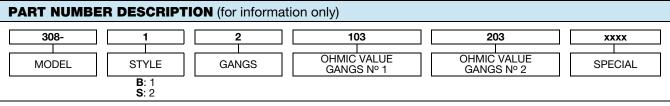


RoHS

- Virtually infinite resolution
- Up to 6 sections available
- Rotational life exceeds 20 million shaft revolutions
- Co-molded track and multi-finger wiper provide low noise signal
- Large ohmic value range: 500 Ω to 100 k Ω
- Material categorization: for definitions of compliance please see <u>www.vishay.com/doc?99912</u>

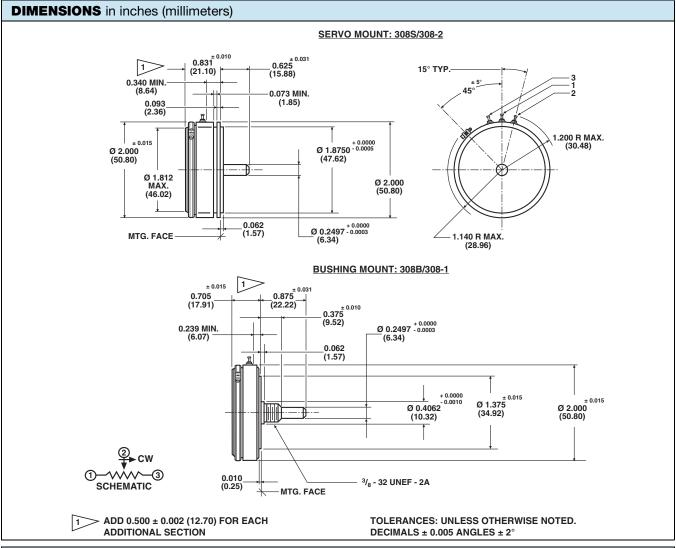
PARAMETER		
Total resistance standard range	$500~\Omega$ to $100~\text{k}\Omega$	
Tolerance	STANDARD ± 10 %	SPECIAL ± 5 %
Linearity (independent)	STANDARD ± 0.25 %	SPECIAL ± 0.05 %
Electrical angle	350	° ± 2°
Power rating Section 1 Additional sections	2.0 W at 70 °C ambient derated to zero at 125 °C (400 V _{DC} maximum) 75 % of the rating of section 1	
Output smoothness	0.1 % r	naximum
Insulation resistance	1000 MΩ min	imum, 500 V _{DC}
Insulation resistance Dielectric strength		imum, 500 V _{DC} _{MS} , 60 Hz
	1000 V _R	. 50
Dielectric strength	1000 V _R Extra taps ava	_{MS} , 60 Hz





Revision: 27-Mar-15 1 Document Number: 57058





MECHANICAL SPECIFICATIONS		
PARAMETER		
Rotation	360° (continuous)	
Bearing type Servo mount: Bushing mount:	Ball bearing Sleeve bearing	
Ganging	6 sections maximum. Terminal alignment, added sections, within $\pm~10^\circ$ of section 1 terminals	
Torque (maximums) Mounting Servo, 1 section Bushing, 1 section Each additional section	STARTING 1.0 oz in (72.00 g - cm) 1.7 oz in (122.40 g - cm) 0.6 oz in (43.20 g - cm)	RUNNING 0.5 oz in (36.00 g - cm) 1.0 oz in (72.00 g - cm) 0.4 oz in (28.80 g - cm)
Runouts (maximums) Shaft (TIR/in) Pilot dia. (TIR) Lateral (TIR) Shaft end Play Shaft Radial play	SERVO 0.002" (0.05 cm) 0.002" (0.05 cm) 0.003" (0.08 cm) 0.005" (0.13 cm) 0.002" (0.05 cm)	BUSHING 0.002" (0.05 cm) 0.002" (0.05 cm) 0.005" (0.13 cm) 0.005" (0.13 cm) 0.003" (0.08 cm)
Moment of inertia	2.0 g - cm ² per section maximum	
Weight Single section Each additional section	4.0 oz. (127.57 g) 1.2 oz. (34.02 g)	

Revision: 27-Mar-15 2 Document Number: 57058



www.vishay.com

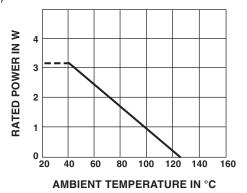
Vishay Spectrol

MATERIAL SPECIFICATIONS		
Housing and lids	Aluminum, anodized	
Shaft and clamp rings	Stainless steel, non-magnetic non-passivated	
Terminals	Brass, gold plated for solderability	
Bushing mount hardware Lockwasher internal tooth: Panel nut:	Steel, nickel plated Brass, nickel plated	

MARKING		
Unit identification	Units shall be marked with Spectrol name, model no, and data code, and on each section, resistance, resistance tolerance, linearity and terminal identification. Example of a marking for a standard part: 308-21503	

POWER RATING CHART

(Ratings for cup No. 1. Additional cups 75 % of values shown)



ENVIRONMENTAL SPECIFICATIONS		
Vibration	15 g thru 2000 Hz	
Shock	50 g	
Salt spray	96 h	
Rotational life	Servo: 20 million shaft revolutions Bushing: 5 million shaft revolutions	
Load life	900 h	
Temperature range	-55 °C to +125 °C	

Note

 Nothing stated herein shall be construed as a guarantee of quality or durability.

RESISITANCE ELEMENT DATA		
RESISTANCE VALUES (Ω)	MAXIMUM VOLTAGE APPLICABLE (V)	
500	32	
1K	45	
2K	71	
5K	100	
10K	141	
20K	224	
50K	316	
100K	350 ⁽¹⁾	

Note

(1) Maximum voltage allowable

Legal Disclaimer Notice



Vishay

Disclaimer

ALL PRODUCT, PRODUCT SPECIFICATIONS AND DATA ARE SUBJECT TO CHANGE WITHOUT NOTICE TO IMPROVE RELIABILITY, FUNCTION OR DESIGN OR OTHERWISE.

Vishay Intertechnology, Inc., its affiliates, agents, and employees, and all persons acting on its or their behalf (collectively, "Vishay"), disclaim any and all liability for any errors, inaccuracies or incompleteness contained in any datasheet or in any other disclosure relating to any product.

Vishay makes no warranty, representation or guarantee regarding the suitability of the products for any particular purpose or the continuing production of any product. To the maximum extent permitted by applicable law, Vishay disclaims (i) any and all liability arising out of the application or use of any product, (ii) any and all liability, including without limitation special, consequential or incidental damages, and (iii) any and all implied warranties, including warranties of fitness for particular purpose, non-infringement and merchantability.

Statements regarding the suitability of products for certain types of applications are based on Vishay's knowledge of typical requirements that are often placed on Vishay products in generic applications. Such statements are not binding statements about the suitability of products for a particular application. It is the customer's responsibility to validate that a particular product with the properties described in the product specification is suitable for use in a particular application. Parameters provided in datasheets and / or specifications may vary in different applications and performance may vary over time. All operating parameters, including typical parameters, must be validated for each customer application by the customer's technical experts. Product specifications do not expand or otherwise modify Vishay's terms and conditions of purchase, including but not limited to the warranty expressed therein.

Hyperlinks included in this datasheet may direct users to third-party websites. These links are provided as a convenience and for informational purposes only. Inclusion of these hyperlinks does not constitute an endorsement or an approval by Vishay of any of the products, services or opinions of the corporation, organization or individual associated with the third-party website. Vishay disclaims any and all liability and bears no responsibility for the accuracy, legality or content of the third-party website or for that of subsequent links.

Except as expressly indicated in writing, Vishay products are not designed for use in medical, life-saving, or life-sustaining applications or for any other application in which the failure of the Vishay product could result in personal injury or death. Customers using or selling Vishay products not expressly indicated for use in such applications do so at their own risk. Please contact authorized Vishay personnel to obtain written terms and conditions regarding products designed for such applications.

No license, express or implied, by estoppel or otherwise, to any intellectual property rights is granted by this document or by any conduct of Vishay. Product names and markings noted herein may be trademarks of their respective owners.