COMPLIANT



3/8" Square Multi-Turn Fully Sealed Container Cermet Trimmer



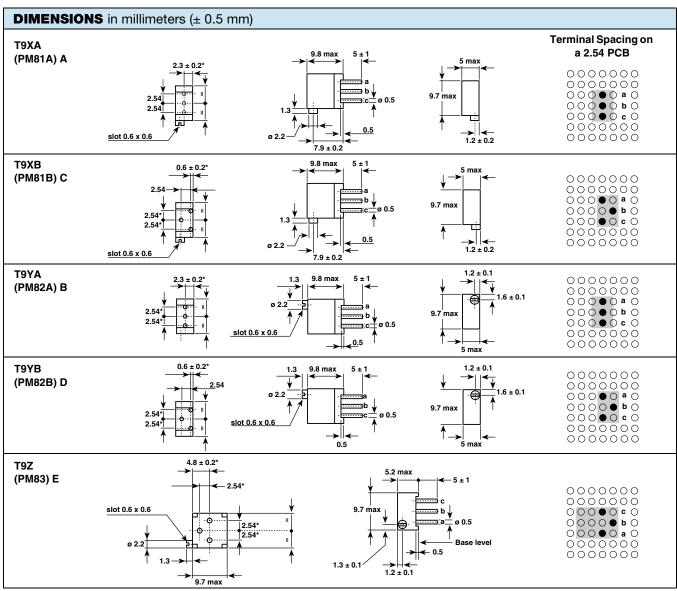
DESIGN SUPPORT TOOLS

click logo to get started



FEATURES

- · Military and professional grade
- 0.5 W at 70 °C
- Product qualification according to CECC 41101-004 (A, B, C, D, E)
- Tests according to CECC 41000 or IEC 60393-1
- GAM T1
- · Fully sealed
- Operating temperature range -55 °C to +155 °C
- Wide ohmic range from 10 Ω to 2.2 M Ω
- Material categorization: for definitions of compliance please see <u>www.vishay.com/doc?99912</u>



Note

(1) To be measured at base level

Revision: 26-Jan-18 Document Number: 51025



Vishay Sfernice

ELECTRICAL SPECIFICATIONS			
Resistive element	Cermet		
Electrical travel	21 turns ± 2		
Resistance range	10 Ω to 2.2 M Ω		
Standard series E3	1 - 2.2 - 4.7 and on request 1 - 2 - 5		
Tolerance Standard	10 %		
On request	5 %		
Linear	0.5 W at +70 °C		
Power rating	0.5 N I I I I I I I I I I I I I I I I I I		
Circuit diagram	$ \begin{array}{c} a \\ \bigcirc \longrightarrow \bigvee \bigvee \bigvee \bigvee \bigcirc \bigcirc \\ (1) \\ b \\ \bigcirc \longrightarrow cw \\ (2) \end{array} $		
Temperature coefficient	See Standard Resistance Element table		
Limiting element voltage (linear law)	250 V		
Contact resistance variation	2 % Rn or 2 Ω		
End resistance (typical)	1 Ω		
Dielectric strength (RMS)	1000 V		
Insulation resistance (500 V _{DC})	$10^6\mathrm{M}\Omega$		

MECHANICAL SPECIFICATIONS		
Mechanical travel	23 turns ± 5	
Operating torque (max. Ncm)	1.5	
End stop torque	Clutch action	
Net weight	Approx. 0.82 g	
Wiper (actual travel)	Positioned at approx. 50 %	
Terminals	Pure Sn (code e3)	

ENVIRONMENTAL SPECIFICATIONS	
Temperature range	-55 °C to +155 °C
Climatic category	55/125/56
Sealing	Fully sealed - IP67

Vishay Sfernice

PERFORM	PERFORMANCES					
	CECC 41100 REQUIREMENTS		IENTS	S TYPICAL VALUES AND DRIFTS		
TESTS	CONDITIONS	∆R _T /R _T (%)	$\Delta R_{1-2}/R_{1-2}$ (%)	∆R _T /R _T (%)	$\Delta R_{1-2}/R_{1-2}$ (%)	
Climatic sequence	Phase A dry heat 125 °C Phase B damp heat Phase C cold -55 °C Phase D damp heat 5 cycles	± 2 %	± 3 %	± 0.5 %	± 1 %	
Long term damp heat	56 days 40 °C, 93 % RH	± 2 % Dielectric strength: 700 V Insulation resistance: > 100 MΩ	± 3 %	\pm 0.5 % Dielectric strength: 1000 V Insulation resistance: > 10^4 M Ω	± 1 %	
Rotational life	200 cycles	± 2 % Contact res. variation: < 3 % Rn	-	± 2 % Contact res. variation: < 1 % Rn	-	
Load life	1000 h at rated power 90'/30' - ambient temp. 70 °C	± 2 % Contact res. variation: < 3 % Rn	± 3 %	± 1 % Contact res. variation: < 1 % Rn	± 2 %	
Rapid temp. change	5 cycles -55 °C to +125 °C	± 1.5 %	ΔV ₁₋₂ /V ₁₋₃ ± 1 %	± 0.5 %	$\Delta V_{1-2}/V_{1-3}$ < ± 1 %	
Shock	50 g at 11 ms 3 successive shocks in 3 directions	3 successive shocks ± 1 %		± 0.1 %	± 0.2 %	
Vibration	10 Hz to 55 Hz 0.75 mm or 10 g during 6 h	or 10 g ± 1 %		± 0.1 %	ΔV ₁₋₂ /V ₁₋₃ < ± 0.2 %	

Note

· Nothing stated herein shall be construed as a guarantee of quality or durability

STANDAR	STANDARD RESISTANCE ELEMENT DATA				
STANDARD		TYPICAL			
RESISTANCE VALUES	MAX. POWER AT 70 °C	MAX. WORKING VOLTAGE	MAX. CUR. THROUGH WIPER	TCR -55 °C TO +125 °C	
Ω	W	V	mA	ppm/°C	
10	0.5	2.2	224		
22	0.5	3.3	150		
47	0.5	4.8	103		
100	0.5	7	70		
220	0.5	10.5	47		
470	0.5	15.3	32		
1K	0.5	22.4	22		
2.2K	0.5	33.2	15		
4.7K	0.5	48.5	10	± 100	
10K	0.5	70.7	7		
22K	0.5	105	4.8		
47K	0.5	153	3.2		
100K	0.5	224	2.2		
220K	0.28	250	1.1		
470K	0.13	250	0.53		
1M	0.06	250	0.25		
2.2M	0.028	250	0.11		

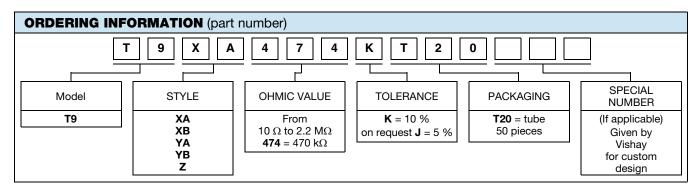
MARKING
Vishay trademark
Model
• Style
• Ohmic value (in Ω , $k\Omega$, $M\Omega$)
Tolerance (in %)
Manufacturing date
Marking of terminal 3

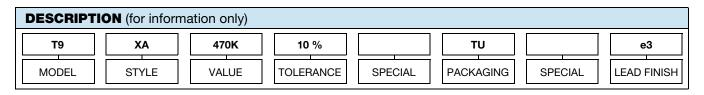
PACKAGING

• In tube of 50 pieces code T20 (TU50)



Vishay Sfernice





RELATED DOCUMENTS	
APPLICATION NOTES	
Potentiometers and Trimmers	www.vishay.com/doc?51001
Guidelines for Vishay Sfernice Resistive and Inductive Components	www.vishay.com/doc?52029

Legal Disclaimer Notice



Vishay

Disclaimer

ALL PRODUCT, PRODUCT SPECIFICATIONS AND DATA ARE SUBJECT TO CHANGE WITHOUT NOTICE TO IMPROVE RELIABILITY, FUNCTION OR DESIGN OR OTHERWISE.

Vishay Intertechnology, Inc., its affiliates, agents, and employees, and all persons acting on its or their behalf (collectively, "Vishay"), disclaim any and all liability for any errors, inaccuracies or incompleteness contained in any datasheet or in any other disclosure relating to any product.

Vishay makes no warranty, representation or guarantee regarding the suitability of the products for any particular purpose or the continuing production of any product. To the maximum extent permitted by applicable law, Vishay disclaims (i) any and all liability arising out of the application or use of any product, (ii) any and all liability, including without limitation special, consequential or incidental damages, and (iii) any and all implied warranties, including warranties of fitness for particular purpose, non-infringement and merchantability.

Statements regarding the suitability of products for certain types of applications are based on Vishay's knowledge of typical requirements that are often placed on Vishay products in generic applications. Such statements are not binding statements about the suitability of products for a particular application. It is the customer's responsibility to validate that a particular product with the properties described in the product specification is suitable for use in a particular application. Parameters provided in datasheets and / or specifications may vary in different applications and performance may vary over time. All operating parameters, including typical parameters, must be validated for each customer application by the customer's technical experts. Product specifications do not expand or otherwise modify Vishay's terms and conditions of purchase, including but not limited to the warranty expressed therein.

Hyperlinks included in this datasheet may direct users to third-party websites. These links are provided as a convenience and for informational purposes only. Inclusion of these hyperlinks does not constitute an endorsement or an approval by Vishay of any of the products, services or opinions of the corporation, organization or individual associated with the third-party website. Vishay disclaims any and all liability and bears no responsibility for the accuracy, legality or content of the third-party website or for that of subsequent links.

Except as expressly indicated in writing, Vishay products are not designed for use in medical, life-saving, or life-sustaining applications or for any other application in which the failure of the Vishay product could result in personal injury or death. Customers using or selling Vishay products not expressly indicated for use in such applications do so at their own risk. Please contact authorized Vishay personnel to obtain written terms and conditions regarding products designed for such applications.

No license, express or implied, by estoppel or otherwise, to any intellectual property rights is granted by this document or by any conduct of Vishay. Product names and markings noted herein may be trademarks of their respective owners.