



Fully Sealed Potentiometer Cermet or Conductive Plastic



LINKS TO ADDITIONAL RESOURCES



FEATURES

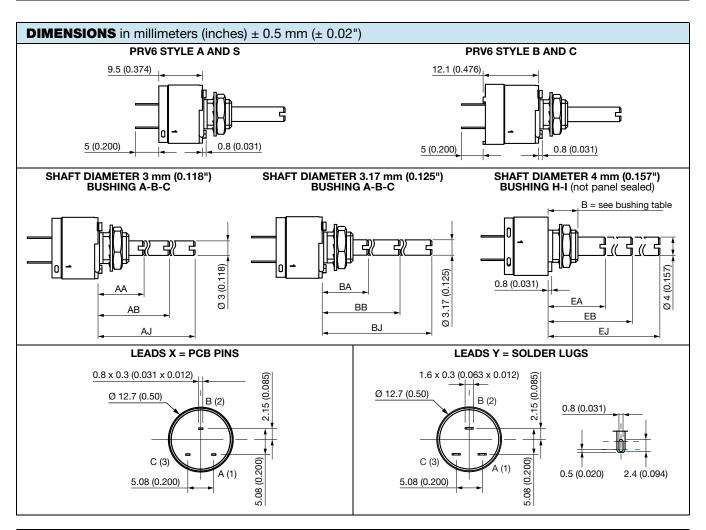




- PRV6A 0.75 W at 70 °C (conductive plastic)
- Tests according to CECC 41000 or IEC 60393-1
- RoHS COMPLIANT

- Low cost
- Fully sealed and panel sealed
- Compatible RV6 (MIL R 94)
- Mechanical endurance 50 000 cycles
- Material categorization: for definitions of compliance please see <u>www.vishay.com/doc?99912</u>

QUICK REFERENCE DATA					
Multiple module	No				
Switch module	n/a				
Detent module	n/a				
Special electrical laws	A: linear, L: logarithmic, F: reverse logarithmic				
Sealing level	IP 67				
Lifespan	50K cycles				



Revision: 12-Nov-2021 1 Document Number: 51035



Vishay Sfernice

	PRV6S, PRV6B	PRV6A, PRV6C				
Resistive element	Cermet	Conductive plastic				
Electrical travel		± 15°				
Linear taper (A)	20 Ω to 10 M Ω 1 k Ω to 1 M Ω					
Resistance range Non-linear taper (F-L)	470 Ω to 1 MΩ	470 Ω to 500 kΩ (± 20 %)				
Taper	V _s % 90 % 50 % 10 % 25° 50° 75° 15° Electrical travel 270° 15°					
	· · · · · · · · · · · · · · · · · · ·	I travel 300°				
Tolerance Standard	± 20 %	± 20 %				
On request	± 10 %, ± 5 %	± 10 % (1 kΩ to 100 kΩ)				
Circuit diagram	$ \overset{a}{\overset{\circ}{\underset{(1)}{\circ}}} - \bigvee \overset{\circ}{\underset{(2)}{\bigvee}} - \overset{\circ}{\underset{(3)}{\circ}} $					
Linear Linear	1.5 W at 70 °C	0.75 W at 70 °C				
Power rating at 70 °C Other tapers	0.75 W	0.4 W				
Power rating chart	1.50 PRV6S, PRV6B linear taper PRV6S, PRV6B non-linear taper PRV6A, PRV6C linear taper 0.4 PRV6A, PRV6C non-linear taper 0.4 0 20 40 60 70 80 100 125					
Temperature coefficient (typical)	AMBIENT TEMPERATURE IN DEGREES CELSIUS ± 150 ppm/°C ± 500 ppm/°C					
Limiting element voltage	350 V					
Contact resistance variation (CRV)	2 % or 3 Ω					
End resistance (typical)						
	1 Ω					
Dielectric strength (RMS)	1750 V _{RMS} 10 ⁶ ΜΩ					



www.vishay.com

Vishay Sfernice

MECHANICAL SPECIFICATIONS					
Mechanical travel	300° ± 5°				
Operating torque (Ncm (oz.in.))	0.5 to 2 (0.7 to 3)				
End stop torque (max. Ncm (lb.in.))	35 (3)				
Tightening torque (max. Ncm (lb.in.))	150 (13)				
Weight (g)	5 to 8 max.				

ENVIRONMENTAL SPECIFICATIONS						
	PRV6S, PRV6B	PRV6A, PRV6C				
Temperature range	-55 °C to +125 °C	-40 °C to +125 °C				
Climatic category	55/125/56 40/125/56					
Sealing	Fully sealed container; IP67 and panel sealed					

PERFORMANCES							
TESTS	CONDITIONS	TYPICAL VALUES AND DRIFTS					
12313	CONDITIONS	$\Delta R_{T}/R_{T}$ (%)	$\Delta R_{1-2}/R_{1-2}$ (%)	OTHER			
Electrical endurance	1000 h at rated power 90'/30' - temperature 70 °C	± 1 %		CRV < 3 % Rn			
Climatic sequence	Phase A dry heat 100 °C Phase B damp heat Phase C cold -55 °C Phase D damp heat 5 cycles	± 0.5 %	± 1 %				
Damp heat, steady state	56 days	± 0.5 %	± 1 %	Insulation resistance: > $10^4 M\Omega$			
Change of temperature	5 cycles, -55 °C to +125 °C	± 0.5 %					
Mechanical endurance	50 000 cycles	± 3 %		CRV < 2 % Rn			
Shock	50 g at 11 ms 3 successive shocks in 3 directions	± 0.1 %	± 0.2 %				
Vibration	10 Hz to 55 Hz 0.75 mm or 10 <i>g</i> during 6 h	± 0.1 %	± 0.2 %				

Note

• Nothing stated herein shall be construed as a guarantee of quality or durability

STANDARD RESISTANCE ELEMENT DATA								
STANDARD	PRV6S	AND PRV6B WITH L	INEAR TAPER	PRV6S AND PRV6B WITH NON-LINEAR TAPER				
RESISTANCE VALUES	MAX. POWER AT 70 °C			MAX. POWER AT 70 °C	MAX. WORKING VOLTAGE	MAX. WIPER CURRENT		
Ω	W	V	mA	W	V	mA		
20	1.5	5.48	274					
50	1.5	8.66	173					
100	1.5	12.2	122					
200	1.5	17.3	87					
500	1.5	27.4	55	0.75	19.4	39		
1K	1.5	38.7	38.7	0.75	27.3	27.4		
2K	1.5	54.8	27.4	0.75	38.2	19.3		
5K	1.5	86.6	17.3	0.75	61.2	12.2		
10K	1.5	122.5	12.2	0.75	87	8.7		
20K	1.5	173	8.26	0.75	122	6.1		
50K	1.5	274	5.65	0.75	194	3.9		
100K	1.22	350	3.5	0.75	273	2.74		
220K	0.61	350	1.75	0.61	350	1.75		
500K	0.25	350	0.70	0.25	350	0.7		
1M	0.12	350	0.35	0.12	350	0.35		
2M	0.06	350	0.17					
5M	0.025	350	0.070					
10M	0.012	350	0.035					



Vishay Sfernice

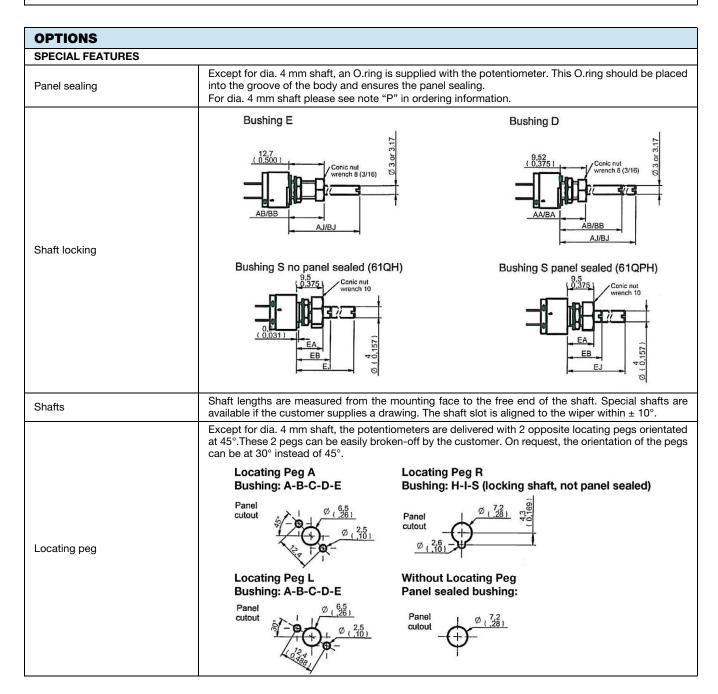
MARKING

- · Vishay trademark
- Part number
- Manufacturing date code
- Terminal: 1

PACKAGING

• Box of 15, 20, 25, or 50 pieces, code B12, B15, B17, or B25, depending of body and shaft construction

Hardware: nuts, washer, and O-ring are separately supplied (not mounted on the potentiometer), in a small bag placed in the packaging.





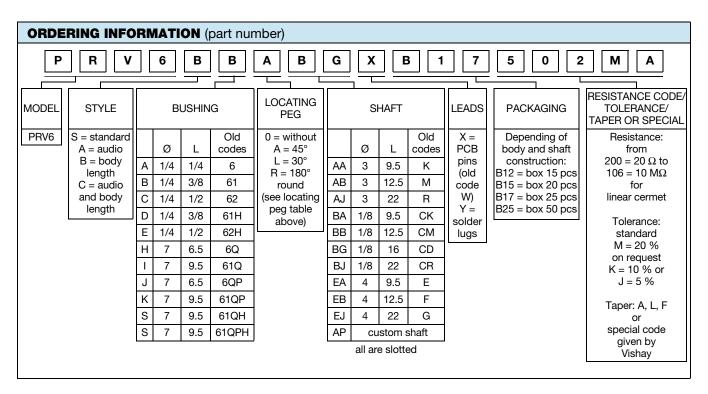
www.vishay.com

Vishay Sfernice

LOCATING PEG CODE								
BUSHING	OLD CODE	Α	L	R	0			
A	6	х	х		x ⁽¹⁾			
В	61	х	х		x ⁽¹⁾			
С	62	х	х		x ⁽¹⁾			
D	61H	х	х		x ⁽¹⁾			
E	62H	х	х		x ⁽¹⁾			
Н	6Q			Х				
I	61Q			Х				
J	6QP				х			
K	61QP				Х			
S	61QH			Х				
S	61QPH				X			

Note

⁽¹⁾ Not standard, special manufacturing



PART	PART NUMBER DESCRIPTION (for information only using old codes)												
PRV	S	61	W	CD	5K	20 %	Α		ВО				e3
MODEL	BUSHING	LEADS	SPECIAL	SHAFT	VALUE	TOLERANCE	TAPER	SPECIAL	PACKAGING	SPECIAL	AP Nº	SPECIAL	LEAD FINISH

RELATED DOCUMENTS	
APPLICATION NOTES	
Potentiometers and Trimmers	www.vishay.com/doc?51001
Guidelines for Vishay Sfernice Resistive and Inductive Components	www.vishay.com/doc?52029

Legal Disclaimer Notice



Vishay

Disclaimer

ALL PRODUCT, PRODUCT SPECIFICATIONS AND DATA ARE SUBJECT TO CHANGE WITHOUT NOTICE TO IMPROVE RELIABILITY, FUNCTION OR DESIGN OR OTHERWISE.

Vishay Intertechnology, Inc., its affiliates, agents, and employees, and all persons acting on its or their behalf (collectively, "Vishay"), disclaim any and all liability for any errors, inaccuracies or incompleteness contained in any datasheet or in any other disclosure relating to any product.

Vishay makes no warranty, representation or guarantee regarding the suitability of the products for any particular purpose or the continuing production of any product. To the maximum extent permitted by applicable law, Vishay disclaims (i) any and all liability arising out of the application or use of any product, (ii) any and all liability, including without limitation special, consequential or incidental damages, and (iii) any and all implied warranties, including warranties of fitness for particular purpose, non-infringement and merchantability.

Statements regarding the suitability of products for certain types of applications are based on Vishay's knowledge of typical requirements that are often placed on Vishay products in generic applications. Such statements are not binding statements about the suitability of products for a particular application. It is the customer's responsibility to validate that a particular product with the properties described in the product specification is suitable for use in a particular application. Parameters provided in datasheets and / or specifications may vary in different applications and performance may vary over time. All operating parameters, including typical parameters, must be validated for each customer application by the customer's technical experts. Product specifications do not expand or otherwise modify Vishay's terms and conditions of purchase, including but not limited to the warranty expressed therein.

Hyperlinks included in this datasheet may direct users to third-party websites. These links are provided as a convenience and for informational purposes only. Inclusion of these hyperlinks does not constitute an endorsement or an approval by Vishay of any of the products, services or opinions of the corporation, organization or individual associated with the third-party website. Vishay disclaims any and all liability and bears no responsibility for the accuracy, legality or content of the third-party website or for that of subsequent links.

Except as expressly indicated in writing, Vishay products are not designed for use in medical, life-saving, or life-sustaining applications or for any other application in which the failure of the Vishay product could result in personal injury or death. Customers using or selling Vishay products not expressly indicated for use in such applications do so at their own risk. Please contact authorized Vishay personnel to obtain written terms and conditions regarding products designed for such applications.

No license, express or implied, by estoppel or otherwise, to any intellectual property rights is granted by this document or by any conduct of Vishay. Product names and markings noted herein may be trademarks of their respective owners.