PTCSL03

www.vishay.com

Vishay BCcomponents

PTC Thermistors, Mini Radial Leaded for Over-Temperature Protection



QUICK REFERENCE DATA			
PARAMETER	VALUE	UNIT	
Resistance at 25 °C (R ₂₅)	20 to 120	Ω	
Nominal working temperature T _n	80 to 150	°C	
Maximum voltage	30	V	
Operating temperature range (1)	-40 to +165	°C	
Dissipation factor	5	mW/K	
Thermal time constant (still air)	6	S	
Weight	≈ 0.12	g	

Note

 $^{(1)}$ Max operating temperature range is T_n +15 °C, indicated value is for $T_n = 150 \text{ °C}$

FEATURES

- Well-defined protection temperature levels
- · Fast response time
- · Accurate resistance for ease of circuit design
- Excellent long term behavior ($\Delta T \leq 1$ °C after RoHS 1000 h at T_n + 15 °C) COMPLIANT
- Wide range of protection temperatures (80 °C to 150 °C)
- Small size and rugged
- · Coated leaded (bare pellets available)
- AEC-Q200 gualified
- · Material categorization: for definitions of compliance please see www.vishay.com/doc?99912

APPLICATIONS

Over-temperature protection and control in:

- Industrial electronics, motor drives, and lighting drivers
- · Power supplies, converters, and heat-sink
- Motor protection

DESCRIPTION

These PTC sensing thermistors consist of a medium resistivity doped barium titanate ceramic with copper clad steel wires lead (Pb)-free soldered to the Ag metalized pellet. A high temperature silicone coating covers the sensing body and has a temperature marking character.

PACKAGING

PTC thermistors are available in 500 pieces bulk packed or 2000 pieces tape on reel.

NOMINAL WORKING TEMPERATURES AND ORDERING INFORMATION			
NOMINAL WORKING TEMPERATURE	VISHAY SAP ORDERING NUMBER		
T _n (°C)	BULK	TAPE AND REEL	MARKING CODE
80	PTCSL03T081DB1E	PTCSL03T081DT1E	8
90	PTCSL03T091DB1E	PTCSL03T091DT1E	9
100	PTCSL03T101DB1E	PTCSL03T101DT1E	0
110	PTCSL03T111DB1E	PTCSL03T111DT1E	1
120	PTCSL03T121DB1E	PTCSL03T121DT1E	2
130	PTCSL03T131DB1E	PTCSL03T131DT1E	3
140	PTCSL03T141DB1E	PTCSL03T141DT1E	4
150	PTCSL03T151DB1E	PTCSL03T151DT1E	5

Note

2E pitch version in bulk or tape and reel available on request

1 For technical questions, contact: nlr@vishay.com Document Number: 29160

THIS DOCUMENT IS SUBJECT TO CHANGE WITHOUT NOTICE. THE PRODUCTS DESCRIBED HEREIN AND THIS DOCUMENT ARE SUBJECT TO SPECIFIC DISCLAIMERS, SET FORTH AT www.vishav.com/doc?91000



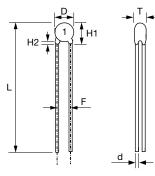
PTCSL03



Vishay BCcomponents

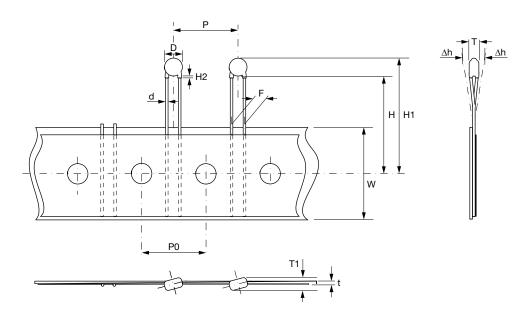
ELECTRICAL CHARACTERISTICS		
PARAMETER	VALUES	UNIT
Resistance at 25 °C	20 to 120	Ω
Maximum resistance between -20 °C and (T _n - 20) °C	250	Ω
Maximum resistance at -40 °C	300	Ω
Maximum resistance at (T _n - 5) °C	550	Ω
Minimum resistance at (T _n + 5) °C	1330	Ω
Minimum resistance at (T _n + 15) °C	4000	Ω
Maximum voltage	30	V (AC or DC)

DIMENSIONS in millimeters



COMPONENT DIMENSIONS in millimeters		
D	3.3 ± 0.4	
H1	4.7 ± 1.5	
H2	1.5 ± 1.0	
d	0.5 ± 0.05	
L	30 ± 3	
F	2.5 + 1.0 / -0.5	
Т	2.1 ± 0.3	

TAPING DATA DIMENSIONS in millimeters (based on IEC 60286-2)			
D	Body diameter	3.3 ± 0.4	
d	Lead diameter	0.5 ± 0.05	
F	Lead to lead center distance	2.5 + 0.5 / - 0.2	
Н	Component seating plane to tape-center	18.0 + 2.0	
H1	Component top to tape-center	25 max.	
Δh	Component alignment	0 ± 2	
Р	Component pitch	12.7	
Т	Total thickness	2.1 ± 0.3	
T1	Total thickness in line of tape	3.5 max.	
t	Total tape thickness	0.9 max.	



Revision: 21-Sep-2021

2 For technical questions, contact: <u>nlr@vishay.com</u>

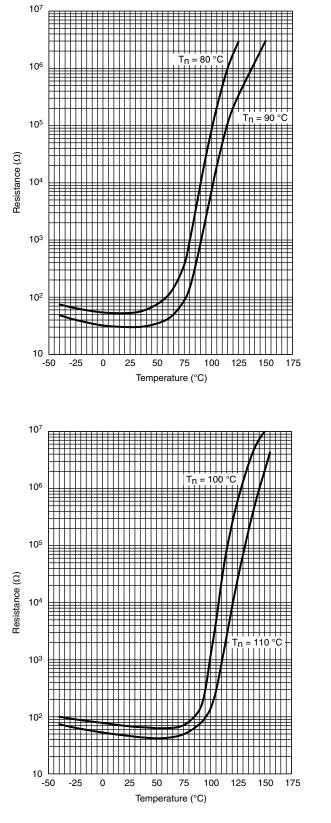
Document Number: 29160

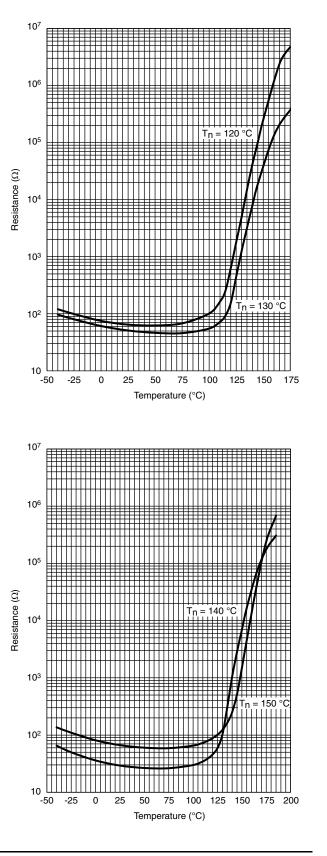
THIS DOCUMENT IS SUBJECT TO CHANGE WITHOUT NOTICE. THE PRODUCTS DESCRIBED HEREIN AND THIS DOCUMENT ARE SUBJECT TO SPECIFIC DISCLAIMERS, SET FORTH AT www.vishay.com/doc?91000



RESISTANCE VS. TEMPERATURE

Typical ($\leq 5 V_{DC}$)





Revision: 21-Sep-2021

3 For technical questions, contact: <u>nlr@vishay.com</u> Document Number: 29160

Vishay BCcomponents



Vishay

Disclaimer

ALL PRODUCT, PRODUCT SPECIFICATIONS AND DATA ARE SUBJECT TO CHANGE WITHOUT NOTICE TO IMPROVE RELIABILITY, FUNCTION OR DESIGN OR OTHERWISE.

Vishay Intertechnology, Inc., its affiliates, agents, and employees, and all persons acting on its or their behalf (collectively, "Vishay"), disclaim any and all liability for any errors, inaccuracies or incompleteness contained in any datasheet or in any other disclosure relating to any product.

Vishay makes no warranty, representation or guarantee regarding the suitability of the products for any particular purpose or the continuing production of any product. To the maximum extent permitted by applicable law, Vishay disclaims (i) any and all liability arising out of the application or use of any product, (ii) any and all liability, including without limitation special, consequential or incidental damages, and (iii) any and all implied warranties, including warranties of fitness for particular purpose, non-infringement and merchantability.

Statements regarding the suitability of products for certain types of applications are based on Vishay's knowledge of typical requirements that are often placed on Vishay products in generic applications. Such statements are not binding statements about the suitability of products for a particular application. It is the customer's responsibility to validate that a particular product with the properties described in the product specification is suitable for use in a particular application. Parameters provided in datasheets and / or specifications may vary in different applications and performance may vary over time. All operating parameters, including typical parameters, must be validated for each customer application by the customer's technical experts. Product specifications do not expand or otherwise modify Vishay's terms and conditions of purchase, including but not limited to the warranty expressed therein.

Hyperlinks included in this datasheet may direct users to third-party websites. These links are provided as a convenience and for informational purposes only. Inclusion of these hyperlinks does not constitute an endorsement or an approval by Vishay of any of the products, services or opinions of the corporation, organization or individual associated with the third-party website. Vishay disclaims any and all liability and bears no responsibility for the accuracy, legality or content of the third-party website or for that of subsequent links.

Except as expressly indicated in writing, Vishay products are not designed for use in medical, life-saving, or life-sustaining applications or for any other application in which the failure of the Vishay product could result in personal injury or death. Customers using or selling Vishay products not expressly indicated for use in such applications do so at their own risk. Please contact authorized Vishay personnel to obtain written terms and conditions regarding products designed for such applications.

No license, express or implied, by estoppel or otherwise, to any intellectual property rights is granted by this document or by any conduct of Vishay. Product names and markings noted herein may be trademarks of their respective owners.