RoHS

COMPLIANT

HALOGEN FREE


GREEN

(5-2008)



**Vishay Semiconductors** 

# High Power Infrared Emitting Diode, 940 nm, GaAIAs, MQW



## DESCRIPTION

TSAL4400 is an infrared, 940 nm emitting diode in GaAlAs, MQW technology with high radiant power molded in a blue-gray plastic package.

## **FEATURES**

- · Package type: leaded
- Package form: T-1
- Dimensions (in mm): Ø 3
- Peak wavelength: λ<sub>p</sub> = 940 nm
- High reliability
- · High radiant power
- · High radiant intensity
- Angle of half intensity:  $\varphi = \pm 25^{\circ}$
- · Low forward voltage
- Suitable for high pulse current operation
- · Good spectral matching with Si photodetectors
- Package matches with detector TEFT4300
- Material categorization: for definitions of compliance please see www.vishay.com/doc?99912

#### **APPLICATIONS**

- Infrared remote control units
- Free air transmission systems
- Infrared source for optical counters and card readers

PRODUCT SUMMARY				
COMPONENT	l <sub>e</sub> (mW/sr)	φ (deg)	λ <sub>p</sub> (nm)	t <sub>r</sub> (ns)
TSAL4400	36	± 25	940	15

#### Note

Test conditions see table "Basic Characteristics"

ORDERING INFORMATION					
ORDERING CODE	PACKAGING	REMARKS	PACKAGE FORM		
TSAL4400	Bulk	MOQ: 5000 pcs, 5000 pcs/bulk	T-1		
TSAL4400-RSZ	Ammopack	MOQ: 8000 pcs, 2000 pcs/box	T-1		

Note

MOQ: minimum order quantity

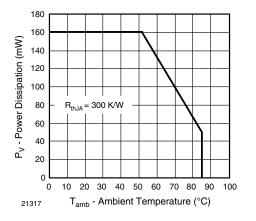
ABSOLUTE MAXIMUM RATINGS (T <sub>amb</sub> = 25 °C, unless otherwise specified)					
PARAMETER	TEST CONDITION SYMBOL		VALUE	UNIT	
Reverse voltage		V <sub>R</sub>	5	V	
Forward current		I <sub>F</sub>	100	mA	
Peak forward current	$t_p/T = 0.5, t_p = 100 \ \mu s$	I <sub>FM</sub>	200	mA	
Surge forward current	t <sub>p</sub> = 100 μs	I <sub>FSM</sub>	1.5	А	
Power dissipation		Pv	160	mW	
Junction temperature		Тj	100	°C	
Operating temperature range		T <sub>amb</sub>	-40 to +85	°C	
Storage temperature range		T <sub>stg</sub>	-40 to +100	°C	
Soldering temperature	$t \leq 5$ s, 2 mm from case	T <sub>sd</sub>	260	°C	
Thermal resistance junction / ambient	J-STD-051, leads 7 mm, soldered on PCB	R <sub>thJA</sub>	300	K/W	

Rev. 1.9, 03-Nov-16

Document Number: 81006

THIS DOCUMENT IS SUBJECT TO CHANGE WITHOUT NOTICE. THE PRODUCTS DESCRIBED HEREIN AND THIS DOCUMENT ARE SUBJECT TO SPECIFIC DISCLAIMERS, SET FORTH AT www.vishav.com/doc?91000

## **Vishay Semiconductors**



www.vishay.com

Fig. 1 - Power Dissipation Limit vs. Ambient Temperature

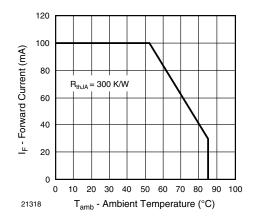


Fig. 2 - Forward Current Limit vs. Ambient Temperature

<b>BASIC CHARACTERISTICS</b> (T <sub>amb</sub> = 25 °C, unless otherwise specified)						
PARAMETER	TEST CONDITION	SYMBOL	MIN.	TYP.	MAX.	UNIT
Forward voltage	I <sub>F</sub> = 100 mA, t <sub>p</sub> = 20 ms	V <sub>F</sub>	-	1.35	1.6	V
	I <sub>F</sub> = 1 A, t <sub>p</sub> = 100 μs	V <sub>F</sub>	-	2.6	3	V
Temperature coefficient of $V_F$	I <sub>F</sub> = 1 mA	TK <sub>VF</sub>	-	-1.8	-	mV/K
Reverse current	V <sub>R</sub> = 5 V	I <sub>R</sub>	-	-	10	μA
Junction capacitance	V <sub>R</sub> = 0 V, f = 1 MHz, E = 0	Cj	-	60	-	pF
Radiant intensity	I <sub>F</sub> = 100 mA, t <sub>p</sub> = 20 ms	l <sub>e</sub>	16	36	80	mW/sr
	I <sub>F</sub> = 1 A, t <sub>p</sub> = 100 μs	l <sub>e</sub>	135	290	-	mW/sr
Radiant power	I <sub>F</sub> = 100 mA, t <sub>p</sub> = 20 ms	фе	-	40	-	mW
Temperature coefficient of $\phi_{e}$	I <sub>F</sub> = 20 mA	ΤKφ <sub>e</sub>	-	-0.6	-	%/K
Angle of half intensity		φ	-	± 25	-	deg
Peak wavelength	I <sub>F</sub> = 100 mA	λρ	-	940	-	nm
Spectral bandwidth	I <sub>F</sub> = 100 mA	Δλ	-	25	-	nm
Temperature coefficient of $\lambda_p$	I <sub>F</sub> = 100 mA	ΤΚλρ	-	0.25	-	nm/K
Rise time	I <sub>F</sub> = 100 mA	t <sub>r</sub>	-	15	-	ns
Fall time	I <sub>F</sub> = 100 mA	t <sub>f</sub>	-	15	-	ns

## BASIC CHARACTERISTICS (Tamb = 25 °C, unless otherwise specified)

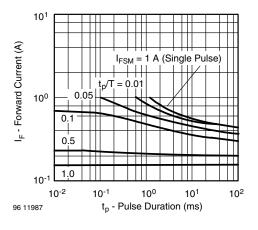


Fig. 3 - Pulse Forward Current vs. Pulse Duration

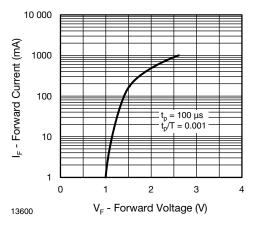


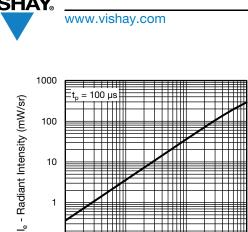
Fig. 4 - Forward Current vs. Forward Voltage

Rev. 1.9, 03-Nov-16

2 stions, contact: emittertechsup Document Number: 81006

For technical questions, contact: <u>emittertechsupport@vishay.com</u> THIS DOCUMENT IS SUBJECT TO CHANGE WITHOUT NOTICE. THE PRODUCTS DESCRIBED HEREIN AND THIS DOCUMENT ARE SUBJECT TO SPECIFIC DISCLAIMERS, SET FORTH AT <u>www.vishay.com/doc?91000</u>

## Vishay Semiconductors



1 10 100 1000 I<sub>F</sub> - Forward Current (mA)

Fig. 5 - Radiant Intensity vs. Forward Current

0.1

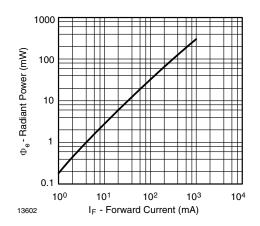


Fig. 6 - Radiant Power vs. Forward Current

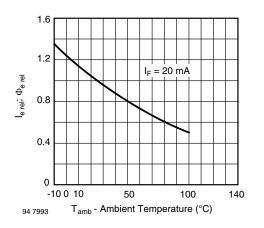


Fig. 7 - Rel. Radiant Intensity/Power vs. Ambient Temperature

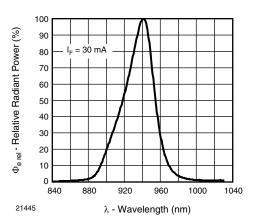


Fig. 8 - Relative Radiant Power vs. Wavelength

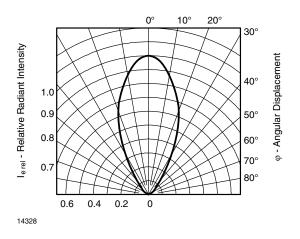


Fig. 9 - Relative Radiant Intensity vs. Angular Displacement

Rev. 1.9, 03-Nov-16

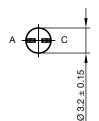
3

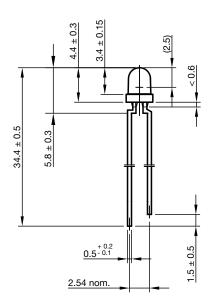
For technical questions, contact: <u>emittertechsupport@vishay.com</u> THIS DOCUMENT IS SUBJECT TO CHANGE WITHOUT NOTICE. THE PRODUCTS DESCRIBED HEREIN AND THIS DOCUMENT ARE SUBJECT TO SPECIFIC DISCLAIMERS, SET FORTH AT <u>www.vishay.com/doc?91000</u>

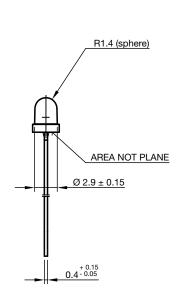
Vishay Semiconductors



### **PACKAGE DIMENSIONS** in millimeters









technical drawings according to DIN specifications

Drawing-No.: 6.544-5255.01-4 Issue: 9; 28.07.14

For technical questions, contact: <u>emittertechsupport@vishay.com</u> THIS DOCUMENT IS SUBJECT TO CHANGE WITHOUT NOTICE. THE PRODUCTS DESCRIBED HEREIN AND THIS DOCUMENT ARE SUBJECT TO SPECIFIC DISCLAIMERS, SET FORTH AT <u>www.vishay.com/doc?91000</u>



Vishay

# Disclaimer

ALL PRODUCT, PRODUCT SPECIFICATIONS AND DATA ARE SUBJECT TO CHANGE WITHOUT NOTICE TO IMPROVE RELIABILITY, FUNCTION OR DESIGN OR OTHERWISE.

Vishay Intertechnology, Inc., its affiliates, agents, and employees, and all persons acting on its or their behalf (collectively, "Vishay"), disclaim any and all liability for any errors, inaccuracies or incompleteness contained in any datasheet or in any other disclosure relating to any product.

Vishay makes no warranty, representation or guarantee regarding the suitability of the products for any particular purpose or the continuing production of any product. To the maximum extent permitted by applicable law, Vishay disclaims (i) any and all liability arising out of the application or use of any product, (ii) any and all liability, including without limitation special, consequential or incidental damages, and (iii) any and all implied warranties, including warranties of fitness for particular purpose, non-infringement and merchantability.

Statements regarding the suitability of products for certain types of applications are based on Vishay's knowledge of typical requirements that are often placed on Vishay products in generic applications. Such statements are not binding statements about the suitability of products for a particular application. It is the customer's responsibility to validate that a particular product with the properties described in the product specification is suitable for use in a particular application. Parameters provided in datasheets and / or specifications may vary in different applications and performance may vary over time. All operating parameters, including typical parameters, must be validated for each customer application by the customer's technical experts. Product specifications do not expand or otherwise modify Vishay's terms and conditions of purchase, including but not limited to the warranty expressed therein.

Hyperlinks included in this datasheet may direct users to third-party websites. These links are provided as a convenience and for informational purposes only. Inclusion of these hyperlinks does not constitute an endorsement or an approval by Vishay of any of the products, services or opinions of the corporation, organization or individual associated with the third-party website. Vishay disclaims any and all liability and bears no responsibility for the accuracy, legality or content of the third-party website or for that of subsequent links.

Except as expressly indicated in writing, Vishay products are not designed for use in medical, life-saving, or life-sustaining applications or for any other application in which the failure of the Vishay product could result in personal injury or death. Customers using or selling Vishay products not expressly indicated for use in such applications do so at their own risk. Please contact authorized Vishay personnel to obtain written terms and conditions regarding products designed for such applications.

No license, express or implied, by estoppel or otherwise, to any intellectual property rights is granted by this document or by any conduct of Vishay. Product names and markings noted herein may be trademarks of their respective owners.