

**Vishay Semiconductors** 

RoHS

COMPLIANT

# Small Signal Schottky Diodes

### FEATURES

- Integrated protection ring against static discharge
- Low capacitance
- Low leakage current
- Low forward voltage drop
- Material categorization: for definitions of compliance please see <u>www.vishay.com/doc?99912</u>

#### **APPLICATIONS**

- HF-detector
- Protection circuit
- Diode for low currents with a low supply voltage
- Small battery charger
- Power supplies
- DC/DC converter for notebooks

PARTS TABLE						
PART	TYPE DIFFERENTIATION	ORDERING CODE	CIRCUIT CONFIGURATION	REMARKS		
LS101A	$V_R = 60 \text{ V}, V_F \text{ at } I_F = 1 \text{ mA max. } 410 \text{ mV}$	LS101A-GS18 or LS101A-GS08	Single	Tape and reel		
LS101B	$V_R = 50 \text{ V}, V_F \text{ at } I_F = 1 \text{ mA max}. 400 \text{ mV}$	LS101B-GS18 or LS101B-GS08	Single	Tape and reel		
LS101C	$V_R = 40 \text{ V}, \text{ V}_F \text{ at I}_F = 1 \text{ mA max. } 390 \text{ mV}$	LS101C-GS18 or LS101C-GS08	Single	Tape and reel		

<b>ABSOLUTE MAXIMUM RATINGS</b> ( $T_{amb} = 25 \text{ °C}$ , unless otherwise specified)						
PARAMETER	TEST CONDITION	PART	SYMBOL	VALUE	UNIT	
		LS101A	V <sub>R</sub>	60	V	
Reverse voltage		LS101B	V <sub>R</sub>	50	V	
		LS101C	V <sub>R</sub>	40	V	
Peak forward surge current	t <sub>p</sub> = 10 μs		I <sub>FSM</sub>	2	А	
Repetitive peak forward current			I <sub>FRM</sub>	150	mA	
Forward continuous current			I <sub>F</sub>	30	mA	

THERMAL CHARACTERISTICS (T <sub>amb</sub> = 25 °C, unless otherwise specified)						
PARAMETER	TEST CONDITION	SYMBOL	VALUE	UNIT		
Thermal resistance junction to ambient air	On PC board 50 mm x 50 mm x 1.6 mm	R <sub>thJA</sub>	320	K/W		
Junction temperature		Тj	125	°C		
Storage temperature range		T <sub>stg</sub>	-65 to +150	°C		

Rev. 1.8, 16-Nov-2021

For technical questions within your region: <u>DiodesAmericas@vishay.com</u>, <u>DiodesAsia@vishay.com</u>, <u>DiodesEurope@vishay.com</u> THIS DOCUMENT IS SUBJECT TO CHANGE WITHOUT NOTICE. THE PRODUCTS DESCRIBED HEREIN AND THIS DOCUMENT ARE SUBJECT TO SPECIFIC DISCLAIMERS, SET FORTH AT <u>www.vishay.com/doc?91000</u>

1



#### LINKS TO ADDITIONAL RESOURCES

www.vishay.com



**ISHAY** 

#### **MECHANICAL DATA**

Case: QuadroMELF (SOD-80) Weight: approx. 34 mg

Cathode band color: black

#### Packaging codes/options:

GS18/10K per 13" reel (8 mm tape), 10K/box GS08/2.5K per 7" reel (8 mm tape), 12.5K/box

Document Number: 85628



www.vishay.com

/ISHAY

### **Vishay Semiconductors**

ELECTRICAL CHARACTERISTICS (T <sub>amb</sub> = 25 °C, unless otherwise specified)							
PARAMETER	TEST CONDITION	SYMBOL	SYMBOL	MIN.	TYP.	MAX.	UNIT
	I <sub>R</sub> = 10 μA	LS101A	V <sub>(BR)</sub>	60			V
Reverse breakdown voltage		LS101B	V <sub>(BR)</sub>	50			V
		LS101C	V <sub>(BR)</sub>	40			V
	V <sub>R</sub> = 50 V	LS101A	I <sub>R</sub>			200	nA
Leakage current	V <sub>R</sub> = 40 V	LS101B	I <sub>R</sub>			200	nA
	V <sub>R</sub> = 30 V	LS101C	I <sub>R</sub>			200	nA
	I <sub>F</sub> = 1 mA	LS101A	V <sub>F</sub>			410	mV
		LS101B	V <sub>F</sub>			400	mV
Forward voltage drop		LS101C	V <sub>F</sub>			390	mV
r of ward voltage drop		LS101A	V <sub>F</sub>			1000	mV
	I <sub>F</sub> = 15 mA	LS101B	V <sub>F</sub>			950	mV
		LS101C	V <sub>F</sub>			900	mV
	V <sub>R</sub> = 0 V, f = 1 MHz	LS101A	CD			2	pF
Diode capacitance		LS101B	CD			2.1	pF
		LS101C	CD			2.2	pF

TYPICAL CHARACTERISTICS (T<sub>amb</sub> = 25 °C, unless otherwise specified)

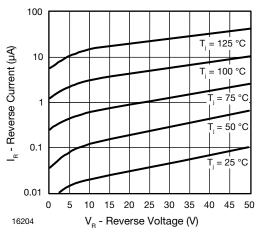


Fig. 1 - Reverse Current vs. Reverse Voltage

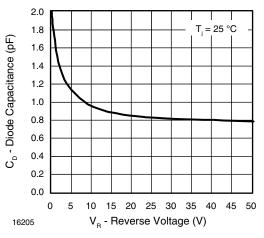
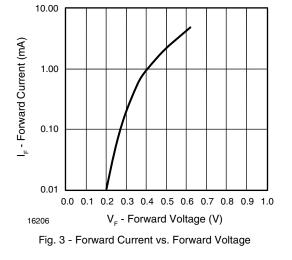


Fig. 2 - Diode Capacitance vs. Reverse Voltage

Rev. 1.8, 16-Nov-2021



2

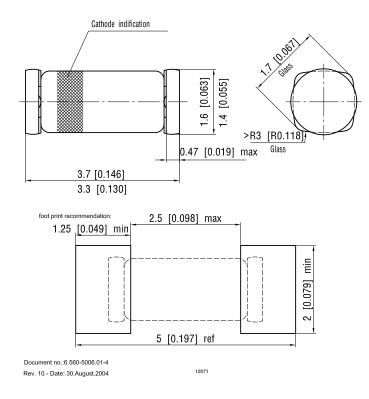
Document Number: 85628

For technical questions within your region: <u>DiodesAmericas@vishay.com</u>, <u>DiodesAsia@vishay.com</u>, <u>DiodesEurope@vishay.com</u> THIS DOCUMENT IS SUBJECT TO CHANGE WITHOUT NOTICE. THE PRODUCTS DESCRIBED HEREIN AND THIS DOCUMENT ARE SUBJECT TO SPECIFIC DISCLAIMERS, SET FORTH AT <u>www.vishay.com/doc?91000</u>



**Vishay Semiconductors** 

#### PACKAGE DIMENSIONS in millimeters (inches): QuadroMELF (SOD-80)



Downloaded from Arrow.com.





www.vishay.com

Vishay

## Disclaimer

ALL PRODUCT, PRODUCT SPECIFICATIONS AND DATA ARE SUBJECT TO CHANGE WITHOUT NOTICE TO IMPROVE RELIABILITY, FUNCTION OR DESIGN OR OTHERWISE.

Vishay Intertechnology, Inc., its affiliates, agents, and employees, and all persons acting on its or their behalf (collectively, "Vishay"), disclaim any and all liability for any errors, inaccuracies or incompleteness contained in any datasheet or in any other disclosure relating to any product.

Vishay makes no warranty, representation or guarantee regarding the suitability of the products for any particular purpose or the continuing production of any product. To the maximum extent permitted by applicable law, Vishay disclaims (i) any and all liability arising out of the application or use of any product, (ii) any and all liability, including without limitation special, consequential or incidental damages, and (iii) any and all implied warranties, including warranties of fitness for particular purpose, non-infringement and merchantability.

Statements regarding the suitability of products for certain types of applications are based on Vishay's knowledge of typical requirements that are often placed on Vishay products in generic applications. Such statements are not binding statements about the suitability of products for a particular application. It is the customer's responsibility to validate that a particular product with the properties described in the product specification is suitable for use in a particular application. Parameters provided in datasheets and / or specifications may vary in different applications and performance may vary over time. All operating parameters, including typical parameters, must be validated for each customer application by the customer's technical experts. Product specifications do not expand or otherwise modify Vishay's terms and conditions of purchase, including but not limited to the warranty expressed therein.

Hyperlinks included in this datasheet may direct users to third-party websites. These links are provided as a convenience and for informational purposes only. Inclusion of these hyperlinks does not constitute an endorsement or an approval by Vishay of any of the products, services or opinions of the corporation, organization or individual associated with the third-party website. Vishay disclaims any and all liability and bears no responsibility for the accuracy, legality or content of the third-party website or for that of subsequent links.

Except as expressly indicated in writing, Vishay products are not designed for use in medical, life-saving, or life-sustaining applications or for any other application in which the failure of the Vishay product could result in personal injury or death. Customers using or selling Vishay products not expressly indicated for use in such applications do so at their own risk. Please contact authorized Vishay personnel to obtain written terms and conditions regarding products designed for such applications.

No license, express or implied, by estoppel or otherwise, to any intellectual property rights is granted by this document or by any conduct of Vishay. Product names and markings noted herein may be trademarks of their respective owners.