Vishay General Semiconductor

Surface-Mount Ultrafast Plastic Rectifier



www.vishay.com

SMA (DO-214AC)

Cathode O Anode

LINKS TO ADDITIONAL RESOURCES



SHAY

PRIMARY CHARACTERISTICS					
I _{F(AV)}	1.0 A				
V _{RRM}	100 V, 150 V, 200 V				
I _{FSM}	30 A				
t _{rr}	15 ns				
V _F at I _F = 1.0 A	0.76 V				
T _J max.	150 °C				
Package	SMA (DO-214AC)				
Circuit configuration	Single				

FEATURES

- Oxide planar chip junction
- Ultrafast recovery time
- Low forward voltage, low power losses
- High forward surge capability
- Meets MSL level 1, per J-STD-020, LF maximum peak of 260 °C
- Material categorization: for definitions of compliance please see <u>www.vishay.com/doc?99912</u>

TYPICAL APPLICATIONS

For use in low voltage, high frequency rectifier of switching power supplies, freewheeling diodes, DC/DC converters or polarity protection application.

MECHANICAL DATA

Case: SMA (DO-214AC) Molding compound meets UL 94 V-0 flammability rating Base P/N-E3 - RoHS-compliant, commercial grade Base P/N-M3 - halogen-free, RoHS-compliant, and commercial grade

Terminals: matte tin plated leads, solderable per J-STD-002 and JESD 22-B102

E3 and M3 suffix meets JESD 201 class 2 whisker test

Polarity: color band denotes cathode end

MAXIMUM RATINGS ($T_A = 25 \text{ °C}$ unless otherwise noted)						
PARAMETER	SYMBOL	U1B	U1C	U1D	UNIT	
Device marking code		U1B	U1C	U1D		
Maximum repetitive peak reverse voltage	V _{RRM}	100	150	200	V	
Maximum average forward rectified current (fig. 1)	I _{F(AV)}	1.0			A	
Peak forward surge current 8.3 ms single half sine-wave superimposed on rated load	I _{FSM}	30			A	
Operating junction and storage temperature range	T _J , T _{STG}	-55 to +150			°C	

Revision: 09-Apr-2020

Document Number: 89400

For technical questions within your region: <u>DiodesAmericas@vishay.com</u>, <u>DiodesAsia@vishay.com</u>, <u>DiodesEurope@vishay.com</u> THIS DOCUMENT IS SUBJECT TO CHANGE WITHOUT NOTICE. THE PRODUCTS DESCRIBED HEREIN AND THIS DOCUMENT ARE SUBJECT TO SPECIFIC DISCLAIMERS, SET FORTH AT <u>www.vishay.com/doc?91000</u>

1





www.vishay.com

Vishay General Semiconductor

ELECTRICAL CHARACTERISTICS ($T_A = 25 \text{ °C}$ unless otherwise noted)						
PARAMETER	TEST CONDITIONS		SYMBOL	TYP.	MAX.	UNIT
Instantaneous forward voltage	I _F = 0.6 A	T _A = 25 °C	V _F ⁽¹⁾	0.82	0.87	V
	I _F = 1.0 A	$I_{A} = 25$ C		0.87	0.92	
	I _F = 0.6 A	T 100 %O		0.71	0.78	
	I _F = 1.0 A	T _A = 100 °C		0.76	0.84	
Reverse current	Rated V _R	T _A = 25 °C	I _R ⁽²⁾	-	5.0	μA
		T _A = 100 °C		55	100	
Reverse recovery time	$I_F = 0.5 \text{ A}, I_R = 1.0 \text{ A}, I_{rr} = 0.25 \text{ A}$	T _A = 25 °C	t _{rr}	-	15	ns
	$ I_F = 0.6 \text{ A, } dI/dt = 50 \text{ A}/\mu\text{s}, \\ V_R = 30 \text{ V, } I_{rr} = 0.1 I_{RM} $	T _A = 25 °C		24	-	
		T _A = 100 °C		29	-	
Storage charge	$ I_F = 0.6 \text{ A, } dI/dt = 50 \text{ A/}\mu\text{s,} \\ V_R = 30 \text{ V, } I_{rr} = 0.1 I_{RM} $	T _A = 25 °C	Q _{rr}	7	-	nC
		T _A = 100 °C		13	-	
Typical junction capacitance	4.0 V, 1 MHz		CJ	6.8	-	pF

Notes

 $^{(1)}$ Pulse test: 300 μs pulse width, 1 % duty cycle

⁽²⁾ Pulse test: Pulse width \leq 40 ms

THERMAL CHARACTERISTICS ($T_A = 25 \text{ °C}$ unless otherwise noted)						
PARAMETER	SYMBOL	U1B	U1C	U1D	UNIT	
Typical thermal resistance	R _{0JA} ⁽¹⁾	115			°C/W	
	R _{0JM} ⁽¹⁾	22				

Note

⁽¹⁾ Free air, mounted on recommended copper pad area

ORDERING INFORMATION (Example)						
PREFERRED P/N	UNIT WEIGHT (g)	PREFERRED PACKAGE CODE	BASE QUANTITY	DELIVERY MODE		
U1D-E3/61T	0.064	61T	1800	7" diameter plastic tape and reel		
U1D-E3/5AT	0.064	5AT	7500	13" diameter plastic tape and reel		
U1D-M3/61T	0.064	61T	1800	7" diameter plastic tape and reel		
U1D-M3/5AT	0.064	5AT	7500	13" diameter plastic tape and reel		

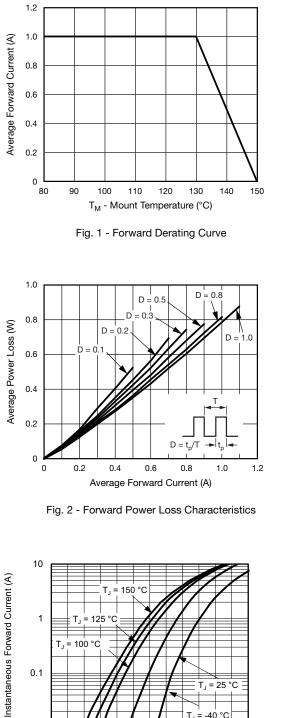
For technical questions within your region: <u>DiodesAmericas@vishay.com</u>, <u>DiodesAsia@vishay.com</u>, <u>DiodesEurope@vishay.com</u> THIS DOCUMENT IS SUBJECT TO CHANGE WITHOUT NOTICE. THE PRODUCTS DESCRIBED HEREIN AND THIS DOCUMENT ARE SUBJECT TO SPECIFIC DISCLAIMERS, SET FORTH AT <u>www.vishay.com/doc?91000</u>

www.vishay.com

SHAY

Vishay General Semiconductor

RATINGS AND CHARACTERISTICS CURVES (T_A = 25 °C unless otherwise noted)



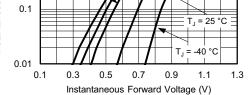
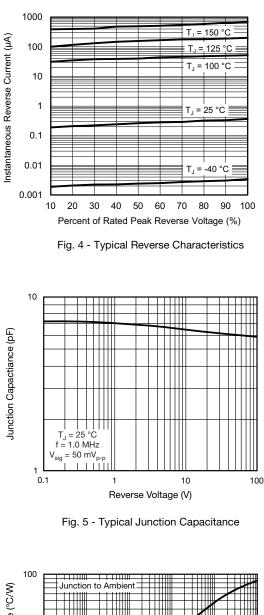


Fig. 3 - Typical Instantaneous Forward Characteristics



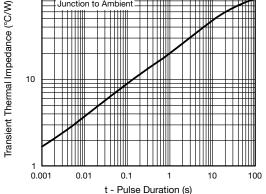


Fig. 6 - Typical Transient Thermal Impedance

3 Document Number: 89400 For technical questions within your region: DiodesAmericas@vishay.com, DiodesAsia@vishay.com, DiodesEurope@vishay.com THIS DOCUMENT IS SUBJECT TO CHANGE WITHOUT NOTICE. THE PRODUCTS DESCRIBED HEREIN AND THIS DOCUMENT ARE SUBJECT TO SPECIFIC DISCLAIMERS, SET FORTH AT www.vishay.com/doc?91000

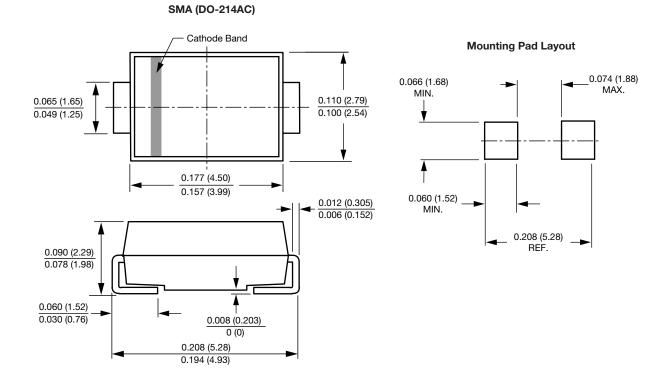
Revision: 09-Apr-2020

Vishay General Semiconductor

www.vishay.com

VISHAY

PACKAGE OUTLINE DIMENSIONS in inches (millimeters)



Revision: 09-Apr-2020

Document Number: 89400

For technical questions within your region: <u>DiodesAmericas@vishay.com</u>, <u>DiodesAsia@vishay.com</u>, <u>DiodesEurope@vishay.com</u> THIS DOCUMENT IS SUBJECT TO CHANGE WITHOUT NOTICE. THE PRODUCTS DESCRIBED HEREIN AND THIS DOCUMENT ARE SUBJECT TO SPECIFIC DISCLAIMERS, SET FORTH AT <u>www.vishay.com/doc?91000</u>

4

Downloaded from Arrow.com.





www.vishay.com

Vishay

Disclaimer

ALL PRODUCT, PRODUCT SPECIFICATIONS AND DATA ARE SUBJECT TO CHANGE WITHOUT NOTICE TO IMPROVE RELIABILITY, FUNCTION OR DESIGN OR OTHERWISE.

Vishay Intertechnology, Inc., its affiliates, agents, and employees, and all persons acting on its or their behalf (collectively, "Vishay"), disclaim any and all liability for any errors, inaccuracies or incompleteness contained in any datasheet or in any other disclosure relating to any product.

Vishay makes no warranty, representation or guarantee regarding the suitability of the products for any particular purpose or the continuing production of any product. To the maximum extent permitted by applicable law, Vishay disclaims (i) any and all liability arising out of the application or use of any product, (ii) any and all liability, including without limitation special, consequential or incidental damages, and (iii) any and all implied warranties, including warranties of fitness for particular purpose, non-infringement and merchantability.

Statements regarding the suitability of products for certain types of applications are based on Vishay's knowledge of typical requirements that are often placed on Vishay products in generic applications. Such statements are not binding statements about the suitability of products for a particular application. It is the customer's responsibility to validate that a particular product with the properties described in the product specification is suitable for use in a particular application. Parameters provided in datasheets and / or specifications may vary in different applications and performance may vary over time. All operating parameters, including typical parameters, must be validated for each customer application by the customer's technical experts. Product specifications do not expand or otherwise modify Vishay's terms and conditions of purchase, including but not limited to the warranty expressed therein.

Hyperlinks included in this datasheet may direct users to third-party websites. These links are provided as a convenience and for informational purposes only. Inclusion of these hyperlinks does not constitute an endorsement or an approval by Vishay of any of the products, services or opinions of the corporation, organization or individual associated with the third-party website. Vishay disclaims any and all liability and bears no responsibility for the accuracy, legality or content of the third-party website or for that of subsequent links.

Except as expressly indicated in writing, Vishay products are not designed for use in medical, life-saving, or life-sustaining applications or for any other application in which the failure of the Vishay product could result in personal injury or death. Customers using or selling Vishay products not expressly indicated for use in such applications do so at their own risk. Please contact authorized Vishay personnel to obtain written terms and conditions regarding products designed for such applications.

No license, express or implied, by estoppel or otherwise, to any intellectual property rights is granted by this document or by any conduct of Vishay. Product names and markings noted herein may be trademarks of their respective owners.