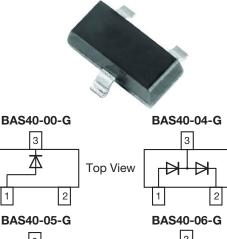
BAS40-00-G to BAS40-06-G

Vishay Semiconductors

Small Signal Schottky Diodes, Single and Dual



www.vishay.com

1 BAS40-05-G 3 3 Top View H

DESIGN SUPPORT TOOLS click logo to get started

2



PARTS TABLE					
PART	ORDERING CODE	CIRCUIT CONFIGURATION	TYPE MARKING	REMARKS	
BAS40-00-G	BAS40-00-G3-08 or BAS40-00-G3-18	Single	Single 43G		
BAS40-04-G	BAS40-04-G3-08 or BAS40-04-G3-18	Dual serial	44G	Tana and real	
BAS40-05-G	BAS40-05-G3-08 or BAS40-05-G3-18	3-18 Common cathode 45G		Tape and reel	
BAS40-06-G	BAS40-06-G3-08 or BAS40-06-G3-18	Common anode	46G		

ABSOLUTE MAXIMUM RATINGS (T _{amb} = 25 °C, unless otherwise specified)					
PARAMETER	TEST CONDITION	SYMBOL	VALUE	UNIT	
Repetitive peak reverse voltage		$V_{RRM} = V_{RWM} = V_{R}$	40	V	
Forward continuous current ⁽¹⁾		l _F	200	mA	
Surge forward current ⁽¹⁾	t _p < 1 s	I _{FSM}	600	mA	
Power dissipation ⁽¹⁾		P _{tot}	200	mW	

Note

⁽¹⁾ Device on fiberglass substrate, see layout on next page

THERMAL CHARACTERISTICS ($T_{amb} = 25 \text{ °C}$, unless otherwise specified)						
PARAMETER	TEST CONDITION	SYMBOL	VALUE	UNIT		
Thermal resistance junction to ambient air ⁽¹⁾		R _{thJA}	500	K/W		
Junction temperature		Тj	125	°C		
Storage temperature range		T _{stg}	-65 to +150	°C		
Operating temperature range		T _{op}	-55 to +125	°C		

Note

⁽¹⁾ Device on fiberglass substrate, see layout on next page

Rev. 1.2, 13-Feb-18 1 For technical questions within your region: DiodesAmericas@vishay.com, DiodesAsia@vishay.com, DiodesEurope@vishay.com THIS DOCUMENT IS SUBJECT TO CHANGE WITHOUT NOTICE. THE PRODUCTS DESCRIBED HEREIN AND THIS DOCUMENT ARE SUBJECT TO SPECIFIC DISCLAIMERS, SET FORTH AT www.vishav.com/doc?91000





RoHS COMPLIANT HALOGEN FREE <u>GREEN</u> (5-2008)

• Material categorization: for definitions of compliance please see www.vishay.com/doc?99912

Base P/N-G3 - green, commercial grade

· These diodes feature very low turn-on voltage

• These devices are protected by a PN junction

guardring against excessive voltage, such as

MECHANICAL DATA

Case: SOT-23

FEATURES

and fast switching

electrostatic discharges

(part number on request)

• AEC-Q101 qualified available

Weight: approx. 8.1 mg

Packaging codes/options:

18/10K per 13" reel (8 mm tape), 10K/box 08/3K per 7" reel (8 mm tape), 15K/box

PARTS TABLE				
PART	ORDERING CODE	CIRCUIT CONFIGURATION TYPE MARKING		REMARKS
BAS40-00-G	BAS40-00-G3-08 or BAS40-00-G3-18	Single	43G	
BAS40-04-G	BAS40-04-G3-08 or BAS40-04-G3-18	Dual serial	44G	Tape and reel
BAS40-05-G	BAS40-05-G3-08 or BAS40-05-G3-18	Common cathode	45G	Tape and reel
BAS40-06-G	BAS40-06-G3-08 or BAS40-06-G3-18	Common anode	46G	

BAS40-00-G to BAS40-06-G



www.vishay.com

Vishay Semiconductors

ELECTRICAL CHARACTERISTICS (T_{amb} = 25 °C, unless otherwise specified)						
PARAMETER	TEST CONDITION	SYMBOL	MIN.	TYP.	MAX.	UNIT
Reverse breakdown voltage	I _R = 10 μA (pulsed)	V _(BR)	40			V
Leakage current	V _R = 30 V	I _R		20	100	nA
Forward voltage	I _F = 1 mA	V _F			380	mV
Forward voltage ⁽¹⁾	I _F = 40 mA	V _F			1000	mV
Diode capacitance	V _R = 0 V, f = 1 MHz	CD		4	5	pF
Reverse recovery time	I_F = I_R = 10 mA, i_R = 1 mA, R_L = 100 Ω	t _{rr}			5	ns

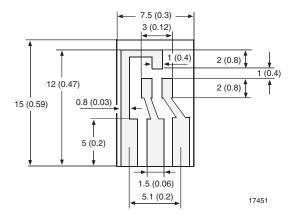
Note

⁽¹⁾ Pulse test $t_p < 300 \ \mu s$

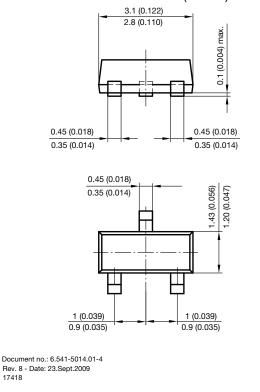
LAYOUT FOR R_{thJA} TEST

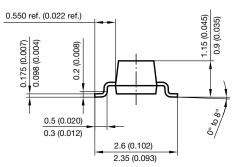
Thickness:

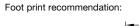
Fiberglass 1.5 mm (0.059 inches) Copper leads 0.3 mm (0.012 inches)

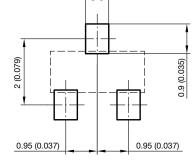


PACKAGE DIMENSIONS in millimeters (inches): SOT-23









0.7 (0.028)

2

Document Number: 85156

For technical questions within your region: <u>DiodesAmericas@vishay.com</u>, <u>DiodesAsia@vishay.com</u>, <u>DiodesEurope@vishay.com</u> THIS DOCUMENT IS SUBJECT TO CHANGE WITHOUT NOTICE. THE PRODUCTS DESCRIBED HEREIN AND THIS DOCUMENT ARE SUBJECT TO SPECIFIC DISCLAIMERS, SET FORTH AT <u>www.vishay.com/doc?91000</u>



Vishay

Disclaimer

ALL PRODUCT, PRODUCT SPECIFICATIONS AND DATA ARE SUBJECT TO CHANGE WITHOUT NOTICE TO IMPROVE RELIABILITY, FUNCTION OR DESIGN OR OTHERWISE.

Vishay Intertechnology, Inc., its affiliates, agents, and employees, and all persons acting on its or their behalf (collectively, "Vishay"), disclaim any and all liability for any errors, inaccuracies or incompleteness contained in any datasheet or in any other disclosure relating to any product.

Vishay makes no warranty, representation or guarantee regarding the suitability of the products for any particular purpose or the continuing production of any product. To the maximum extent permitted by applicable law, Vishay disclaims (i) any and all liability arising out of the application or use of any product, (ii) any and all liability, including without limitation special, consequential or incidental damages, and (iii) any and all implied warranties, including warranties of fitness for particular purpose, non-infringement and merchantability.

Statements regarding the suitability of products for certain types of applications are based on Vishay's knowledge of typical requirements that are often placed on Vishay products in generic applications. Such statements are not binding statements about the suitability of products for a particular application. It is the customer's responsibility to validate that a particular product with the properties described in the product specification is suitable for use in a particular application. Parameters provided in datasheets and / or specifications may vary in different applications and performance may vary over time. All operating parameters, including typical parameters, must be validated for each customer application by the customer's technical experts. Product specifications do not expand or otherwise modify Vishay's terms and conditions of purchase, including but not limited to the warranty expressed therein.

Hyperlinks included in this datasheet may direct users to third-party websites. These links are provided as a convenience and for informational purposes only. Inclusion of these hyperlinks does not constitute an endorsement or an approval by Vishay of any of the products, services or opinions of the corporation, organization or individual associated with the third-party website. Vishay disclaims any and all liability and bears no responsibility for the accuracy, legality or content of the third-party website or for that of subsequent links.

Except as expressly indicated in writing, Vishay products are not designed for use in medical, life-saving, or life-sustaining applications or for any other application in which the failure of the Vishay product could result in personal injury or death. Customers using or selling Vishay products not expressly indicated for use in such applications do so at their own risk. Please contact authorized Vishay personnel to obtain written terms and conditions regarding products designed for such applications.

No license, express or implied, by estoppel or otherwise, to any intellectual property rights is granted by this document or by any conduct of Vishay. Product names and markings noted herein may be trademarks of their respective owners.