



Polyester Capacitors Filmite® "E", ORANGE DROP®, Radial Lead



PERFORMANCE CHARACTERISTICS

Operating Temperature: - 55 °C to + 85 °C To + 105 °C when working voltage is reduced to 70 % of + 85 °C rating; to + 125 °C when working voltage is reduced to 50 % of 85 °C rating

Insulation Resistance: After a 2 minute charge at rated voltage or 500 V, whichever is less.

At + 25 °C: 100 000 Megohm for C \leq 0.25 Microfarads 25000 Megohm - Microfarads for C > 0.25 Microfarads At + 85 °C: 10 000 Megohm for C \leq 0.15 Microfarads 1500 Megohm - Microfarads for C > 0.15 Microfarads At + 105 °C: 1500 Megohm for C \leq 0.17 Microfarads 250 Megohm - Microfarads for C > 0.17 Microfarads At + 125 °C: 200 Megohm for C \leq 0.13 Microfarads 25 Megohm - Microfarads for C > 0.13 Microfarads 25 Megohm - Microfarads for C > 0.13 Microfarads

Capacitance Tolerance and Dissipation Factor:

Capacitors shall be measured at a frequency of 1000 Hz at + 25 $^{\circ}$ C or else be referred to measurements made at that frequency and temperature. The maximum dissipation factor shall be 0.75 $^{\circ}$

FEATURES

 Utilizes minimum area where printed wiring board space is most important



 Wound from PETP polyester film and thin gauge foil under carefully controlled atmospheric conditions

RoHS COMPLIANT

- Protected against moisture by a conformal coating of epoxy
- Specifically designed for printed wiring board applications
- Widely used in computers, instrumentation and telecommunications equipment
- 100 VDC through 600 VDC, may be operated up to + 125 °C with proper dearting

Dielectric Withstanding Voltage:

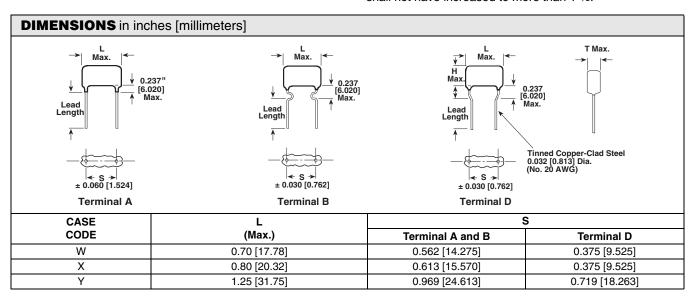
Capacitors shall withstand a DC potential of 250 % of rated voltage applied between terminals for not more than 5 seconds. The test voltage must be applied and discharged through a resistor of 1 ohm per volt.

Humidity Test:

Condition capacitors with no voltage applied for 72 hours at 95 % relative humidity and + 75 °C. Remove capacitors from humidity chamber, wipe surface dry of moisture and dry in circulating air for 4 hours. Measure insulation resistance after a 2 minute charge at 25 °C and rated voltage or 500 VDC, whichever is less. Minimum product of insulation resistance and capacitance shall be 5000 Megohm - Microfarads after test but need not exceed 10 000 Megohm. Not more than one failure allowed in 12 units tested.

DC Life Test:

Capacitance are capable of withstanding a 500 hour life test at + 85 °C at 150 % of rated working voltage. After test, capacitance shall not have changed by more than 5 % of initial value, insulation resistance shall not have decreased by more than 50 % of the initial limit and dissipation factor shall not have increased to more than 1 %.

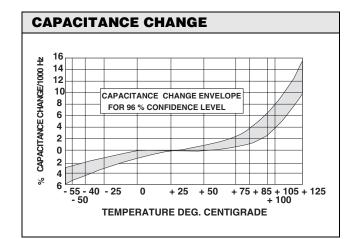


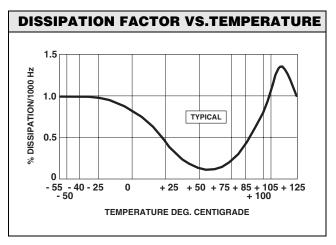
Document Number: 42016 Revision: 19-Feb-07

Vishay Sprague

Polyester Capacitors Filmite® "E", ORANGE DROP®, Radial Lead







STANDARD RAT	ings:	CIZE		
μ F		-	SIZE	
± 10 % TOLERANCE	PART NUMBER	L	Н	Т
		100 VDC/70 VAC**		
0.001	225P10291W	0.70 [17.78]	0.35 [8.89]	0.25 [6.35]
0.0012	225P12291W	0.70 [17.78]	0.35 [8.89]	0.25 [6.35]
0.0015	225P15291W	0.70 [17.78]	0.35 [8.89]	0.25 [6.35]
0.0018	225P18291W	0.70 [17.78]	0.35 [8.89]	0.25 [6.35]
0.0022	225P22291W	0.70 [17.78]	0.35 [8.89]	0.25 [6.35]
0.0027	225P27291W	0.70 [17.78]	0.35 [8.89]	0.25 [6.35]
0.0033	225P33291W	0.70 [17.78]	0.35 [8.89]	0.25 [6.35]
0.0039	225P39291W	0.70 [17.78]	0.35 [8.89]	0.25 [6.35]
0.0047	225P47291W	0.70 [17.78]	0.35 [8.89]	0.25 [6.35]
0.0056	225P56291W	0.70 [17.78]	0.35 [8.89]	0.25 [6.35]
0.0068	225P68291W	0.70 [17.78]	0.35 [8.89]	0.25 [6.35]
0.0082	225P82291W	0.70 [17.78]	0.35 [8.89]	0.25 [6.35]
0.01	225P10391W	0.70 [17.78]	0.35 [8.89]	0.25 [6.35]
0.012	225P12391W	0.70 [17.78]	0.35 [8.89]	0.25 [6.35]
0.015	225P15391W	0.70 [17.78]	0.35 [8.89]	0.25 [6.35]
0.018	225P18391W	0.70 [17.78]	0.35 [8.89]	0.25 [6.35]
0.022	225P22391W	0.70 [17.78]	0.35 [8.89]	0.25 [6.35]
0.027	225P27391W	0.70 [17.78]	0.37 [9.40]	0.27 [6.86]
0.033	225P33391W	0.70 [17.78]	0.37 [9.40]	0.27 [6.86]
0.039	225P39391W	0.70 [17.78]	0.42 [10.67]	0.30 [7.62]
0.047	225P47391W	0.70 [17.78]	0.42 [10.67]	0.30 [7.62]
0.056	225P56391W	0.70 [17.78]	0.49 [12.45]	0.34 [8.64]
0.068	225P68391W	0.70 [17.78]	0.49 [12.45]	0.34 [8.64]
0.082	225P82391W	0.70 [17.78]	0.55 [13.97]	0.40 [10.16]
0.1	225P10491W	0.70 [17.78]	0.55 [13.97]	0.40 [10.16]
0.12	225P12491X	0.80 [20.32]	0.57 [14.48]	0.37 [9.40]
0.15	225P15491X	0.80 [20.32]	0.62 [15.75]	0.40 [10.16]
0.18	225P18491X	0.80 [20.32]	0.66 [16.76]	0.43 [10.92]
0.22	225P22491X	0.80 [20.32]	0.70 [17.78]	0.46 [11.68]
0.27	225P27491X	0.80 [20.32]	0.74 [18.80]	0.49 [12.45]
0.33	225P33491X	0.80 [20.32]	0.77 [19.56]	0.52 [13.21]
0.39	225P39491X	0.80 [20.32]	0.81 [20.57]	0.55 [13.97]
0.47	225P47491X	0.80 [20.32]	0.86 [21.84]	0.60 [15.24]
0.56	225P56491Y	1.25 [31.75]	0.88 [22.35]	0.55 [13.97]
0.68	225P68491Y	1.25 [31.75]	0.90 [22.86]	0.58 [14.73]
0.82	225P82491Y	1.25 [31.75]	0.94 [23.88]	0.65 [16.51]
1.0	225P10591Y	1.25 [31.75]	0.98 [24.89]	0.72 [18.29]

Parts ordered with D3 leads are standard capacitors in stock and available through the Sprague[®] Distribution Network. For complete Part Number, add letter and number for terminal and lead length. See Ordering Information (Ex: 225P39391WD3).

Document Number: 42016 Revision: 19-Feb-07

^{** 60} Hz rms



Polyester Capacitors Filmite® "E", ORANGE DROP®, Radial Lead

Vishay Sprague

STANDARD RATINGS* in inches [millimeters]							
μF		SIZE					
± 10 % TOLERANCE	PART NUMBER	L	Н	Т			
		200 VDC/140 VAC**					
0.001	225P10292X	0.80 [20.32]	0.55 [13.97]	0.25 [6.35]			
0.0015	225P15292X	0.80 [20.32]	0.55 [13.97]	0.25 [6.35]			
0.0022	225P22292X	0.80 [20.32]	0.55 [13.97]	0.25 [6.35]			
0.0033	225P33292X	0.80 [20.32]	0.55 [13.97]	0.25 [6.35]			
0.0047	225P47292X	0.80 [20.32]	0.55 [13.97]	0.25 [6.35]			
0.0068	225P68292X	0.80 [20.32]	0.58 [14.73]	0.25 [6.35]			
0.01	225P10392X	0.80 [20.32]	0.58 [14.73]	0.25 [6.35]			
0.015	225P15392X	0.80 [20.32]	0.58 [14.73]	0.25 [6.35]			
0.022	225P22392X	0.80 [20.32]	0.58 [14.73]	0.25 [6.35]			
0.033	225P33392X	0.80 [20.32]	0.61 [15.49]	0.28 [7.11]			
0.047	225P47392X	0.80 [20.32]	0.61 [15.49]	0.28 [7.11]			
0.068	225P68392X	0.80 [20.32]	0.64 [16.26]	0.31 [7.87]			
0.1	225P10492X	0.80 [20.32]	0.71 [18.03]	0.37 [9.40]			
0.1	225P10492Y	1.25 [31.75]	0.64 [16.26]	0.31 [7.87]			
0.15	225P15492X	0.80 [20.32]	0.74 [18.80]	0.41 [10.41]			
0.22	225P22492X	0.80 [20.32]	0.77 [19.56]	0.48 [12.19]			
0.33	225P33492Y	1.25 [31.75]	0.71 [18.03]	0.41 [10.41]			
0.47	225P47492Y	1.25 [31.75]	0.83 [21.08]	0.50 [12.70]			
0.68	225P68492Y	1.25 [31.75]	1.14 [28.96]	0.84 [21.34]			
		400 VDC/200 VAC**					
0.001	225P10294X	0.80 [20.32]	0.55 [13.97]	0.25 [6.35]			
0.0015	225P15294X	0.80 [20.32]	0.55 [13.97]	0.25 [6.35]			
0.0022	225P22294X	0.80 [20.32]	0.55 [13.97]	0.25 [6.35]			
0.0033	225P33294X	0.80 [20.32]	0.55 [13.97]	0.25 [6.35]			
0.0047	225P47294X	0.80 [20.32]	0.55 [13.97]	0.25 [6.35]			
0.0068	225P68294X	0.80 [20.32]	0.58 [14.73]	0.25 [6.35]			
0.01	225P10394X	0.80 [20.32]	0.58 [14.73]	0.28 [7.11]			
0.015	225P15394X	0.80 [20.32]	0.58 [14.73]	0.28 [7.11]			
0.022	225P22394X	0.80 [20.32]	0.58 [14.73]	0.31 [7.87]			
0.033	225P33394X	0.80 [20.32]	0.65 [16.51]	0.34 [8.64]			
0.047	225P47394X	0.80 [20.32]	0.65 [16.51]	0.41 [10.41]			
0.047	225P47394Y	1.25 [31.75]	0.64 [16.26]	0.31 [7.87]			
0.068	225P68394X	0.80 [20.32]	0.80 [20.32]	0.47 [11.94]			
0.1	225P10494X	0.80 [20.32]	0.84 [21.34]	0.52 [13.21]			
0.1	225P10494Y	1.25 [31.75]	0.74 [18.80]	0.41 [10.41]			
0.15	225P15494Y	1.25 [31.75]	0.80 [20.32]	0.47 [11.94]			
0.22	225P22494Y	1.25 [31.75]	0.89 [22.61]	0.56 [14. 22]			
0.33	225P33494Y	1.25 [31.75]	0.99 [25.15]	0.72 [18.29]			
0.47	225P47494Y	1.25 [31.75]	1.14 [28.96]	0.84 [21.34]			

Parts ordered with D3 leads are standard capacitors in stock and available through the Sprague® Distribution Network. For complete Part Number, add letter and number for terminal and lead length. See How to Order (Ex: 225P39391WD3).

Document Number: 42016 Revision: 19-Feb-07

^{** 60} Hz rms

Vishay Sprague

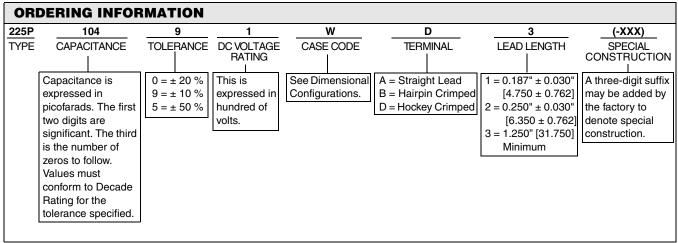
Polyester Capacitors Filmite® "E", ORANGE DROP®, Radial Lead



STANDARD RATINGS* in inches [millimeters]									
μF	<u>-</u>	SIZE							
± 10 % TOLERANCE	PART NUMBER	L	Н	Т					
600 VDC/200 VAC**									
0.001	225P10296X	0.80 [20.32]	0.55 [13.97]	0.25 [6.35]					
0.0015	225P15296X	0.80 [20.32]	0.55 [13.97]	0.25 [6.35]					
0.0022	225P22296X	0.80 [20.32]	0.55 [13.97]	0.25 [6.35]					
0.0033	225P33296X	0.80 [20.32]	0.55 [13.97]	0.25 [6.35]					
0.0047	225P47296X	0.80 [20.32]	0.58 [14.73]	0.25 [6.35]					
0.0068	225P68296X	0.80 [20.32]	0.58 [14.73]	0.25 [6.35]					
0.01	225P10396X	0.80 [20.32]	0.64 [16.26]	0.31 [7.87]					
0.015	225P15396X	0.80 [20.32]	0.67 [17.02]	0.34 [8.64]					
0.018	225P18396X	0.80 [20.32]	0.74 [18.80]	0.37 [9.40]					
0.022	225P22396X	0.80 [20.32]	0.74 [18.80]	0.37 [9.40]					
0.033	225P33396X	0.80 [20.32]	0.77 [19.56]	0.44 [11.18]					
0.039	225P39396X	0.80 [20.32]	0.83 [21.08]	0.50 [12.70]					
0.047	225P47396X	0.80 [20.32]	0.83 [21.08]	0.50 [12.70]					
0.068	225P68396Y	1.25 [31.75]	0.82 [20.83]	0.47 [11.94]					
0.1	225P10496Y	1.25 [31.75]	0.91 [23.11]	0.56 [14.22]					
0.22	225P22496Y	1.25 [31.75]	1.10 [27.94]	0.76 [19.30]					

^{*} Parts ordered with D3 leads are standard capacitors in stock and available through the Sprague[®] Distribution Network. For complete Part Number, add letter and number for terminal and lead length. See How to Order (Ex: 225P39391WD3).

^{* 60} Hz rms



Note: Some Part Numbers are in stock and available through the Vishay Sprague® Distribution Network. Other Part Numbers are available on special order through Vishay Sprague® Distribution. In the construction of the components described, the full intent of the specification will be met. Vishay however, reserves the right to make, from time to time, such departures from the detail specifications as may be required to permit improvements in the design of its products. The information included herein is believed to be accurate and reliable. However, Vishay Sprague® assumes no responsibility for its use nor for any infringements of patens of other rights of third parties which may result from its use.

For technical questions, contact: spresale@vishay.com
Document Number: 42016
Revision: 19-Feb-07

Legal Disclaimer Notice



Vishay

Disclaimer

ALL PRODUCT, PRODUCT SPECIFICATIONS AND DATA ARE SUBJECT TO CHANGE WITHOUT NOTICE TO IMPROVE RELIABILITY, FUNCTION OR DESIGN OR OTHERWISE.

Vishay Intertechnology, Inc., its affiliates, agents, and employees, and all persons acting on its or their behalf (collectively, "Vishay"), disclaim any and all liability for any errors, inaccuracies or incompleteness contained in any datasheet or in any other disclosure relating to any product.

Vishay makes no warranty, representation or guarantee regarding the suitability of the products for any particular purpose or the continuing production of any product. To the maximum extent permitted by applicable law, Vishay disclaims (i) any and all liability arising out of the application or use of any product, (ii) any and all liability, including without limitation special, consequential or incidental damages, and (iii) any and all implied warranties, including warranties of fitness for particular purpose, non-infringement and merchantability.

Statements regarding the suitability of products for certain types of applications are based on Vishay's knowledge of typical requirements that are often placed on Vishay products in generic applications. Such statements are not binding statements about the suitability of products for a particular application. It is the customer's responsibility to validate that a particular product with the properties described in the product specification is suitable for use in a particular application. Parameters provided in datasheets and/or specifications may vary in different applications and performance may vary over time. All operating parameters, including typical parameters, must be validated for each customer application by the customer's technical experts. Product specifications do not expand or otherwise modify Vishay's terms and conditions of purchase, including but not limited to the warranty expressed therein.

Except as expressly indicated in writing, Vishay products are not designed for use in medical, life-saving, or life-sustaining applications or for any other application in which the failure of the Vishay product could result in personal injury or death. Customers using or selling Vishay products not expressly indicated for use in such applications do so at their own risk. Please contact authorized Vishay personnel to obtain written terms and conditions regarding products designed for such applications.

No license, express or implied, by estoppel or otherwise, to any intellectual property rights is granted by this document or by any conduct of Vishay. Product names and markings noted herein may be trademarks of their respective owners.

Material Category Policy

Vishay Intertechnology, Inc. hereby certifies that all its products that are identified as RoHS-Compliant fulfill the definitions and restrictions defined under Directive 2011/65/EU of The European Parliament and of the Council of June 8, 2011 on the restriction of the use of certain hazardous substances in electrical and electronic equipment (EEE) - recast, unless otherwise specified as non-compliant.

Please note that some Vishay documentation may still make reference to RoHS Directive 2002/95/EC. We confirm that all the products identified as being compliant to Directive 2002/95/EC conform to Directive 2011/65/EU.

Vishay Intertechnology, Inc. hereby certifies that all its products that are identified as Halogen-Free follow Halogen-Free requirements as per JEDEC JS709A standards. Please note that some Vishay documentation may still make reference to the IEC 61249-2-21 definition. We confirm that all the products identified as being compliant to IEC 61249-2-21 conform to JEDEC JS709A standards.