

XM0830SM-BL0901

DS0830SM-01A

GaAs 1bit Control High Power SPDT Switch for 0.8~3.0GHz

Applications

Cell, PCS, AWS, W-CDMA, TD-SCDMA, WiMAX and other RF applications.

Features

• Positive Voltage Control.....+1.5Vmin.

• Low Insertion Loss0.25dBtyp. @1.0GHz

• High Isolation29.0dBtyp. @1.0GHz

• Small / Thin Package8 pin Leadless Package (2mm×2mm×0.55mm|max,RoHS Compliant)

• MSL3

□ Absolute Maximum Ratings

Symbol	Parameter	Conditions	Rating	Unit
VDD	Control Voltage	Ta = 25°C	2.0 to 4.0	٧
VCTL(H)	Control Voltage (High)	To = 25°C V	1.5 to 4.0	٧
VCTL(L)	Control Voltage (Low)	Ta = 25°C, V _{CTL} ≤ V _{DD}	-0.2 to 0.2	٧
Pin	RF Input Power	Ta = 25°C VCTL(H) =1.8V,VCTL(L) =0V	+34.0	dBm
Тор	Operating Temperature	-	-40 to 85	°C
Tstg	Storage Temperature	-	-55 to 150	°C

Murata MFG. CO., LTD. / November. 11. 2009

1/6 Note: All the technical data and information contained herein are subject to change without prior notice.



XM0830SM-BL0901

DS0830SM-01A

☐ Electrical Specifications (Ta=25°C, VDD=2.6V, VCTL(H)=1.8V, VCTL(L)=0V、C4,5=4pF)

Symbol	Parameter	Conditions	Min.	Тур.	Max.	Unit
IDD	Current Consumption	-	-	80	200	μΑ
fo	Operation Frequency	-	8.0	-	2.5	GHz
IL	Insertion Loss (Port1-Port2,3)	-	-	0.25	0.50	dB
ISO	Isolation (Port1-Port2,3)	1.0~2.0GHz	25.0	29.0	-	dB
Pin 0.5dB	Input Power for 0.5dB Compression	2.0GHz	32.0	33.0	-	dBm

Murata MFG. CO., LTD. / November. 11. 2009

Note: All the technical data and information contained herein are subject to change without prior notice.

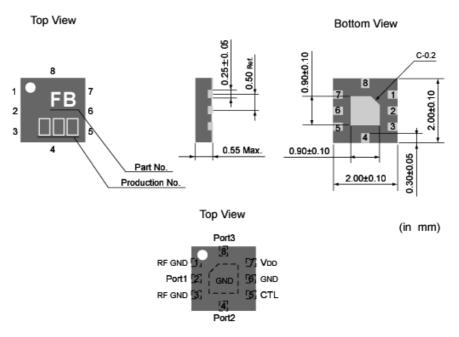
Downloaded from Arrow.com.



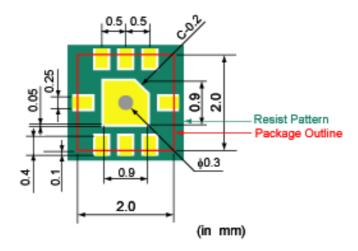
XM0830SM-BL0901

DS0830SM-01A

Package Outline and Pin Connections



Land Pattern



Murata MFG. CO., LTD. / November. 11. 2009

Note: All the technical data and information contained herein are subject to change without prior notice.

3/6



XM0830SM-BL0901

DS0830SM-01A

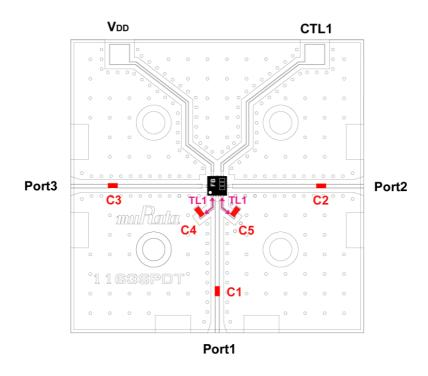
Truth Table

Path	Vdd	CTL
Port1-Port2	Н	L
Port1-Port3	Н	Н

H: 2.0 to 4.0V(VDD), 1.5 to 4.0V(CTL)

L: 0V

Evaluation Board



Parts List

Part No.	Products	Value
C1-C3	GRM155(Murata)	47 pF
C4,C5	Givin 199(Iniurata)	4pF

Substrate

Transmission Line: 50Ω

Material :FR4 (ε r = 4.4) Size : 30mm x 30mm

Thickness: 0.2mm + Dummy 0.4mm

TL1

Width: 0.2mm Length: 2mm

Murata MFG. CO., LTD. / November. 11. 2009

4/6

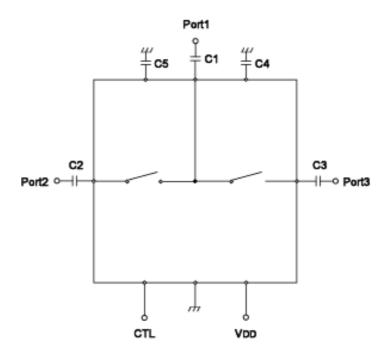
Note: All the technical data and information contained herein are subject to change without prior notice.



XM0830SM-BL0901

DS0830SM-01A

Evaluation Circuit



Murata MFG. CO., LTD. / November. 11. 2009

Note: All the technical data and information contained herein are subject to change without prior notice.

5/6



XM0830SM-BL0901

DS0830SM-01A



CAUTION -Limitation of Applications-

The product is designed and manufactured for consumer application only and is not available for any application listed below which requires especially high reliability for the prevention of such defect as may directly cause damage to the third party's life, body or property.

- Aircraft equipment.
- Aerospace equipment.
- Undersea equipment.
- Medical equipment.
- Transportation equipment (vehicles, trains, ships, etc.).
- Traffic signal equipment.
- Disaster prevention / crime prevention equipment.
- Application of similar complexity and/ or reliability requirements to the applications listed in the above.

Murata MFG. CO., LTD. / November. 11. 2009

Note: All the technical data and information contained herein are subject to change without prior notice.

6/6