

MLG1005S2N7CTD25

RoHS Reach Halogen Free Pb Free

Applications	Automotive Grade
Feature	AEC-Q200 AEC-Q200 Multilayer Multilayer Non-Mag Core Non-Magnetic Core (Dielectric Ceramic)
Series Type	MLG
Status	Production
Brand	TDK



	Size
Length(L)	1.00mm ±0.05mm
Width(W)	0.50mm ±0.05mm
Thickness Height	0.50mm ±0.05mm
Recommended Land Pattern (A)	0.50mm Nom.
Recommended Land Pattern (B)	0.40mm Nom.
Recommended Land Pattern (C)	0.50mm Nom.

Electrical Characteristics		
Inductance	2.7nH ±0.2nH at 100MHz	
Rated Current	800mA	
DC Resistance [Typ.]	80mΩ	
DC Resistance [Max.]	150mΩ	
Self Resonant Frequency [Min.]	6GHz	
Self Resonant Frequency [Typ.]	7.3GHz	
Q [Min.]	7 at 100MHz	
Q [Typ.]	11 at 100MHz	

Other		
Operating Temp. Range (Including Self-Temp. Rise)	-55 to 125°C	
Coldaring Mathad	Reflow	
Soldering Method	Iron Soldering	
AEC-Q200	YES	
Packing	Punched (Paper)Taping [180mm Reel, Tape width 8mm]	
Package Quantity	10000pcs	
Weight	0.001g	

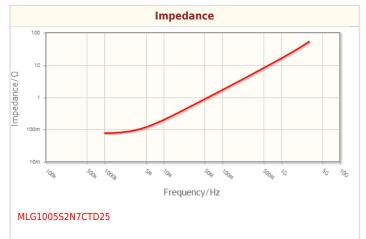
[!] Images are for reference only and show exemplary products.

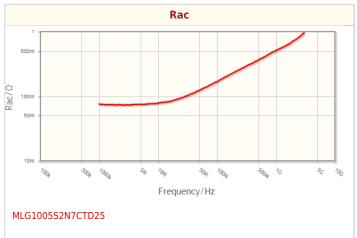
[!] This PDF document was created based on the data listed on the TDK Corporation website.

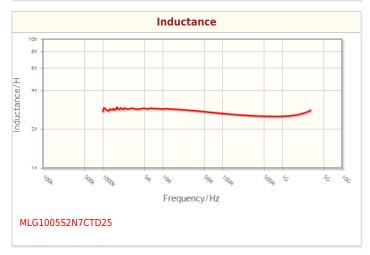
 $^{! \ \}mbox{All specifications}$ are subject to change without notice.

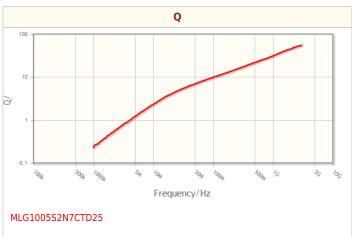
RoHS Reach Halogen Free Pb Free

Characteristic Graphs(This is reference data, and does not guarantee the products characteristics.)









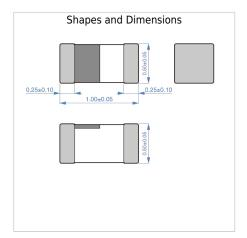
[!] Images are for reference only and show exemplary products.


[!] This PDF document was created based on the data listed on the TDK Corporation website.

[!] All specifications are subject to change without notice.

RoHS Reach Halogen Free Pb Free

Associated Images





[!] Images are for reference only and show exemplary products.

[!] This PDF document was created based on the data listed on the TDK Corporation website.

 $^{! \ \}mbox{All specifications}$ are subject to change without notice.