

Applications	Commercial Grade
Feature	Wire Wound Shield Magnetic Shield
	Ferrite Core
Series Type	VLCF
Status	Production
Brand	TDK



Size		
Length(L)	5.00mm ±0.20mm	
Width(W)	5.00mm ±0.20mm	
Thickness Height	2.00mm Max.	
Recommended Land Pattern (A)	2.10mm Nom.	
Recommended Land Pattern (B)	1.30mm Nom.	
Recommended Land Pattern (C)	3.00mm Nom.	
Recommended Land Pattern (D)	4.90mm Nom.	

Electrical Characteristics			
Inductance	47μH ±20% at 100kHz		
Rated Current (L Change) [Typ.]			
Rated Current (L Change) [Max.]	510mA (30% Down)		
Rated Current (Temperature Rise) [Typ.]	710mA (40°C Rise)		
Rated Current (Temperature Rise) [Max.]			
DC Resistance [Typ.]	875mΩ		
DC Resistance [Max.]	1.05Ω		
Self Resonant Frequency [Min.]			
Self Resonant Frequency [Typ.]			
Q [Min.]			
Q [Typ.]			

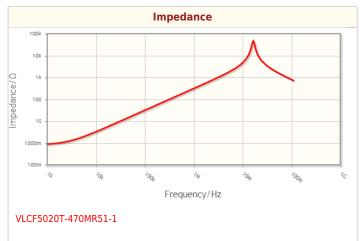
Other		
Operating Temp. Range (Including Self-Temp. Rise)	-40 to 105°C	
Soldering Method	Reflow	
AEC-Q200	NO	
Packing	Embossed (Plastic)Taping [180mm Reel]	
Package Quantity	500pcs	
Weight	0.18g	

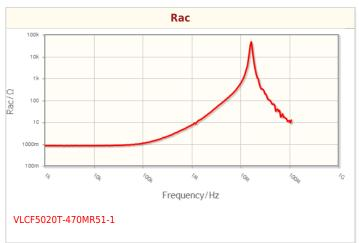
[!] Images are for reference only and show exemplary products.

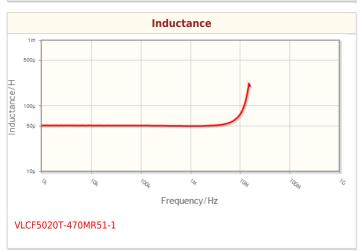
[!] This PDF document was created based on the data listed on the TDK Corporation website.

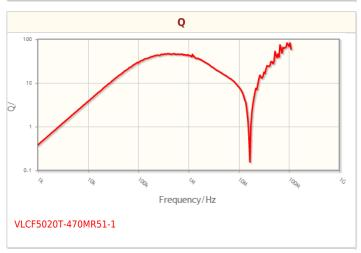
 $^{! \ \}mbox{All specifications}$ are subject to change without notice.

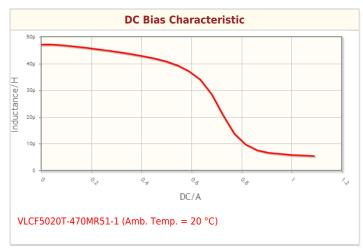
Characteristic Graphs(This is reference data, and does not guarantee the products characteristics.)

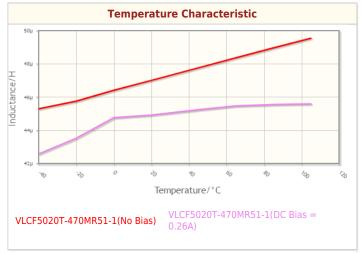










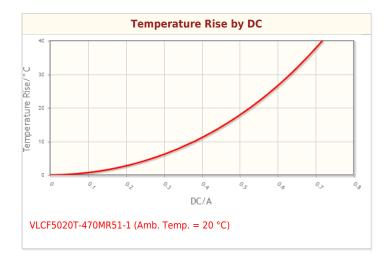


[!] Images are for reference only and show exemplary products.

[!] This PDF document was created based on the data listed on the TDK Corporation website.

[!] All specifications are subject to change without notice.

Characteristic Graphs(This is reference data, and does not guarantee the products characteristics.)

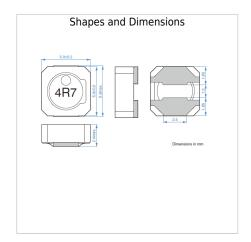


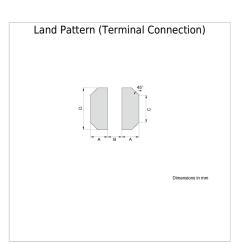
[!] Images are for reference only and show exemplary products.

[!] This PDF document was created based on the data listed on the TDK Corporation website.

 $^{! \ \}mbox{All specifications}$ are subject to change without notice.

Associated Images





[!] Images are for reference only and show exemplary products.

[!] This PDF document was created based on the data listed on the TDK Corporation website.

 $^{! \ \}mbox{All specifications}$ are subject to change without notice.