

## **公TDK** SMD / SMT Inductors (Coils)

NLV25T-R56J-EF RoHS Reach Halogen Free Pb Free

Applications	Commercial Grade
Feature	No Directivity  Wire Wound  Wire Wound
	Ferrite Core
Series   Type	NLV25-EF
Status	Production
Brand	TDK



	Size
Length(L)	2.50mm ±0.20mm
Width(W)	2.00mm ±0.10mm
Thickness   Height	1.80mm ±0.10mm
Recommended Land Pattern (A)	1.00mm Nom.
Recommended Land Pattern (B)	1.50mm Nom.
Recommended Land Pattern (C)	1.50mm Nom.

Electrical Characteristics		
Inductance	560nH ±5% at 25.2MHz	
Rated Current	325mA	
DC Resistance [Typ.]		
DC Resistance [Max.]	750mΩ	
Self Resonant Frequency [Min.]	325MHz	
Self Resonant Frequency [Typ.]		
Q [Min.]	30 at 25.2MHz	
Q [Typ.]		

Other		
Operating Temp. Range (Including Self-Temp. Rise)	-40 to 105°C	
	Wave (Flow)	
Soldering Method	Reflow	
	Iron Soldering	
AEC-Q200	NO	
Packing	Embossed (Plastic)Taping [180mm Reel]	
Package Quantity	2000pcs	
Weight	0.025g	

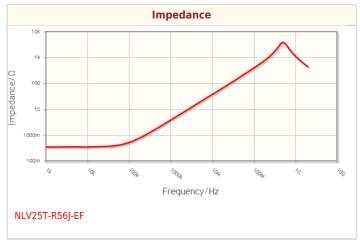
<sup>!</sup> Images are for reference only and show exemplary products.

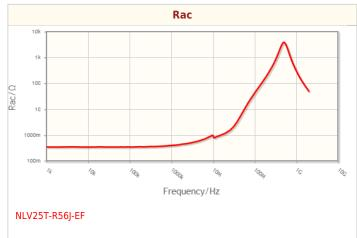
<sup>!</sup> This PDF document was created based on the data listed on the TDK Corporation website.

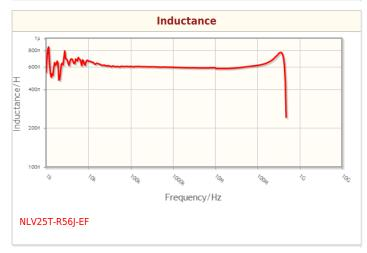
 $<sup>! \ \</sup>mbox{All specifications}$  are subject to change without notice.

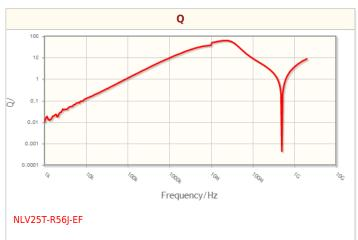
RoHS Reach Halogen Free Pb Free

## Characteristic Graphs(This is reference data, and does not guarantee the products characteristics.)









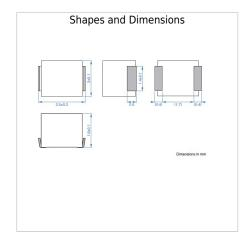
<sup>!</sup> Images are for reference only and show exemplary products.

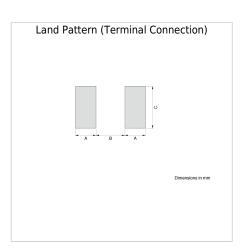
<sup>!</sup> This PDF document was created based on the data listed on the TDK Corporation website.

<sup>!</sup> All specifications are subject to change without notice.

NLV25T-R56J-EF RoHS Reach Halogen Free Pb Free

## **Associated Images**





<sup>!</sup> Images are for reference only and show exemplary products.

<sup>!</sup> This PDF document was created based on the data listed on the TDK Corporation website.

 $<sup>! \ \</sup>mbox{All specifications}$  are subject to change without notice.