SMD / SMT Inductors (Coils) NLV25T-150J-EF

Applications	Commercial Grade	
	No Directivity No Directivity	
Feature	Wire Wound Wire Wound	
	Ferrite Core Ferrite Core	
Series Type	NLV25-EF	
Status	Production	
Brand	TDK	



	Size
Length(L)	2.50mm ±0.20mm
Width(W)	2.00mm ±0.10mm
Thickness Height	1.80mm ±0.10mm
Recommended Land Pattern (A)	1.00mm Nom.
Recommended Land Pattern (B)	1.50mm Nom.
Recommended Land Pattern (C)	1.50mm Nom.

Electrical Characteristics		
Inductance	15μH ±5% at 2.52MHz	
Rated Current	140mA	
DC Resistance [Typ.]		
DC Resistance [Max.]	4.4Ω	
Self Resonant Frequency [Min.]	26MHz	
Self Resonant Frequency [Typ.]		
Q [Min.]	25 at 2.52MHz	
Q [Typ.]		

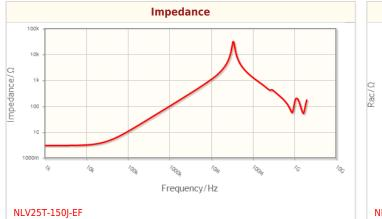
Other		
Operating Temp. Range (Including Self-Temp. Rise)	-40 to 105°C	
	Wave (Flow)	
Soldering Method	Reflow	
	Iron Soldering	
AEC-Q200	NO	
Packing	Embossed (Plastic)Taping [180mm Reel]	
Package Quantity	2000pcs	
Weight	0.025g	

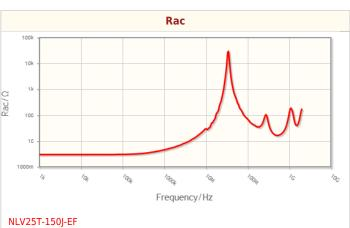
! Images are for reference only and show exemplary products.

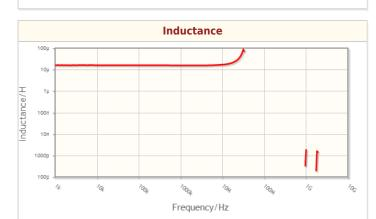
! This PDF document was created based on the data listed on the TDK Corporation website.

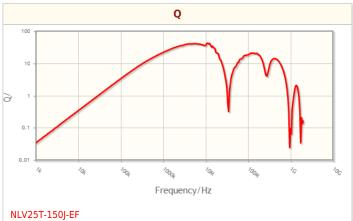
! All specifications are subject to change without notice.

Characteristic Graphs(This is reference data, and does not guarantee the products characteristics.)

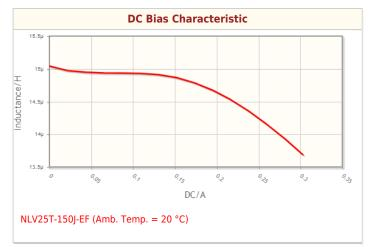


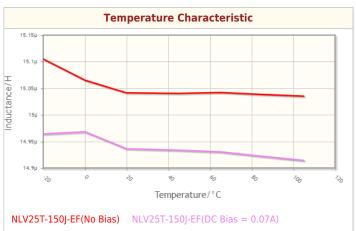






NLV25T-150J-EF





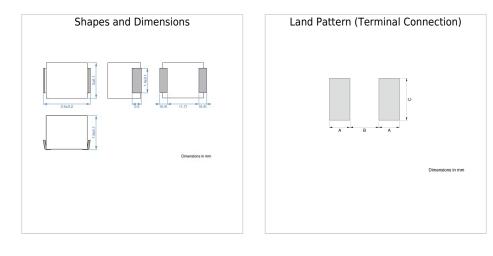
! Images are for reference only and show exemplary products.

! This PDF document was created based on the data listed on the TDK Corporation website.

! All specifications are subject to change without notice.

RoHS Reach Halogen Free Pb Free

Associated Images



! Images are for reference only and show exemplary products.

! This PDF document was created based on the data listed on the TDK Corporation website.

! All specifications are subject to change without notice.