

RoHS Reach Halogen Free Pb Free

Applications	Automotive Grade	
Feature	AEC-Q200 AEC-Q200  No Directivity No Directivity  Wire Wound Wire Wound  Ferrite Core	
Series   Type	NLV25-EFD	
Status	Production	
Brand	TDK	



	Size
Length(L)	2.50mm ±0.20mm
Width(W)	2.00mm ±0.10mm
Thickness   Height	1.80mm ±0.10mm
Recommended Land Pattern (A)	1.00mm Nom.
Recommended Land Pattern (B)	1.50mm Nom.
Recommended Land Pattern (C)	1.50mm Nom.

Electrical Characteristics		
Inductance	220nH ±5% at 25.2MHz	
Rated Current	430mA	
DC Resistance [Typ.]		
DC Resistance [Max.]	500mΩ	
Self Resonant Frequency [Min.]	450MHz	
Self Resonant Frequency [Typ.]		
Q [Min.]	30 at 25.2MHz	
Q [Typ.]		

Other			
Operating Temp. Range (Including Self-Temp. Rise)	-40 to 105°C		
	Wave (Flow)		
Soldering Method	Reflow		
	Iron Soldering		
AEC-Q200	YES		
Packing	Embossed (Plastic)Taping [180mm Reel]		
Package Quantity	2000pcs		
Weight	0.025g		

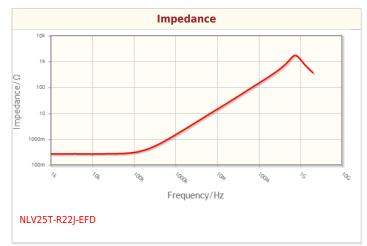
<sup>!</sup> Images are for reference only and show exemplary products.

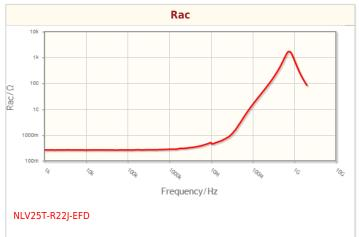
<sup>!</sup> This PDF document was created based on the data listed on the TDK Corporation website.

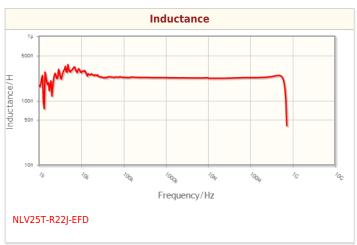
 $<sup>! \ \</sup>mbox{All specifications}$  are subject to change without notice.

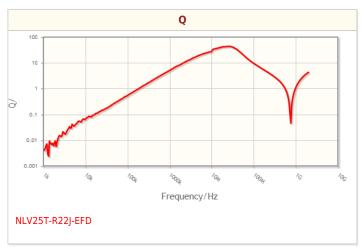
RoHS Reach Halogen Free Pb Free

## Characteristic Graphs(This is reference data, and does not guarantee the products characteristics.)









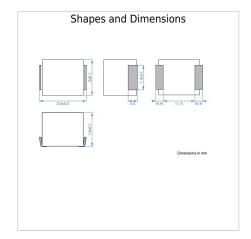
<sup>!</sup> Images are for reference only and show exemplary products.

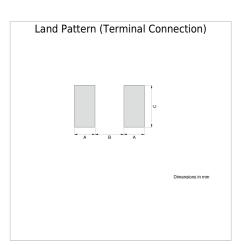
<sup>!</sup> This PDF document was created based on the data listed on the TDK Corporation website.

<sup>!</sup> All specifications are subject to change without notice.

RoHS Reach Halogen Free Pb Free

## **Associated Images**





<sup>!</sup> Images are for reference only and show exemplary products.

<sup>!</sup> This PDF document was created based on the data listed on the TDK Corporation website.

 $<sup>! \ \</sup>mbox{All specifications}$  are subject to change without notice.