RoHS Reach Halogen Free Pb Free



Applications	Commercial Grade		
Feature	Multilayer  Non-Mag Core Non-Magnetic Core (Dielectric Ceramic)		
Series   Type	MLG		
Status	Production		
Brand	TDK		



	Size
Length(L)	1.00mm ±0.05mm
Width(W)	0.50mm ±0.05mm
Thickness   Height	0.50mm ±0.05mm
Recommended Land Pattern (A)	0.50mm Nom.
Recommended Land Pattern (B)	0.40mm Nom.
Recommended Land Pattern (C)	0.50mm Nom.

Electrical Characteristics		
Inductance	1.3nH ±0.2nH at 100MHz	
Rated Current	1A	
DC Resistance [Typ.]	40mΩ	
DC Resistance [Max.]	100mΩ	
Self Resonant Frequency [Min.]	8GHz	
Self Resonant Frequency [Typ.]	11.7GHz	
Q [Min.]	7 at 100MHz	
Q [Typ.]	11 at 100MHz	

Other			
Operating Temp. Range (Including Self-Temp. Rise)	-55 to 125°C		
Soldering Method	Reflow		
Soldering Method	Iron Soldering		
AEC-Q200	NO		
Packing	Punched (Paper)Taping [180mm Reel, Tape width 8mm]		
Package Quantity	10000pcs		
Weight	0.001g		

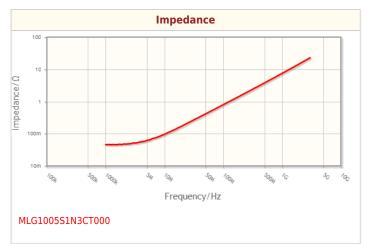
 $<sup>!\ \</sup>mbox{Images}$  are for reference only and show exemplary products.

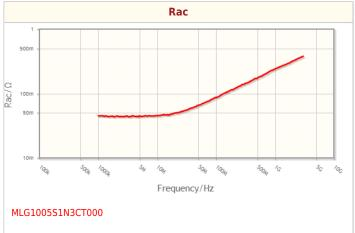
<sup>!</sup> This PDF document was created based on the data listed on the TDK Corporation website.

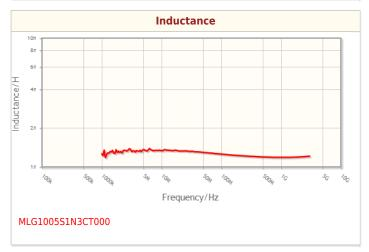
<sup>!</sup> All specifications are subject to change without notice.

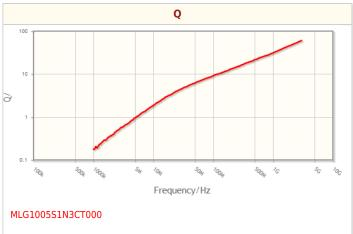
RoHS Reach Halogen Free Pb Free

## Characteristic Graphs(This is reference data, and does not guarantee the products characteristics.)







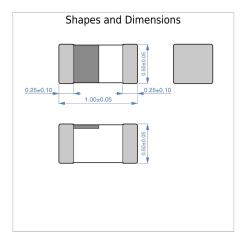


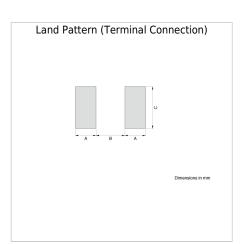
 $<sup>!\ \</sup>mbox{lmages}$  are for reference only and show exemplary products.

<sup>!</sup> This PDF document was created based on the data listed on the TDK Corporation website.

<sup>!</sup> All specifications are subject to change without notice.

## **Associated Images**





 $<sup>!\ \</sup>mbox{Images}$  are for reference only and show exemplary products.

<sup>!</sup> This PDF document was created based on the data listed on the TDK Corporation website.

<sup>!</sup> All specifications are subject to change without notice.