SMD / SMT Inductors (Coils)

VLS252010ET-2R2M

Applications	Commercial Grade
	Wire Wound Wire Wound
Feature	Shield Magnetic Shield Ferrite Core Ferrite Core
Series Type	VLS-E
	Production (Not Recommended for New Design)
Status	Recommended Alternate Part No. : $VLS252010CX-2R2M-1$ (Interchangeability is not guaranteed.)
Brand	тдк

Size				
Length(L)	2.50mm ±0.10mm			
Width(W)	2.00mm ±0.10mm			
Thickness Height	1.00mm Max.			
Recommended Land Pattern (A)	0.85mm Nom.			
Recommended Land Pattern (B)	0.80mm Nom.			
Recommended Land Pattern (C)	2.00mm Nom.			

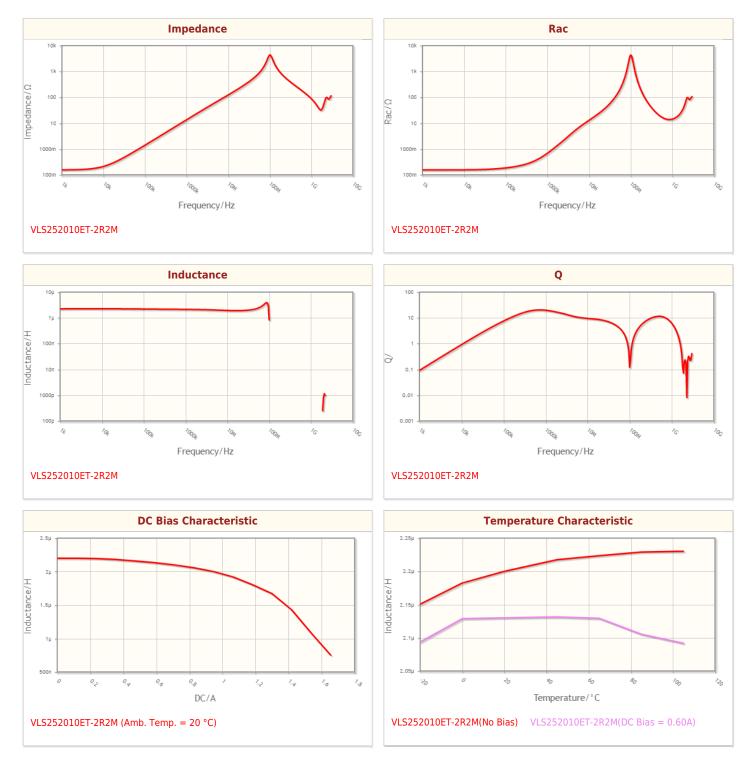
Electrical Characteristics				
Inductance	2.2µH ±20% at 1MHz			
Rated Current (L Change) [Typ.]	1.3A (30% Down)			
Rated Current (L Change) [Max.]	1.2A (30% Down)			
Rated Current (Temperature Rise) [Typ.]	1.2A (40°C Rise)			
Rated Current (Temperature Rise) [Max.]				
DC Resistance [Typ.]	158mΩ			
DC Resistance [Max.]	190mΩ			
Self Resonant Frequency [Min.]				
Self Resonant Frequency [Typ.]				
Q [Min.]				
Q [Typ.]				

Other			
Operating Temp. Range (Including Self-Temp. Rise)	-40 to 105°C		
Soldering Method	Reflow		
AEC-Q200	NO		
Packing	Embossed (Plastic)Taping [180mm Reel]		
Package Quantity	2000pcs		
Weight	0.017g		

! Images are for reference only and show exemplary products.

! This PDF document was created based on the data listed on the TDK Corporation website.

Characteristic Graphs(This is reference data, and does not guarantee the products characteristics.)

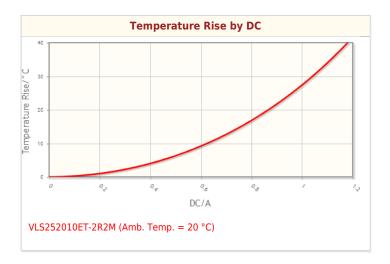


! Images are for reference only and show exemplary products.

! This PDF document was created based on the data listed on the TDK Corporation website.

RoHS Reach Halogen Free Pb Free

Characteristic Graphs(This is reference data, and does not guarantee the products characteristics.)




! Images are for reference only and show exemplary products.

! This PDF document was created based on the data listed on the TDK Corporation website.

RoHS Reach Halogen Free Pb Free

Associated Images



! Images are for reference only and show exemplary products.

! This PDF document was created based on the data listed on the TDK Corporation website.