SMD / SMT Inductors (Coils) MLG0402Q1N3CT000

Applications	Commercial Grade	
Feature	Multilayer Non-Mag Core Non-Magnetic Core (Dielectric Ceramic)	
	High Q High Q	- \
Series Type	MLG-Q	_
Status	Production	
Brand	ток	

Size		
Length(L)	0.40mm ±0.02mm	
Width(W)	0.20mm ±0.02mm	
Thickness Height	0.20mm ±0.02mm	
Recommended Land Pattern (A)	0.15mm to 0.20mm	
Recommended Land Pattern (B)	0.20mm Nom.	
Recommended Land Pattern (C)	0.18mm to 0.20mm	

Electrical Characteristics		
Inductance	1.3nH ±0.2nH at 100MHz	
Rated Current	250mA	
DC Resistance [Typ.]	280mΩ	
DC Resistance [Max.]	600mΩ	
Self Resonant Frequency [Min.]	10GHz	
Self Resonant Frequency [Typ.]	16GHz	
Q [Min.]	2 at 100MHz	
Q [Typ.]	3 at 100MHz	

Other		
Operating Temp. Range (Including Self-Temp. Rise)	-55 to 125°C	
Soldering Method	Reflow	
AEC-Q200	NO	
Packing	Punched (Paper)Taping [180mm Reel, Tape width 8mm]	
Package Quantity	20000pcs	
Weight	0.00007g	

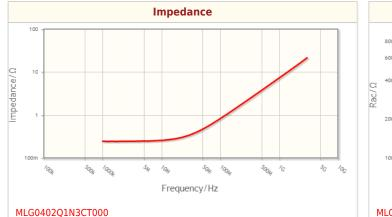
! Images are for reference only and show exemplary products.

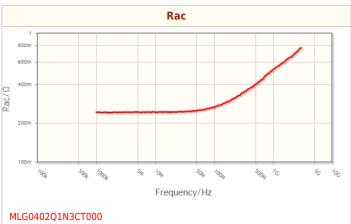
! This PDF document was created based on the data listed on the TDK Corporation website.

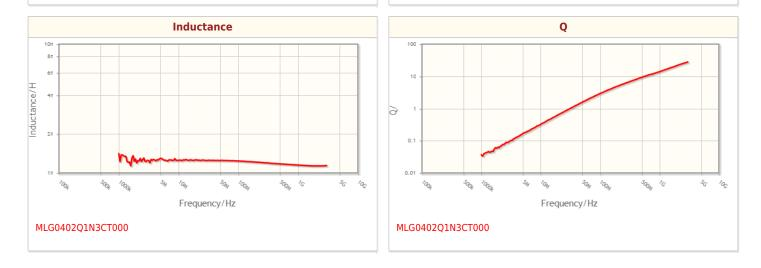
! All specifications are subject to change without notice.

Copyright(c) TDK Corporation. All rights reserved. Downloaded from Arrow.com.

Characteristic Graphs(This is reference data, and does not guarantee the products characteristics.)







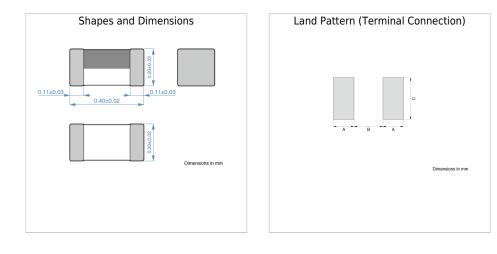
! Images are for reference only and show exemplary products.

! This PDF document was created based on the data listed on the TDK Corporation website.

! All specifications are subject to change without notice.

RoHS Reach Halogen Free Pb Free

Associated Images



! Images are for reference only and show exemplary products.

! This PDF document was created based on the data listed on the TDK Corporation website.

! All specifications are subject to change without notice.