RoHS Reach Halogen Free Pb Free



MLG0603P6N2JTD25

Applications	Automotive Grade	
Feature	AEC-Q200 AEC-Q200	
	Multilayer Non Mary Care Non Margnetic Core (Dielectric Coremic)	
	Non-Mag Core Non-Magnetic Core (Dielectric Ceramic)	
	High Q High Q	
Series Type	MLG-P	
Status	Production	
Brand	TDK	



9	Size
Length(L)	0.60mm ±0.03mm
Width(W)	0.30mm ±0.03mm
Thickness Height	0.30mm ±0.03mm
Recommended Land Pattern (A)	0.25mm Nom.
Recommended Land Pattern (B)	0.30mm Nom.
Recommended Land Pattern (C)	0.30mm Nom.

Electrical Characteristics		
Inductance	6.2nH ±5% at 500MHz	
Rated Current	300mA	
DC Resistance [Typ.]	590mΩ	
DC Resistance [Max.]	700mΩ	
Self Resonant Frequency [Min.]	4GHz	
Self Resonant Frequency [Typ.]	6.3GHz	
Q [Min.]	14 at 500MHz	
Q [Typ.]	16 at 500MHz	

Other			
Operating Temp. Range (Including Self-Temp. Rise)	-55 to 125°C		
Soldering Method	Reflow		
AEC-Q200	YES		
Packing	Punched (Paper)Taping [180mm Reel, Tape width 8mm]		
Package Quantity	15000pcs		
Weight	0.0002g		

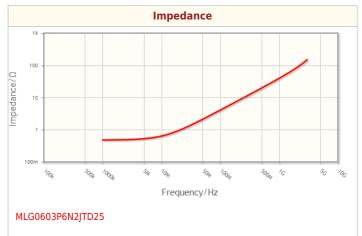
 $^{!\ \}mbox{Images}$ are for reference only and show exemplary products.

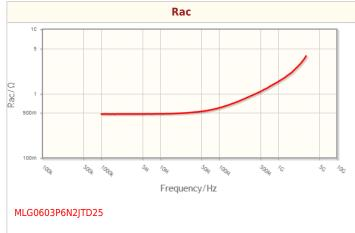
[!] This PDF document was created based on the data listed on the TDK Corporation website.

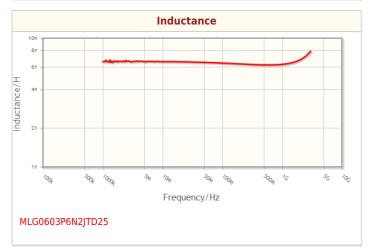
[!] All specifications are subject to change without notice.

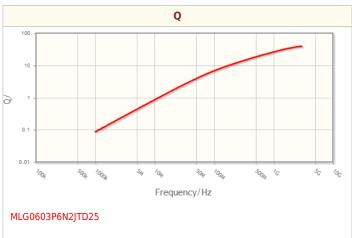
RoHS Reach Halogen Free Pb Free

Characteristic Graphs(This is reference data, and does not guarantee the products characteristics.)







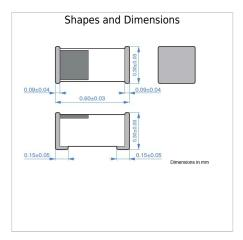


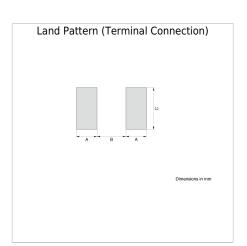
[!] Images are for reference only and show exemplary products.

[!] This PDF document was created based on the data listed on the TDK Corporation website.

[!] All specifications are subject to change without notice.

Associated Images





 $^{!\ \}mbox{Images}$ are for reference only and show exemplary products.

[!] This PDF document was created based on the data listed on the TDK Corporation website.

[!] All specifications are subject to change without notice.