

Inductors for power circuits **Wound metal VLS-HBX** series









VLS4012HBX type















FEATURES

- O Magnetic shield type wound inductor for power circuits using a metallic magnetic material.
- O High magnetic shield construction and compatible with high-density mounting.
- O Larger current was achieved by the metallic magnetic material.
- Operating temperature range: -40 to +105°C (including self-temperature rise)

APPLICATION

O HDD, SSD, DVC, DSC, mobile display panels, smart phones, tablet terminal, portable game devices, compact power supply modules, other

PART NUMBER CONSTRUCTION



CHARACTERISTICS SPECIFICATION TABLE

L		Measuring frequency	DC resista	ance	Rated cur	rent*			Part No.
					Isat		Itemp		
(µH)	Tolerance	(MHz)	(Ω)max.	(Ω)typ.	(A)max.	(A)typ.	(A)max.	(A)typ.	
0.68	±20%	1	0.044	0.037	7.38	8.20	5.36	5.95	VLS4012HBX-R68M
1.0	±20%	1	0.053	0.044	6.80	7.55	5.27	5.86	VLS4012HBX-1R0M
1.5	±20%	1	0.066	0.055	5.59	6.21	4.07	4.52	VLS4012HBX-1R5M
2.2	±20%	1	0.094	0.078	4.68	5.20	3.35	3.72	VLS4012HBX-2R2M
3.3	±20%	1	0.119	0.099	3.76	4.18	3.00	3.33	VLS4012HBX-3R3M
4.7	±20%	1	0.159	0.138	3.24	3.60	2.49	2.77	VLS4012HBX-4R7M
6.8	±20%	1	0.208	0.181	2.76	3.07	2.12	2.36	VLS4012HBX-6R8M
10	±20%	1	0.338	0.294	2.12	2.36	1.64	1.82	VLS4012HBX-100M
15	±20%	1	0.503	0.437	1.76	1.95	1.37	1.52	VLS4012HBX-150M
22	±20%	1	0.684	0.595	1.41	1.57	1.15	1.28	VLS4012HBX-220M

^{*} Rated current: smaller value of either lsat or Itemp.

Isat: When based on the inductance change rate (30% below the initial L value)

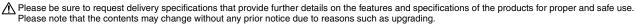
Itemp: When based on the temperature increase (temperature increase of 40°C by self heating)

Measurement equipment

Measurement item	Product No.	Manufacturer
L	4294A	Keysight Technologies
DC resistance	34420A	Hewlett-Packard
Rated current Isat	4285A+42841A+42842C	Keysight Technologies

^{*} Equivalent measurement equipment may be used.

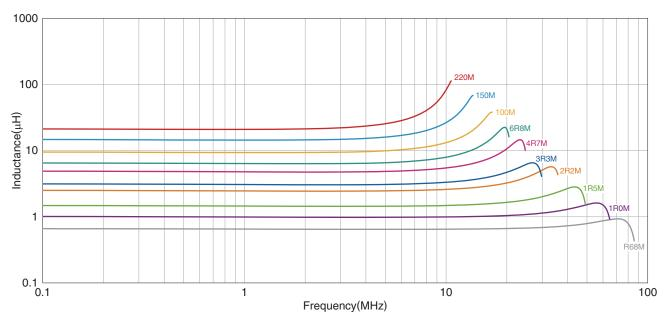






VLS4012HBX type

L FREQUENCY CHARACTERISTICS

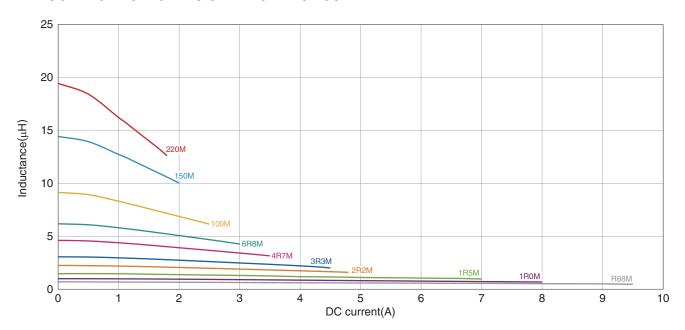


Measurement equipment

Product No.	Manufacturer
4294A	Keysight Technologies

^{*} Equivalent measurement equipment may be used.

■INDUCTANCE VS. DC BIAS CHARACTERISTICS



Measurement equipment

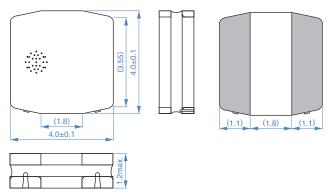
Product No.	Manufacturer
4285A+42841A+42842C	Keysight Technologies

^{*} Equivalent measurement equipment may be used.



VLS4012HBX type

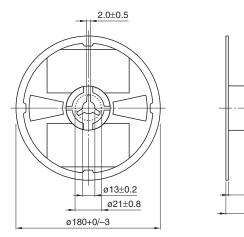
SHAPE & DIMENSIONS



Dimensions in mm

■ PACKAGING STYLE

□REEL DIMENSIONS

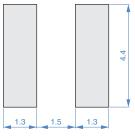


Dimensions in mm

13.0±0.3

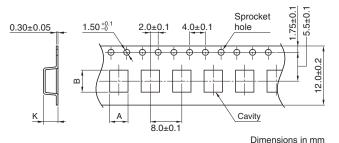
17.0±1.4

■ RECOMMENDED LAND PATTERN



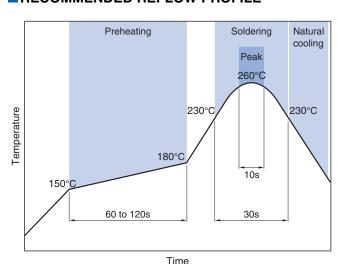
Dimensions in mm

TAPE DIMENSIONS



Туре	Α	В	K
VLS4012HBX	4.25±0.05	4.25±0.05	1.35±0.1

■ RECOMMENDED REFLOW PROFILE



□PACKAGE QUANTITY

Package quantity	1000 pcs/reel

■ TEMPERATURE RANGE, INDIVIDUAL WEIGHT

Operating	Storage	Individual	
temperature range*	temperature range**	weight	
-40 to 105 °C	−40 to 105 °C	92 mg	

Operating temperature range includes self-temperature rise.

(3/4)

^{**} The storage temperature range is for after the assembly.



REMINDERS FOR USING THESE PRODUCTS

Before using these products, be sure to request the delivery specifications.

SAFETY REMINDERS

Please pay sufficient attention to the warnings for safe designing when using this products.

⚠ REMINDERS	
The storage period is within 12 months. Be sure to follow the storage conditions (temperature: 5 to 30°C, humidity: 10 to 75% less). If the storage period elapses, the soldering of the terminal electrodes may deteriorate.	RH or
Do not use or store in locations where there are conditions such as gas corrosion (salt, acid, alkali, etc.).	
Before soldering, be sure to preheat components. The preheating temperature should be set so that the temperature difference between the solder temperature and chip temperature not exceed 150°C.	erature
Soldering corrections after mounting should be within the range of the conditions determined in the specifications. If overheated, a short circuit, performance deterioration, or lifespan shortening may occur.	
When embedding a printed circuit board where a chip is mounted to a set, be sure that residual stress is not given to the chip the overall distortion of the printed circuit board and partial distortion such as at screw tightening portions.	due to
Self heating (temperature increase) occurs when the power is turned ON, so the tolerance should be sufficient for the set tl design.	hermal
Carefully lay out the coil for the circuit board design of the non-magnetic shield type. A malfunction may occur due to magnetic interference.	
Use a wrist band to discharge static electricity in your body through the grounding wire.	
Do not expose the products to magnets or magnetic fields.	
Do not use for a purpose outside of the contents regulated in the delivery specifications.	
The products listed on this catalog are intended for use in general electronic equipment (AV equipment, telecommunications ment, home appliances, amusement equipment, computer equipment, personal equipment, office equipment, measurement ment, industrial robots) under a normal operation and use condition. The products are not designed or warranted to meet the requirements of the applications listed below, whose performance and/of the requirements of the application or trouble could cause serious damage to support the property.	equip- or qual-

- (1) Aerospace/aviation equipment
- (2) Transportation equipment (cars, electric trains, ships, etc.)
- (3) Medical equipment
- (4) Power-generation control equipment

set forth in the each catalog, please contact us.

- (5) Atomic energy-related equipment
- (6) Seabed equipment
- (7) Transportation control equipment

- (8) Public information-processing equipment
- (9) Military equipment
- (10) Electric heating apparatus, burning equipment
- (11) Disaster prevention/crime prevention equipment
- (12) Safety equipment
- (13) Other applications that are not considered general-purpose applications

When designing your equipment even for general-purpose applications, you are kindly requested to take into consideration securing protection circuit/device or providing backup circuits in your equipment.

If you intend to use the products in the applications listed below or if you have special requirements exceeding the range or conditions