SMD / SMT Inductors (Coils) NLCV32T-220K-PF

Applications	Commercial Grade	
Feature	No Directivity No Directivity Wire Wound Wire Wound	
Series Type	Ferrite Core	383
Series Type	Production (Not Recommended for New Design)	
Status	Recommended Alternate Part No. : <u>NLCV32T-220K-EF</u> (Interchangeability is not guaranteed.)	
Brand	ток	

Size		
Length(L)	3.20mm ±0.20mm	
Width(W)	2.50mm ±0.20mm	
Thickness Height	2.20mm ±0.20mm	
Recommended Land Pattern (A)	1.20mm Nom.	
Recommended Land Pattern (B)	2.00mm Nom.	
Recommended Land Pattern (C)	2.00mm Nom.	

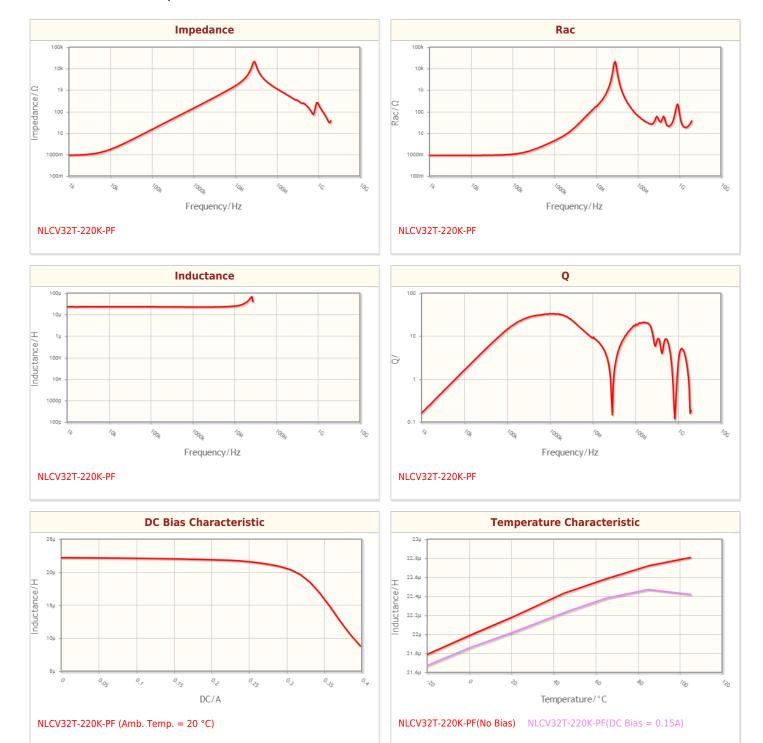
Electrical Characteristics				
Inductance	22µH ±10% at 2.52MHz			
Rated Current	300mA			
DC Resistance [Typ.]	770mΩ			
DC Resistance [Max.]	1.001Ω			
Self Resonant Frequency [Min.]	21MHz			
Self Resonant Frequency [Typ.]				
Q [Min.]				
Q [Typ.]	15 at 2.52MHz			

Other		
Operating Temp. Range (Including Self-Temp. Rise)	-40 to 105°C	
	Wave (Flow)	
Soldering Method	Reflow	
	Iron Soldering	
AEC-Q200	NO	
Packing	Embossed (Plastic)Taping [180mm Reel]	
Package Quantity	2000pcs	
Weight	0.05g	

! Images are for reference only and show exemplary products.

! This PDF document was created based on the data listed on the TDK Corporation website.

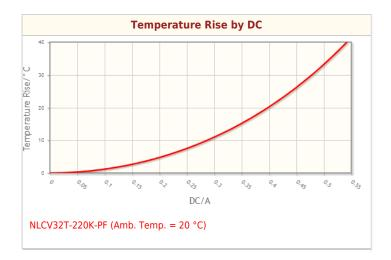
Characteristic Graphs(This is reference data, and does not guarantee the products characteristics.)



! Images are for reference only and show exemplary products.

! This PDF document was created based on the data listed on the TDK Corporation website.

Characteristic Graphs(This is reference data, and does not guarantee the products characteristics.)

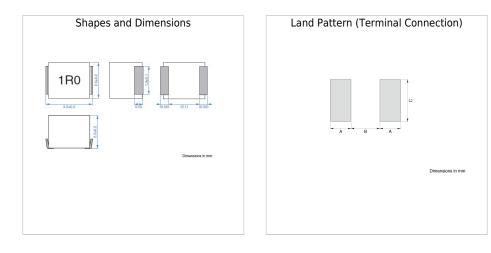


! Images are for reference only and show exemplary products.

! This PDF document was created based on the data listed on the TDK Corporation website.

RoHS Reach Halogen Free

Associated Images



! Images are for reference only and show exemplary products.

! This PDF document was created based on the data listed on the TDK Corporation website.