SMD / SMT Inductors (Coils) VLF10040T-4R7N5R4

Applications	Commercial Grade		
Feature	Wire Wound Shield Magnetic Shield		
	Ferrite Core	251	
Series Type	VLF	*	
Status	Obsolete	Ka som	
	Recommended Alternate Part No. : <u>CLF10040T-4R7N-D</u> (Interchangeability is not		
	guaranteed.)		
	Discontinue Issue Date : May.18, 2017		
	Last Purchase Order Date : Mar.29, 2019		
	Last Shipment Date : Sep.30, 2019		
Brand	трк		

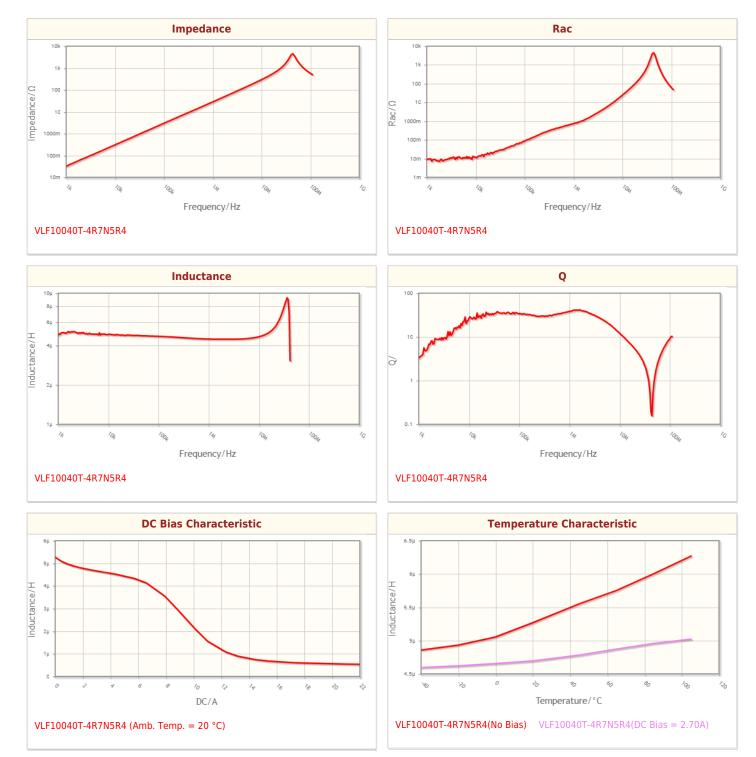
Size		
Length(L)	10.00mm Nom.	
Width(W)	9.70mm Nom.	
Thickness Height	4.00mm Max.	
Recommended Land Pattern (A)	1.70mm Nom.	
Recommended Land Pattern (B)	7.30mm Nom.	
Recommended Land Pattern (C)	3.60mm Nom.	

Electrical Characteristics				
Inductance	4.7µH ±30% at 100kHz			
Rated Current (L Change) [Typ.]				
Rated Current (L Change) [Max.]	5.4A (30% Down)			
Rated Current (Temperature Rise) [Typ.]	5.6A (40°C Rise)			
Rated Current (Temperature Rise) [Max.]				
DC Resistance [Typ.]	12.7mΩ			
DC Resistance [Max.]	15.3mΩ			
Self Resonant Frequency [Min.]				
Self Resonant Frequency [Typ.]				
Q [Min.]				
Q [Typ.]				

Other			
Operating Temp. Range (Including Self-Temp. Rise)	-40 to 105°C		
Soldering Method	Reflow		
AEC-Q200	NO		
Packing	Embossed (Plastic)Taping [330mm Reel]		
Images are for reference only and show exemplary products. Package Outantity I This PDF document was created based on the data listed on the TDK Corporation website	500pcs		
All specifications are subject to change without notice.	1.27g		

Copyright(c) TDK Corporation. All rights reserved. Downloaded from Arrow.com.

Characteristic Graphs(This is reference data, and does not guarantee the products characteristics.)

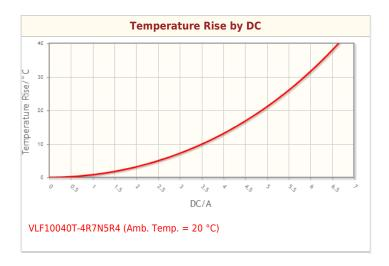


 $!\ \mbox{Images}$ are for reference only and show exemplary products.

! This PDF document was created based on the data listed on the TDK Corporation website.

! All specifications are subject to change without notice.

Characteristic Graphs(This is reference data, and does not guarantee the products characteristics.)



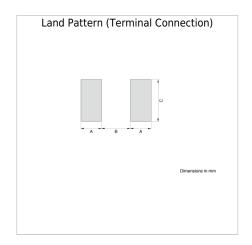
! Images are for reference only and show exemplary products.

! This PDF document was created based on the data listed on the TDK Corporation website.

 $! \ \mbox{All specifications} \ \mbox{are subject to change without notice.}$

RoHS Reach Pb Free

Associated Images



! Images are for reference only and show exemplary products.

! This PDF document was created based on the data listed on the TDK Corporation website.

 $! \ \mbox{All specifications} \ \mbox{are subject to change without notice.}$