## SMD / SMT Inductors (Coils) MLG1005S3N6BT000

Applications	Commercial Grade	
Feature	Multilayer Non-Mag Core Non-Magnetic Core (Dielectric Ceramic)	
Series   Type	MLG	
Status	Production	
Brand	ток	

	Size
Length(L)	1.00mm ±0.05mm
Width(W)	0.50mm ±0.05mm
Thickness   Height	0.50mm ±0.05mm
Recommended Land Pattern (A)	0.50mm Nom.
Recommended Land Pattern (B)	0.40mm Nom.
Recommended Land Pattern (C)	0.50mm Nom.

Electrical Characteristics		
Inductance	3.6nH ±0.1nH at 100MHz	
Rated Current	700mA	
DC Resistance [Typ.]	90mΩ	
DC Resistance [Max.]	200mΩ	
Self Resonant Frequency [Min.]	5GHz	
Self Resonant Frequency [Typ.]	6.7GHz	
Q [Min.]	8 at 100MHz	
Q [Typ.]	11 at 100MHz	

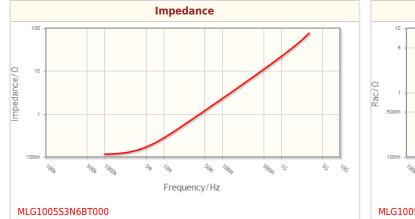
Other			
Operating Temp. Range (Including Self-Temp. Rise)	-55 to 125°C		
Coldering Mathed	Reflow		
Soldering Method	Iron Soldering		
AEC-Q200	NO		
Packing	Punched (Paper)Taping [180mm Reel, Tape width 8mm]		
Package Quantity	10000pcs		
Weight	0.001g		

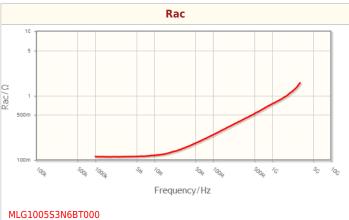
! Images are for reference only and show exemplary products.

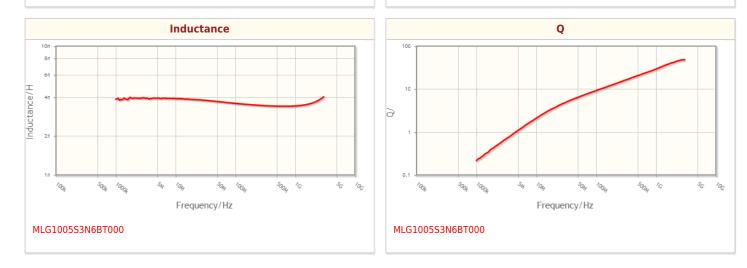
! This PDF document was created based on the data listed on the TDK Corporation website.

! All specifications are subject to change without notice.

## Characteristic Graphs(This is reference data, and does not guarantee the products characteristics.)







! Images are for reference only and show exemplary products.

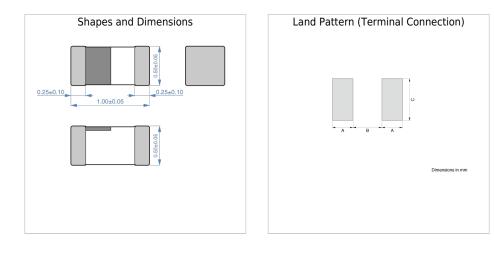
! This PDF document was created based on the data listed on the TDK Corporation website.

! All specifications are subject to change without notice.

 $\begin{array}{l} \mbox{Copvright(c) TDK Corporation. All rights reserved.} \\ \mbox{Downloaded from } \underline{\mbox{Arrow.com.}} \end{array}$ 

RoHS Reach Halogen Free Pb Free

## Associated Images



! Images are for reference only and show exemplary products.

! This PDF document was created based on the data listed on the TDK Corporation website.

! All specifications are subject to change without notice.