## SMD / SMT Inductors (Coils) MLG0603P2N8CT000

Applications	Commercial Grade	
Feature	Multilayer Multilayer Non-Mag Core Non-Magnetic Core (Dielectric Ceramic) High Q High Q	
Series   Type	MLG-P	
Status Brand	TDK	

Size		
Length(L)	0.60mm ±0.03mm	
Width(W)	0.30mm ±0.03mm	
Thickness   Height	0.30mm ±0.03mm	
Recommended Land Pattern (A)	0.25mm Nom.	
Recommended Land Pattern (B)	0.30mm Nom.	
Recommended Land Pattern (C)	0.30mm Nom.	

Electrical Characteristics		
Inductance	2.8nH ±0.2nH at 500MHz	
Rated Current	500mA	
DC Resistance [Typ.]	100mΩ	
DC Resistance [Max.]	200mΩ	
Self Resonant Frequency [Min.]	7.5GHz	
Self Resonant Frequency [Typ.]	9.9GHz	
Q [Min.]	14 at 500MHz	
Q [Typ.]	17 at 500MHz	

Other		
Operating Temp. Range (Including Self-Temp. Rise)	-55 to 125°C	
Soldering Method	Reflow	
AEC-Q200	NO	
Packing	Punched (Paper)Taping [180mm Reel, Tape width 8mm]	
Package Quantity	15000pcs	
Weight	0.0002g	

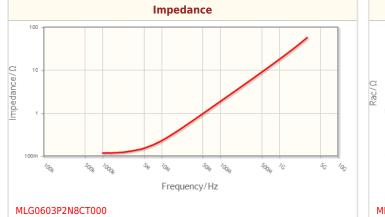
! Images are for reference only and show exemplary products.

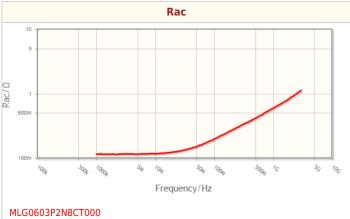
! This PDF document was created based on the data listed on the TDK Corporation website.

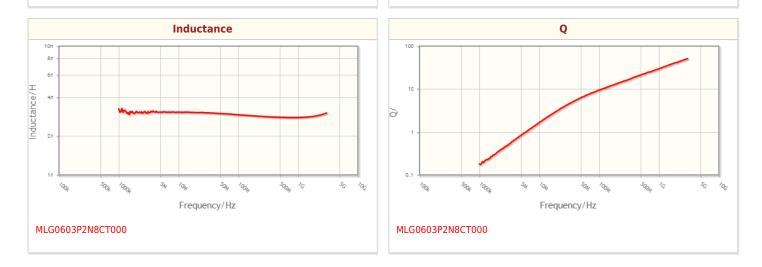
! All specifications are subject to change without notice.

 $\begin{array}{l} \mbox{Copvright(c) TDK Corporation. All rights reserved.} \\ \mbox{Downloaded from } \hline \mbox{Arrow.com.} \end{array}$ 

## Characteristic Graphs(This is reference data, and does not guarantee the products characteristics.)





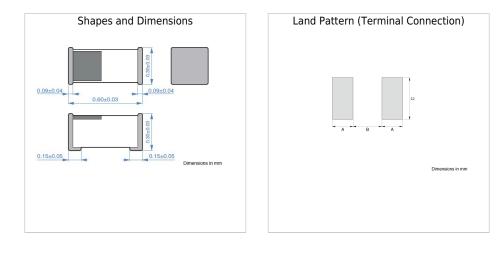


! Images are for reference only and show exemplary products.

! This PDF document was created based on the data listed on the TDK Corporation website.

 $! \ \mbox{All specifications} \ \mbox{are subject to change without notice.}$ 

## Associated Images



! Images are for reference only and show exemplary products.

! This PDF document was created based on the data listed on the TDK Corporation website.

! All specifications are subject to change without notice.