SMD / SMT Inductors (Coils) NLCV25T-2R2M-EFR

Applications	Commercial Grade	
Feature	No Directivity Wire Wound Ferrite Core	
Series Type	NLCV25-EFR	
Status	Production	
Brand	ТДК	



Size		
Length(L)	2.50mm ±0.20mm	
Width(W)	2.00mm ±0.10mm	
Thickness Height	1.80mm ±0.10mm	
Recommended Land Pattern (A)	1.00mm Nom.	
Recommended Land Pattern (B)	1.50mm Nom.	
Recommended Land Pattern (C)	1.50mm Nom.	

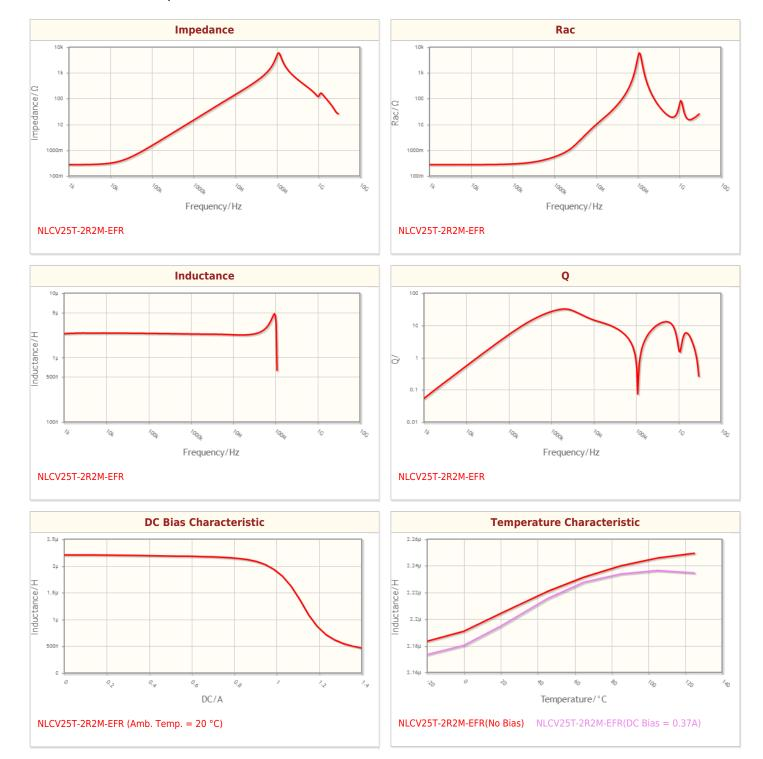
Electrical Characteristics			
Inductance	2.2µH ±20% at 7.96MHz		
Rated Current	730mA		
DC Resistance [Typ.]	270mΩ		
DC Resistance [Max.]	324mΩ		
Self Resonant Frequency [Min.]	68MHz		
Self Resonant Frequency [Typ.]			
Q [Min.]			
Q [Typ.]	10 at 7.96MHz		

Other			
Operating Temp. Range (Including Self-Temp. Rise)	-40 to 125°C		
	Wave (Flow)		
Soldering Method	Reflow		
	Iron Soldering		
AEC-Q200	NO		
Packing	Embossed (Plastic)Taping [180mm Reel]		
Package Quantity	2000pcs		
Weight	0.025g		

! Images are for reference only and show exemplary products.

! This PDF document was created based on the data listed on the TDK Corporation website.

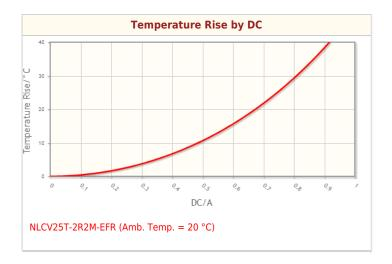
Characteristic Graphs(This is reference data, and does not guarantee the products characteristics.)



! Images are for reference only and show exemplary products.

! This PDF document was created based on the data listed on the TDK Corporation website.

Characteristic Graphs(This is reference data, and does not guarantee the products characteristics.)

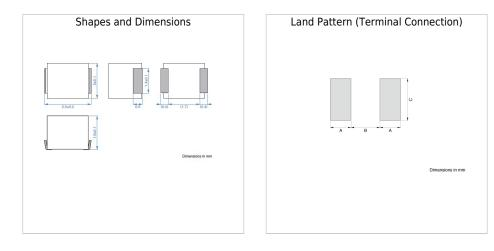


! Images are for reference only and show exemplary products.

! This PDF document was created based on the data listed on the TDK Corporation website.

RoHS Reach Halogen Free Pb Free

Associated Images



! Images are for reference only and show exemplary products.

! This PDF document was created based on the data listed on the TDK Corporation website.