
## SMD / SMT Inductors (Coils) NLV25T-470J-EFD

Applications	Automotive Grade
Feature	AEC-Q200 AEC-Q200
	No Directivity No Directivity
	Wire Wound Wire Wound
	Ferrite Core
Series   Type	NLV25-EFD
Status	Production
Brand	ТДК



Size		
Length(L)	2.50mm ±0.20mm	
Width(W)	2.00mm ±0.10mm	
Thickness   Height	1.80mm ±0.10mm	
Recommended Land Pattern (A)	1.00mm Nom.	
Recommended Land Pattern (B)	1.50mm Nom.	
Recommended Land Pattern (C)	1.50mm Nom.	

Electrical Characteristics			
Inductance	47µH ±5% at 2.52MHz		
Rated Current	80mA		
DC Resistance [Typ.]			
DC Resistance [Max.]	11.1Ω		
Self Resonant Frequency [Min.]	17MHz		
Self Resonant Frequency [Typ.]			
Q [Min.]	20 at 2.52MHz		
Q [Typ.]			

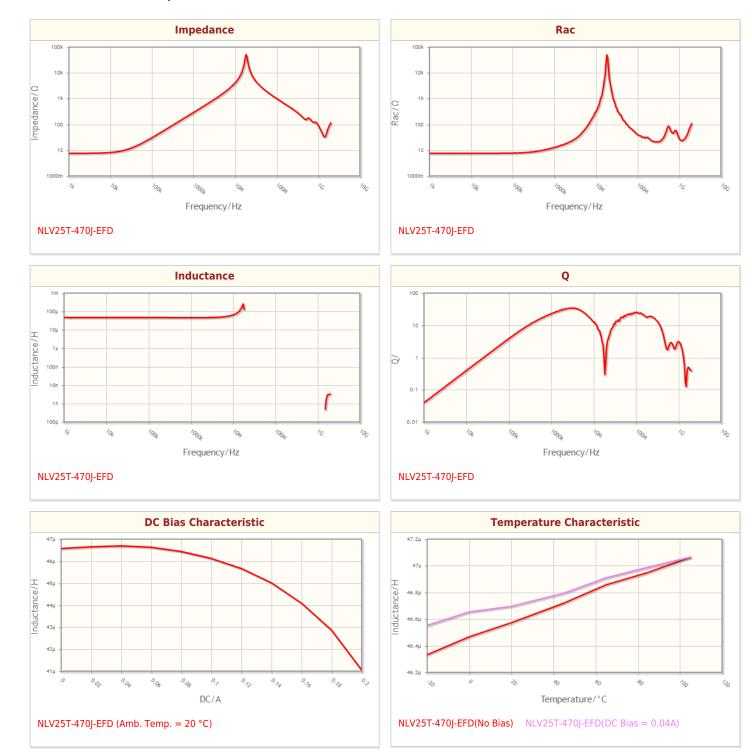
Other		
Operating Temp. Range (Including Self-Temp. Rise)	-40 to 105°C	
	Wave (Flow)	
Soldering Method	Reflow	
	Iron Soldering	
AEC-Q200	YES	
Packing	Embossed (Plastic)Taping [180mm Reel]	
Package Quantity	2000pcs	
Weight	0.025g	

! Images are for reference only and show exemplary products.

! This PDF document was created based on the data listed on the TDK Corporation website.

 $! \ \mbox{All specifications} \ \mbox{are subject to change without notice}.$ 

## Characteristic Graphs(This is reference data, and does not guarantee the products characteristics.)

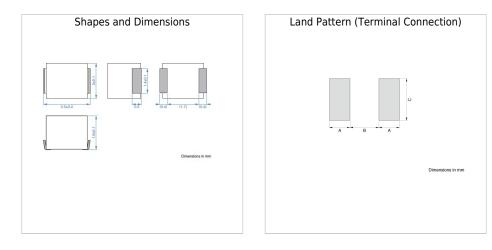


! Images are for reference only and show exemplary products.

! This PDF document was created based on the data listed on the TDK Corporation website.

! All specifications are subject to change without notice.

## Associated Images



! Images are for reference only and show exemplary products.

! This PDF document was created based on the data listed on the TDK Corporation website.

! All specifications are subject to change without notice.