# **SMD Aluminum Hybrid Electrolytic Capacitors**

# **AHC Series**





#### **FEATURES**

- · Low ESR
- · High Ripple Current Resistance
- 125°C, 4000 hours
- · RoHS compliant

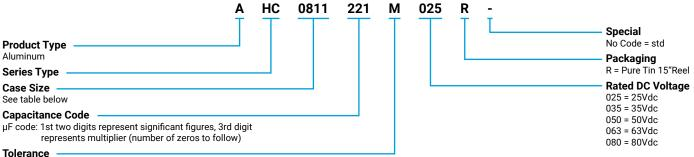




### **APPLICATIONS**

 Commercial/Industrial power supply applications requiring high capacitance in energy-dense, in small-volume packages with a low ESR

## **HOW TO ORDER**

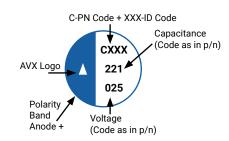


M = ±20%

# **CASE DIMENSIONS** millimeters (inches)

Code	D±0.50 (0.020)	L±0.50 (0.020)	A±0.20 (0.008)	B±0.20 (0.008)	C±0.20 (0.008)	R	P±0.30 (0.012)	V max
0609	6.30	9.30	6.60	6.60	7.30	0.50-0.80	2.00	0.30
	(0.248)	(0.366)	(0.260)	(0.260)	(0.287)	(0.020-0.031)	(0.080)	(0.012)
0811	8.00	11.50	8.30	8.30	9.00	0.70-1.10	3.20	0.30
	(0.315)	(0.453)	(0.327)	(0.327)	(0.354)	(0.028-0.043)	(0.126)	(0.012)
0812	8.00	12.00	8.30	8.30	9.00	0.70-1.10	3.20	0.30
	(0.315)	(0.472)	(0.327)	(0.327)	(0.354)	(0.028-0.043)	(0.126)	(0.012)
1012	10.00	12.50	10.30	10.30	11.00	0.70-1.30	4.50	0.30
	(0.394)	(0.492)	(0.406)	(0.406)	(0.433)	(0.028-0.051)	(0.177)	(0.012)

#### **MARKING**







## **TECHNICAL SPECIFICATIONS**

Category Temperature Range:	-55°C to +125°C	
Capacitance Range:	At 20°C,120Hz	15μF to 470μF
Capacitance Tolerance:	At 20°C,120Hz	±20%
Dissipation Factor (%)	Measurement Frequency: 120Hz at 20°C	Please see the ratings and part number reference table below
Leakage Current:	After 2 minutes at rated working voltage at 20°C*	I ≦ 0.01CV or 3μA, whichever is greater

<sup>\*</sup> Note: In the case of an anomalous reading, re-measure the leakage current after following voltage treatment: Voltage treatment: DC rated voltage to be applied to the capacitors for 120 minutes at 125°C.

# **SMD Aluminum Hybrid Electrolytic Capacitors**





## CAPACITANCE AND RATED VOLTAGE RANGE (FIGURES DENOTES CASE SIZE)

Capacitance			Rated Voltage DC (V <sub>R</sub> )					
μF	Code	25V	35V	50V	63V	80V		
15	150				0609			
22	220			0609				
47	470		0609	0811		0812		
68	680		0609					
100	101	0609						
220	221	0811	1012					
470	471	1012						

Released ratings

# **RATINGS & PART NUMBER REFERENCE**

AVX Part No.	Case Size	Capacitance (µF)	Rated Voltage (V)	DCL Max. (μA)	DF Max. (%)	ESR Max. @ 100kHz (mΩ)	100kHz RMS Current (mA)/125°C
			25 V	olt			
AHC0609101M025R	0609	100	25	25	12	30	1400
AHC0811221M025R	0811	220	25	55	12	27	1400
AHC1012471M025R	1012	470	25	117.5	12	20	2000
			35 V	olt			
AHC0609470M035R	0609	47	35	16.5	12	60	900
AHC0609680M035R	0609	68	35	23.8	12	40	1200
AHC1012221M035R	1012	220	35	77	12	30	1800
			50 V	olt			
AHC0609220M050R	0609	22	50	11	12	90	900
AHC0811470M050R	0811	47	50	23.5	12	35	1100
	63 Volt						
AHC0609150M063R	0609	15	63	9.5	12	100	800
			80 V	olt			
AHC0812470M080R	0812	47	80	37.6	12	40	1000

All technical data relates to an ambient temperature of +25C. Capacitance and DF are measured at 120Hz, 0.5RMS with DC bias of 2.2 volts. DCL is measured at rated voltage after 5 minutes.

## FREQUENCY COEFFICIENT OF PERMISSIBLE RIPPLE CURRENT

Frequency	120Hz ≦ F(Hz) < 1K	1K ≦ F(Hz) < 10K	10K ≤ F(Hz) < 100K	100K(Hz) ≦ F
Coefficient	0.05	0.30	0.70	1.00

## **QUALIFICATION TABLE**

Toot	AHC series (Temperature range -55°C to +125°C)						
Test	Condition		Characteristics				
	The following energia estimate shall be estimated when the	Visual Examination	no visible damage				
	The following specifications shall be satisfied when the capacitors are restored to normal temperature after storing	ΔC/C	≦ ±30% of the initial limit				
Endurance	them for 2000 hours under no-load at 125±2°C. The rated voltage with ripple current is applied for 4000 hours at 125°C.	DF	≦ 200% of the initial specified limit				
		ESR	≦ 200% of the initial specified limit				
		DCL	≦ Initial specified limit or less				
		Visual Examination	≦ no visible damage				
Humidity	The following specifications shall be satisfied when the rated voltage is applied for 2000 hours at 85±2°C and 85 to 90% RH.	ΔC/C	≦ ±30% of the initial limit				
Resistance		DF	≦ 200% of the initial specified limit				
(On-Load)	voltage is applied for 2000 flours at 8312 C and 83 to 90 % Ki i.	ESR	≦ 200% of the initial specified limit				
		DCL	≦ Initial specified limit or less				

# **SMD Aluminum Hybrid Electrolytic Capacitors**

# **AHC Series**

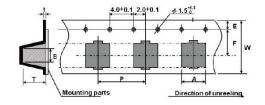


### **STORAGE**

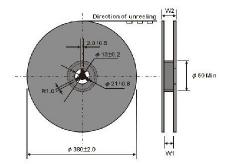
- 1. It is recommended to keep capacitors between the ambient temperatures of 5°C to 35°C (If between 35 to 85°C, it should be less than three months), and the relative humidity of 75% or below.
- 2. Confirm that the environment does not have any of the following conditions:
  - · Damp conditions such as water, saltwater spray, or oil spray or fumes. High humidity or humidity condensation situations.
  - In an atmosphere filled with toxic gasses (such as hydrogen sulfide, sulfurous acid, nitrous acid, chlorine, ammonia, etc.).
  - Being exposed to direct sunlight, ozone, ultraviolet ray, or radiation.
  - · Being exposed to acidic or alkaline solutions.
  - · Under severe conditions where vibration and / or mechanical shock exceed the applicable ranges of the specification.
- Storage time:
  - · Before unseal: within 1 year after delivery
  - · After seal: within 1 month from opening

## **PACKAGE TAPE DIMENSIONS** units (mm)

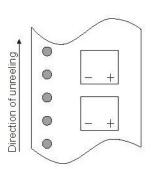
	Size Code	A±0.20	B±0.20	W±0.30	F±0.10	E±0.10	P±0.10	t±0.10	T±0.20
ĺ	0609	7.0	7.0	16.0	7.5	1.75	12.0	0.4	10.0
ſ	0811	8.7	8.7	24.0	11.5	1.75	16.0	0.4	12.0
ĺ	0812	8.7	8.7	24.0	11.5	1.75	16.0	0.4	13.0
	1012	10.7	10.7	24.0	11.5	1.75	16.0	0.4	13.0-13.5



# **REEL**



#### **POLARITY**



### **DIMENSIONS** units (mm)

Size Code	W1±1.00	W2±1.00	Qty./Reel
0609	18.0	22.0	800
0811	26.0	31.0	500
0812	26.0	31.0	500
1012	26.0	31.0	500

061421