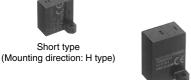
Panasonic ideas for life

Active inflared (area reflective) human detection sensor

MA MOTION SENSOR

Nev Thin short type (Mounting direction: V type)





Long type (Mounting direction: H type)



Middle type

Long type (Mounting direction: V type)

5 1.969

5 .969

50

50

40

40

30

1.81 30

6

2.362

60

60

7 2.756

70

70

8

3.150

80

80

9

90

RoHS compliant

FEATURES

1. Now even more miniature.

The new thin type cuts 35% from the thickness of the previous short type. Device installing is now easier than ever.

2. Certain detection unaffected by the reflectance of the object

The sensor can provide stable detection that is not affected by the condition (color or material of the clothing) or parts (skin, hair, etc.) of the object being monitored. (Reflectance 18% to 90%). Excellent performance even when the detection surface is dirty.

3. Only connecting DC power supply for operating

Built-in oscillation circuit type obviates the hitherto existing need for start signal input.

4. Use in adjacent positions is possible

These sensors can be located in adjacent positions, because the timing of the external trigger signals can be adjusted so that the beam frequency of each adjacent sensor will not interfere with the other.

APPLICATIONS

- 1. Water-based product market
- Automatic lighting of wash basin units
- Toilets
- Automatic water flow from faucets
- 2. Stores and financial instructions
- Automatic doors
- Automatic lighting
- · Cash dispensing machines
- Automatic teller machines
- Visitor detecting sensors
- 3. Amusement market
- Automatic lighting for game display
- 4. Medical field
- · Non-contact switch

ORDERING INFORMATION

												AM						
A: Thin short type M B: MA Motion senso		n sens	or															
Detection distance to 1: Short type 2: Middle type 3: Long type	ype (sha	ape)																
Triggering function 1: External triggering 4: Built-in oscillation		ype (In	ternal t	rigger)														
Classification by out 0: NPN open collect 5: NPN open collect 6: PNP open collect	or/H typ or/V typ	e e	mountir	ng dire	ction													
Operating voltage 2: Free-ranging pow 9: 5V DC type (4.5 to	o 6.5V [27V D	C)														
Part No. 02	03	04	05	06	07	O8 (Middle type does not need 08)	09	10 (Short type does not need 10)	11	12	13	14	15	16	17	18	19	20 (Long type does not need 20)

10

10

100

20

120

130

140

110

15

150

160

170

180

190

200

Type

Thin short type

Short type

Middle type

Long type

PRODUCT TYPES

1. Detection distance type (distance limited)

1) Thin short type (V type)

Operation valtage	Output method	Rated detection	Built-in oscillation circuit type	External triggering type	
Operating voltage	Output method	distance	Part No.	Part No.	
	N.D.	5 cm 1.969 inch	AMA145905	AMA115905	
	NPN open collector output	10 cm 3.937 inch	AMA1459	AMA1159	
4.5 to 6.5 V DC		15 cm 5.906 inch	AMA145915	AMA115915	
4.5 10 6.5 V DC	5115	5 cm 1.969 inch	AMA146905	AMA116905	
	PNP open collector output	10 cm 3.937 inch	AMA1469	AMA1169	
	collector output	collector output	15 cm 5.906 inch	AMA146915	AMA116915

Standard packing: Carton: 20 pcs.; Case: 200 pcs.

Note: If you plan to use multiple sensors side-by-side, or you wish to keep the current consumption small, inquire for details about external trigger type, which is suitable for such applications.

2) Short type (H type)

		Mounting direct	ction: H type
Rated operating	Rated detection	Short	type
voltage	distance	Built-in oscillation circuit type	External triggering type
		Part No.	Part No.
	5 cm 1.969 inch	AMB140905	AMB110905
	6 cm 2.362 inch	AMB140906	AMB110906
4.5 to 6.5 V.DC	7 cm 2.756 inch	AMB140907	AMB110907
4.5 to 6.5 V DC	8 cm 3.150 inch	AMB140908	AMB110908
	9 cm 3.543 inch	AMB140909	AMB110909
	10 cm 3.937 inch	AMB1409	AMB1109
	5 cm 1.969 inch	AMB140205	AMB110205
	6 cm 2.362 inch	AMB140206	AMB110206
6.5 to 27 V DC	7 cm 2.756 inch	AMB140207	AMB110207
0.5 10 27 V DC	8 cm 3.150 inch	AMB140208	AMB110208
	9 cm 3.543 inch	AMB140209	AMB110209
	10 cm 3.937 inch	AMB1402	AMB1102

Standard packing: Carton: 20 pcs.; Case: 200 pcs.

Note: If you plan to use multiple sensors side-by-side, or you wish to keep the current consumption small, inquire for details about external trigger type, which is suitable for such applications.

3) Middle type (H type)

		Mounting direct	ction: H type
Rated operating	Rated detection	Middle	type
voltage	distance	Built-in oscillation circuit type	External triggering type
		Part No.	Part No.
	20 cm 7.874 inch	AMB240902	AMB210902
	30 cm 11.811 inch	AMB240903	AMB210903
	40 cm 15.748 inch	AMB240904	AMB210904
4.5 to 6.5 V DC	50 cm 19.685 inch	AMB240905	AMB210905
	60 cm 23.622 inch	AMB240906	AMB210906
	70 cm 27.559 inch	AMB240907	AMB210907
	Built-in oscillation circuit typ Part No. 20 cm 7.874 inch AMB240902 30 cm 11.811 inch AMB240904 V DC 50 cm 19.685 inch AMB240905 60 cm 23.622 inch AMB240907 80 cm 31.496 inch AMB24090 20 cm 7.874 inch AMB24090 20 cm 7.874 inch AMB24020 30 cm 11.811 inch AMB240204 V DC V DC 60 cm 23.622 inch AMB240205 60 cm 23.622 inch AMB240205 AMB240206 70 cm 27.559 inch AMB240207	AMB2409	AMB2109
	20 cm 7.874 inch	AMB240202	AMB210202
	30 cm 11.811 inch	AMB240203	AMB210203
	40 cm 15.748 inch	AMB240204	AMB210204
6.5 to 27 V DC	50 cm 19.685 inch	AMB240205	AMB210205
	60 cm 23.622 inch	AMB240206	AMB210206
	70 cm 27.559 inch	AMB240207	AMB210207
	80 cm 31.496 inch	AMB2402	AMB2102

Standard packing: Carton: 20 pcs.; Case: 200 pcs.

Note: If you plan to use multiple sensors side-by-side, or you wish to keep the current consumption small, inquire for details about external trigger type, which is suitable for such applications.

4) Long type

		Mounting direct	· · · · · · · · · · · · · · · · · · ·	Mounting direct	ction: V type	
	Rated detection			9.71		
voltage	distance	,,	External triggering type		External triggering type	
voltage distance Built-in oscillation circuit type External triggering type Built-in oscillation circuit type Part No. Part No. Part No. 40 cm 15.748 linch AMB340903 AMB310903 40 cm 15.748 linch AMB340904 AMB310904 50 cm 19.685 linch AMB340905 AMB310905 60 cm 22.622 linch AMB340907 AMB310907 70 cm 27.559 linch AMB340908 AMB310907 80 cm 31.496 linch AMB340908 AMB310908 90 cm 35.433 linch AMB340909 AMB310909 110 cm 43.307 linch AMB340910 AMB310910 120 cm 47.2244 linch AMB340911 AMB310911 120 cm 47.2244 linch AMB340912 AMB310912 130 cm 51.181 linch AMB340913 AMB310913 140 cm 55.118 linch AMB340914 AMB310914 150 cm 59.055 linch AMB340915 AMB310915 160 cm 62.992 linch AMB340917 AMB310917 180 cm 70.866 linch AMB340918 AMB310917 180 cm 77.866 linch AMB340918 AMB	Part No.	Part No.				
	Rated detection distance	AMB315903				
	40 cm 15.748 inch	AMB340904	AMB310904	AMB345904	AMB315904	
	50 cm 19.685 inch	AMB340905	AMB310905	AMB345905	AMB315905	
	60 cm 23.622 inch	AMB340906	AMB310906	AMB345906	AMB315906	
	70 cm 27.559 inch	AMB340907	AMB310907	AMB345907	AMB315907	
	80 cm 31.496 inch	AMB340908	AMB310908	AMB345908	AMB315908	
	90 cm 35.433 inch	AMB340909	AMB310909	AMB345909	AMB315909	
	100 cm 39.370 inch	AMB340910	AMB310910	AMB345910	AMB315910	
451 051100	110 cm 43.307 inch	AMB340911	AMB310911	AMB345911	AMB315911	
4.5 to 6.5 V DC	120 cm 47.244 inch	AMB340912	AMB310912	AMB345912	AMB315912	
	130 cm 51.181 inch	AMB340913	AMB310913	AMB345913	AMB315913	
	140 cm 55.118 inch	AMB340914	AMB310914	AMB345914	AMB315914	
	150 cm 59.055 inch	AMB340915	AMB310915	AMB345915	AMB315915	
	160 cm 62.992 inch	AMB340916	AMB310916	AMB345916	AMB315916	
	170 cm 66.929 inch	AMB340917	AMB310917	AMB345917	AMB315917	
150 cm 59.055 inch 160 cm 62.992 inch 170 cm 66.929 inch 180 cm 70.866 inch 190 cm 74.803 inch 200 cm 78.740 inch 30 cm 11.811 inch	AMB340918	AMB310918	AMB345918	AMB315918		
		AMB340919			AMB315919	
	200 cm 78.740 inch			type Built-in oscillation circuit type Part No. AMB345903 AMB345904 AMB345905 AMB345906 AMB345907 AMB345908 AMB345910 AMB345911 AMB345911 AMB345912 AMB345913 AMB345914 AMB345915 AMB345916 AMB345917 AMB345918 AMB345919 AMB345919 AMB34500 AMB345203 AMB345203 AMB345204 AMB345205 AMB345206 AMB345207 AMB345208 AMB345209 AMB345211 AMB345212 AMB345212 AMB345213 AMB345215 AMB345216 AMB345216 AMB345216 AMB345216	AMB3159	
		AMB340203		AMB345203	AMB315203	
					AMB315204	
					AMB315205	
					AMB315206	
					AMB315207	
					AMB315208	
					AMB315209	
					AMB315210	
					AMB315211	
6.5 to 27 V DC					AMB315212	
					AMB315213	
					AMB315213	
-					AMB315215	
					AMB315216	
					AMB315217	
					AMB315218	
					AMB315219	
	200 cm 78.740 inch	AMB3402	AMB3102	AMB3452	AMB3152	

Standard packing: Carton: 20 pcs.; Case: 200 pcs. Note: If you plan to use multiple sensors side-by-side, or you wish to keep the current consumption small, inquire for details about external trigger type, which is suitable for such applications.

RATING

1. Detection performance

1) Thin short type (Measuring conditions: ambient temp.: 25°C 77°F; operating voltage: 5 V DC)

			Thin short type						
	detection distance Minimum	5 cm 1.969 inch	10 cm 3.937 inch	15 cm 3.937 inch	Measured conditions				
Rated detecti	on distance	Typical	45 mm 1.772 inch 50 mm 1.969 inch 55 mm 2.165 inch	90 mm 3.543 inch 100 mm 3.937 inch 110 mm 4.331 inch	135 mm 5.315 inch 150 mm 5.906 inch 165 mm 6.496 inch	with a standard reflection board*1			
Measuring to	lerance	Typical	10%	25%	35%	Reflection rate: 90 to 18%			
Usable ambient brightness	Brightness of sensor surface	Maximum		30,000 lx		See the drawing			
(Resistance to ambient light)*2	Brightness of reflection surface	Maximum		30,000 lx		(Fig. 1) on the next page.			

Notes: *1. Ambient brightness: 500 lx

*2. Install so that light from direct light sources does not enter the sensor (within 30° of the sensor light beam). Indicates brightness detectible enough for sensor operation.

2) Short type (Measuring conditions: ambient temp.: 25°C 77°F; operating voltage: 5 V DC type 5V, Free-ranging power type 24V DC)

				Short type*1								
	Items		5 cm 1.969 inch	6 cm 2.362 inch	7 cm 2.756 inch	8 cm 3.150 inch	9 cm 3.543 inch	10 cm 3.937 inch	Measured conditions			
Rated detection distance		Minimum Typical Maximum	45 mm 1.772 inch 50 mm 1.969 inch 55 mm 2.165 inch	54 mm 2.126 inch 60 mm 3.362 inch 66 mm 2.598 inch	63 mm 2.480 inch 70 mm 2.756 inch 77 mm 3.031 inch	72 mm 2.835 inch 80 mm 3.150 inch 88 mm 3.465 inch	2.835 inch 80 mm 3.150 inch 88 mm 3.189 inch 90 mm 3.543 inch 99 mm		with a standard reflection board			
Measuring to	lerance	Typical	10)%	15%	20)%	25%	Reflection rate: 90 to 18%			
Usable ambient brightness	Brightness of sensor surface	Maximum			30,0	000 lx		See the drawing				
(Resistance to ambient light)*2	Brightness of reflection surface	Maximum			30,0	000 lx			(Fig. 1) on the next page.			

Notes: *1. After receipt of order, average rated detection distance to 15 cm 5.906 inch is possible. Please inquire.

3) Middle type (Measuring conditions: ambient temp.: 25°C 77°F; operating voltage: 5 V DC type 5V, Free-ranging power type 24V DC)

						Middle type*1								
	Items		20 cm 7.874 inch	30 cm 11.811 inch	40 cm 15.748 inch	50 cm 19.685 inch	60 cm 23.622 inch	70 cm 27.559 inch	80 cm 31.496 inch	Measured conditions				
Rated detection distance		Minimum Typical Maximum	190 mm 7.480 inch 200 mm 7.874 inch 210 mm 8.268 inch	285 mm 11.220 inch 300 mm 11.811 inch 315 mm 12.402 inch	380 mm 14.961 inch 400 mm 15.748 inch 420 mm 16.535 inch	475 mm 18.701 inch 500 mm 19.685 inch 525 mm 20.669 inch	570 mm 22.441 inch 600 mm 23.622 inch 630 mm 24.803 inch	665 mm 26.181 inch 700 mm 27.559 inch 735 mm 28.937 inch	760 mm 29.921 inch 800 mm 31.496 inch 840 mm 33.071 inch	with a standard reflection board				
Measuring to	lerance	Typical		3%		5	5% 10%							
Usable ambient brightness	Brightness of sensor surface	Maximum				30,000 lx				See the drawing				
(Resistance to ambient light)*2	Brightness of reflection surface	Maximum				30,000 lx				(Fig. 1) on the next page.				

Notes: *1. After receipt of order, average rated detection distance to 110 cm 43.307 inch is possible. Please inquire.
*2. Install so that light from direct light sources does not enter the sensor (within 30° of the sensor light beam).

4) Long type (Measuring conditions: ambient temp.: 25°C 77°F; operating voltage: 5 V DC type 5V, Free-ranging power type 24V DC)

							Long type					Measured
	Items		30 cm 11.811 inch	40 cm 15.748 inch	50 cm 19.685 inch	60 cm 23.622 inch	70 cm 27.559 inch	80 cm 31.496 inch	90 cm 35.433 inch	100 cm 39.37 inch	110 cm 43.307 inch	conditions
Rated detecti	on distance	Minimum Typical Maximum	285 mm 11.220 inch 300 mm 11.811 inch 315 mm 12.402 inch	380 mm 14.961 inch 400 mm 15.748 inch 420 mm 16.535 inch	475 mm 18.701 inch 500 mm 19.685 inch 525 mm 20.669 inch	570 mm 22.441 inch 600 mm 23.622 inch 630 mm 24.803 inch	665 mm 26.181 inch 700 mm 27.559 inch 735 mm 28.937 inch	760 mm 29.921 inch 800 mm 31.496 inch 840 mm 33.071 inch	855 mm 33.661 inch 900 mm 34.433 inch 945 mm 37.205 inch	950 mm 37.402 inch 1000 mm 39.37 inch 1050 mm 41.339 inch	1045 mm 41.142 inch 1100 mm 43.307 inch 1155 mm 45.472 inch	with a standard reflection board
Measuring to	lerance	Typical		•	3	%		•		5%		Reflection rate: 90 to 18%
Usable ambient brightness	ambient of sensor Maximum 30,000 lx								See the drawing (Fig. 1) on the			
(Resistance to ambient light)*	Brightness of reflection surface	Maximum		30,000 lx								
							Long type					
	Items		120 cm 47.244 inch	130 cm 51.181 inch	140 cm 55.118 inch	150 cm 49.055 inch	160 cm 62.992 inch	170 cm 66.929 inch	180 cm 70.866 inch	190 cm 74.803 inch	200 cm 78.74 inch	Measured conditions
Rated detecti	Rated detection distance Minimum Typical Maximum			1235 mm 48.622 inch 1300 mm 51.181 inch 1365 mm 53.740 inch	1330 mm 52.362 inch 1400 mm 55.118 inch 1470 mm 57.874 inch	1425 mm 56.102 inch 1500 mm 59.055 inch 1575 mm 62.008 inch	1520 mm 59.842 inch 1600 mm 62.992 inch 1680 mm 66.142 inch	1615 mm 63.583 inch 1700 mm 66.929 inch 1785 mm 70.275 inch	1710 mm 67.323 inch 1800 mm 70.866 inch 1890 mm 74.409 inch	1805 mm 71.063 inch 1900 mm 74.803 inch 1995 mm 78.543 inch	1900 mm 74.803 inch 2000 mm 78.74 inch 2100 mm 82.677 inch	with a standard reflection board
Measuring to	ring tolerance Typical 5% 10% 15%							Reflection rate: 90 to 18%				
Usable ambient brightness	Brightness of sensor surface	Maximum					30,000 lx	•				See the drawing (Fig. 1) on the
(Resistance	Brightness		30,000 lx								next page.	

Note: * Install so that light from direct light sources does not enter the sensor (within 30° of the sensor light beam).

^{*2.} Install so that light from direct light sources does not enter the sensor (within 30° of the sensor light beam).

• For thin short type:

Standard reflection board: 150 mm 5.906 inch square area, 90% reflection rate.

· For short type:

Standard reflection board: 100 mm 3.937 inch square area, 90% reflection rate.

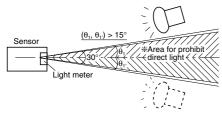
• For middle type:

Standard reflection board: 200 mm 7.874 inch square area, 90% reflection rate.

• For long type:

Standard reflection board: 500 mm 19.685 inch square area, 90% reflection rate.

<Fig. 1>
[Brightness of sensor surface]



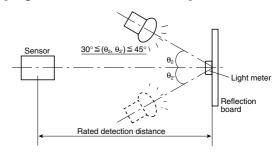
Note: Light from direct light sources (sunlight, strobe light, inverter illumination, reflected light from glass or mirrors etc.) that enters the sensor from within the prohibited range can cause the sensor to operate erroneously.

Notes: 1. Detecting an object within the maximum preset detection distance.

2. Distance deviation =
$$\frac{a-b}{a} \times 100$$
 (%)

(a: detection distance of detection target with reflectance of 90%. b: detection distance of standard detection target with reflectance of 18%.

[Brightness of reflection surface]



2. Absolute maximum rating (Measuring condition: ambient temp.: 25°C 77°F)

Туре	Absolute maximum rating									
71	Built-in osci	llation circuit type	External triggering type							
Items	5 V DC type	Free-ranging power type	5 V DC type	Free-ranging power type						
Power supply voltage	-0.3 to 8 V DC	-0.3 to 30 V DC	-0.3 to 8 V DC	-0.3 to 30 V DC						
Output dielectric strength		30 V	30 V							
Output flow current	1	00 mA	10 mA*							
Usable ambient temperature	−25 to +75°C +5	to +131°F (No freezing)	-25 to +75°C +5 to +131°F (No freezing)							
Storage temperature	-30 to +85	°C –4 to +176°F	-30 to +85°C -4 to +176°F							

Note: * Thin short type is only: 100 mA

3. Electrical characteristics

(Measuring conditions: ambient temp.: 25°C 77°F; operating voltage: 5 V DC type =5V DC, free-ranging power type =24V DC)

1) Built-in oscillation circuit type

				Thin short type*					
	Items		Symbol	NPN output type	PNP output type	Short type	Middle type	Long type	Measured conditions
		Minimum			5V DC				
Rated operating voltage Typical			Vdd			_			
	Maximum			5V DC					
		Minimum				_			
No detection	Typical	It	4.5mA		5V DC type: 4.5r	nA/Free-ranging po	ower type: 5.6mA		
Average current		Maximum		6.2	mA	5V DC type: 6.2r	nA/Free-ranging po	ower type: 7.8mA	
consumption (lout = 0 mA)		Minimum				_			
(,	Detection	Typical	It	7.0mA	11.0mA	5V DC type: 7.0r	nA/Free-ranging po	ower type: 9.1mA	
		Maximum		11.2mA	15.2mA	5V DC type: 11.2mA/Free-ranging power type: 14.2mA			
Measuring cycle	•	Minimum	Т			8ms/cy	ycle		
Output	Remain voltage	Maximum	Vr	1 V DC	1.2 V DC		1 V DC		It = 100 mA
	Leakage current	Maximum	II	5μΑ 3μΑ					V = 30V

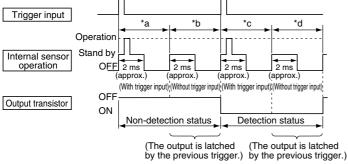
Note: * The thin short type is only available for 5V DC.

2) External triggering type (trigger conditions: trigger pulse width = 20µs and trigger synchronization = 5ms)

	Items				Thin sh Not	ort type te 1							
	Items			Symbol	NPN output type	PNP output type	Short type	Middle type	Long type	Measured conditions			
			Minimum		туре	5V DC							
Rated operating	voltage		Typical	Vdd		37 00	- type: 4.5 V/1 100	ranging type. o.c	, ,				
riated speraining	·onago		Maximum			5V DC	type: 6.5V/Free-	ranging type: 27	V				
			Minimum			0.20	——————————————————————————————————————	-agg type: =/	•				
		Output OFF	Typical	lb	0.1	1 m	5V DC type: 0	.1mA/Free-rangir	na type: 1.0mA	Note 2: *b			
	Without		Maximum		0.3	3m		.3mA/Free-rangir	<u> </u>				
	trigger input								0 71				
		Output ON	Output ON	Output ON	Output ON	Typical	ld	2.6mA	6.7mA	5V DC type: 0	.5mA/Free-rangir	ng type: 1.4mA	Note 2: *d
Average current consumption			Maximum		6.6mA	9.6mA	5V DC type: 3	.4mA/Free-rangir	ng type: 4.5mA				
		Output OFF	Minimum										
			Typical	l la	2.2	mA	5V DC type: 2	.2mA/Free-rangir	ng type: 3.1mA	Note 2: *a			
	With trigger		Maximum		6.2mA 5V DC type: 6.2mA/Free-ranging type: 7.2mA				ng type: 7.2mA				
	input		Minimum				_						
		Output ON	Typical	Ic	4.2mA	4.2mA 6.2mA 5V DC type: 2.4mA/Free-ranging type: 3.3mA		Note 2: *c					
			Maximum		8.2mA	12.5mA	5V DC type: 8	.2mA/Free-rangir					
Measuring cycle	(Trigger interva	al)	Minimum	Tt			5ms/cyc	cle					
	Pulse width		Minimum	Tw			20μs						
External trigger	i dise widiii		Maximum	1 00			1/2Tt			Half off the distance period			
External trigger	Level		Maximum	V⊤L			0.8V						
	Minimu		Minimum	Vтн			3V			Note 3			
	Response performance: time from trigger pulse fall to detection output			Tr			5ms						
Output	Remain volta	ge	Maximum	Vr	1 V DC	1.2 V DC		1 V		I = 10 mA			
characteristics	a.pa.			II	5µ	ιA		ЗμΑ		V = 30 mA			

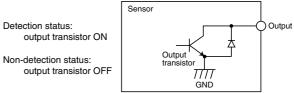
Notes: 1. The thin short type is only available for 5V DC.

The ratio between the 4 operating modes (*a to *d) depends on the external trigger period and detector time, and the current consumption corresponds with this varying ratio.



3. A high level is established in the open state due to pull-up by the internal circuit. (Refer to the connector wiring diagram.)

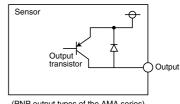
 The output transistor is open collector.
 The output transistor is turned ON by the sensor detection status and turned OFF by its non-detection status.



(NPN output types of the AMA series and all of AMB series)

Detection status: output transistor ON

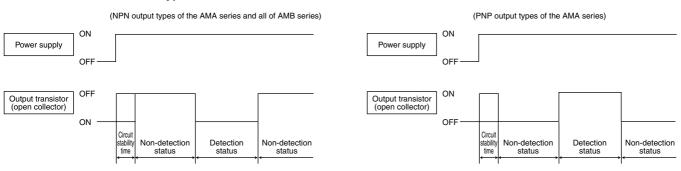
Non-detection status: output transistor OFF



(PNP output types of the AMA series)

TIMING CHART

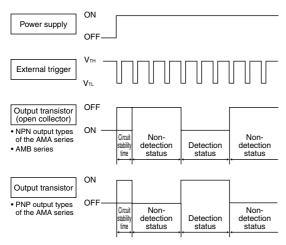
1. Built-in oscillation circuit type

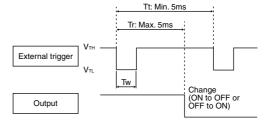


Notes: 1. Circuit stability time: Max. 12 ms

2. During the time taken for the circuit to stabilize after the power is turned on, the ON/OFF status of the output transistor is not determined by whether the sensor is in the detection status or non-detection status.

2. External triggering type





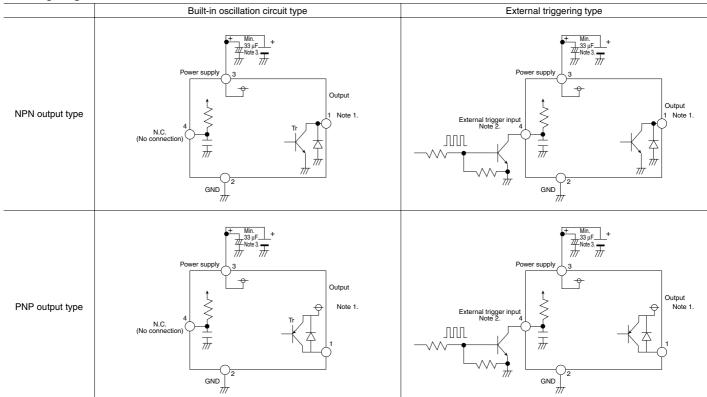
Note: The sensor recognizes at the $V_{TH} \rightarrow V_{TL}$ edge of an external trigger that the external trigger has been input.

Notes: 1. Circuit stability time: Max. 12 ms

During the time taken for the circuit to stabilize after the power is turned on, the ON/OFF status of the output transistor is not determined by whether the sensor is in the detection status or non-detection status.

HOW TO USE

1. Wiring diagram of connector



Notes: 1. The output transistor has an open collector structure.

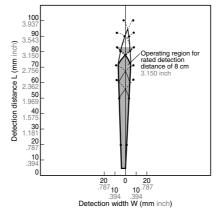
- Detection status: Output transistor ON (connected to GND)
 Non-detection status: Output transistor OFF (open state)
- 2. The status of the external trigger input is as follows:
- Open at the high level
- GND (less than 0.8V) at the low level
- Under no circumstances must a high-level voltage be applied.
- 3. To maintain the power supply superimposed noise performance, be certain to connect a capacitor (33µF or more) to the sensor power supply input terminal in order to stabilize the power supply voltage.

REFERENCE DATA

Operating region characteristics

 How to interpret the graph
 Example: Operating area of the Short Type with rated detection distance of

8 cm 3.150 inch.



Operating area within the dotted lines

Objects that enter the entire area are detected.



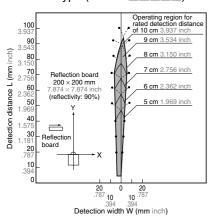
Note: If only part of the object is in the detection area, it is not

Operating area within the solid lines

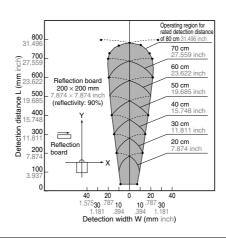
Objects that even partially enter the area are detected.




1.-(1) Thin short type (AMA14 COLO)
Short type (AMB14 COLO)



1.-(2) Middle type (AMB24



1.-(3) Long type (AMB34 ...)



DIMENSIONS (mm inch)

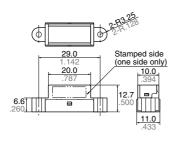
The CAD data of the products with a CAD Data mark can be downloaded from: http://industrial.panasonic.com/ac/e

(Common to the Built-in oscillation circuit type and External triggering type)

1. Thin short type (V type)

CAD Data



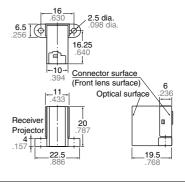


*Rear side connector protrusion: Max. 0.4mm

2. Short type (H type)

CAD Data

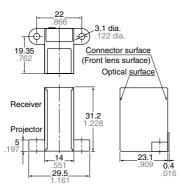




3. Middle type (H type)

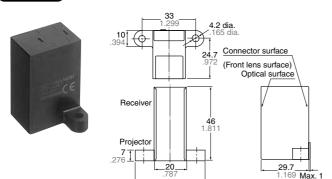
CAD Data





4. Long type (H type)

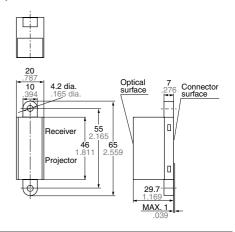
CAD Data



5. Long type (V type)


CAD Data





WIRING DIAGRAM (Connector surface view)

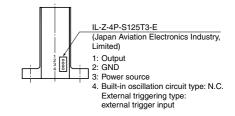
1. Thin short type (V type)



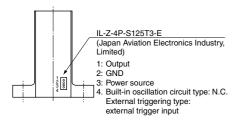
2. Short type (H type)



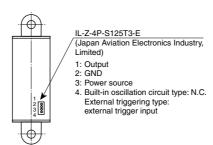
3. Middle type (H type)



4. Long type (H type)



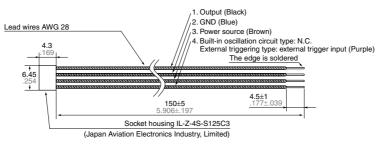
5. Long type (V type)



OPTIONS (mm inch)

1. Connector with cable (for Short, Middle and Long type)

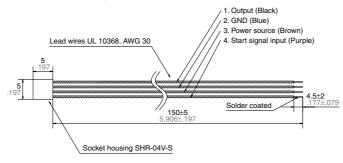




Note: Mistaken cable assembly can cause damage to the internal circuits, so please check the power cord before switching ON. (Particular care must be taken as to avoid reverse connection of the power.)

2. Connector with cable (for Thin short type)





ASCTB241E 201201-T

Panasonic Corporation Automation Controls Business Unit industrial.panasonic.com/ac/e

NOTES

1. Environment

1) Avoid using the sensor in environments containing excessive amounts of steam, dust, corrosive gas, or where organic solvents are present. 2) When the sensor is used in noisy environments, connect a capacitor (minimum 33 $\mu\text{F})$ across its power input terminals.

2. Wiring

- 1) Check all wiring before applying power. Incorrect wiring may damage the internal circuit (in particular, check that the connection to the power supply is not reversed.)
- 2) Avoid excessive removing and replacing of the connector.
- 3. Detector surface (Optical surface)
- 1) Keep the detector surface clean. Excessive dust or dirt on the detector surface will deteriorate the sensing performance.
- 2) Do not allow condensation or freezing to occur on the surface of the sensor. If condensation or freezing does occur at low temperatures, the sensor may not detect objects correctly.

- 3) This product is designed to detect the existence of human body. The sensor will not detect objects consisting of a low reflective material (e.g., an object coated with black rubber, etc.) or of a highly reflective material (e.g., mirror, glass, coated paper, etc.)
- 4) The front surface of the lens and case are made of polycarbonate resin and can withstand water, alcohol, oils, salts and weak acids. Other fluids such as alkalines, aromatic hydrocarbons and halogenated hydrocarbons may melt or swell the lens and case, please do not have such fluids touch the lens and case. 5) If you use the sensor with a cover or filter connected to the front of the sensor, the sensor may detect the cover itself, the detection distance can change, and
- 6) When multiple sensors are to be used side by side, please verify that there will be no mutual interference by installing them with the proper spacing, depending on the type as shown below.

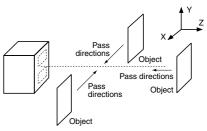
unstable operation can result.

Model number	Sensor spacing
AMB1 series	5 cm 1.969 inch
AMA1 series	8 cm 3.150 inch
AMB2 series	10 cm 3.937 inch
AMB3 series	20 cm 7.874 inch

7) To protect the inner circuit, wiring should be max. 3 m 9.843 ft..

4. Recommended installation procedure

Install the sensor so that it is orientated correctly in relation to the pass directions of the target objects as shown in the figure below.



 $\mbox{\em \#} \rightarrow \mbox{stands}$ for pass direction of the target object.

For the general precautions, refer to "NOTES FOR USING MOTION SENSOR (Common)" on next page.