

9155-800



Traditional battery connectors have been used for years in a number of applications: battery packs, removable or pluggable modules and conventional board-to-board to connect both signal level and power circuits. These ultra reliable and robust gold plated beryllium copper contacts provide high integrity connections in hash environments.

The vertical mate 9155-800 series eliminates end user damage when pluggable modules or packs are pressed down vertically into a base unit. Traditional right angle connectors have contact geometries that rely on the pack being inserted at an angle and then rotated down into position. The unique contact design of this connector deflects cleanly and easily when a module or mating connector is pushed vertically into position, eliminating any end user damage.

APPLICATIONS

- Handheld/portable devices requiring docking or cradle charging
- Patient monitoring or portable medical electronics
- Industrial devices requiring pluggable or programming modules
- Internet appliances requiring battery back-up
- Application notes; refer to 201-01-205

FEATURES AND BENEFITS

- Gold plated BeCu contacts provide high electrical and mechanical performance over 5000 mating cycles
- Unique contact geometry allows for full vertical engagement in pluggable module applications
- Plastic locating bosses and SMT anchor tabs maximizes the mechanical stability of the connector in harsh conditions
- Contact nose incorporates an anti-snag feature to protect during deflection

ELECTRICAL

- Current Rating: 2p-4p: 2.0 Amps, 5p-6p: 1.5 Amps
- Voltage Rating; 125 VAC



• Operating Temperature: -40°C to +125°C

MECHANICAL

- Insulator Material; Glass-Filled Nylon 46; UL94V0
- Contact Material: Beryllium Copper
- Plating: Gold over Nickel, Tin leads
- Durability: 5000 Cycles

HOW TO ORDER









37

6 = 0.4um Selective Gold. Pure Tin Tail

Code	ode No of Packir Ways QTY			
002	2	1000		
003	3	1000		
004	4	1000		
005	5	1000		
006	6	1000		

852 = Battery Connector Right Angle Connector Height: 5.00mm Boss: Yes 8 = 0.8µm Selective Gold, Pure Tin Tail

041816



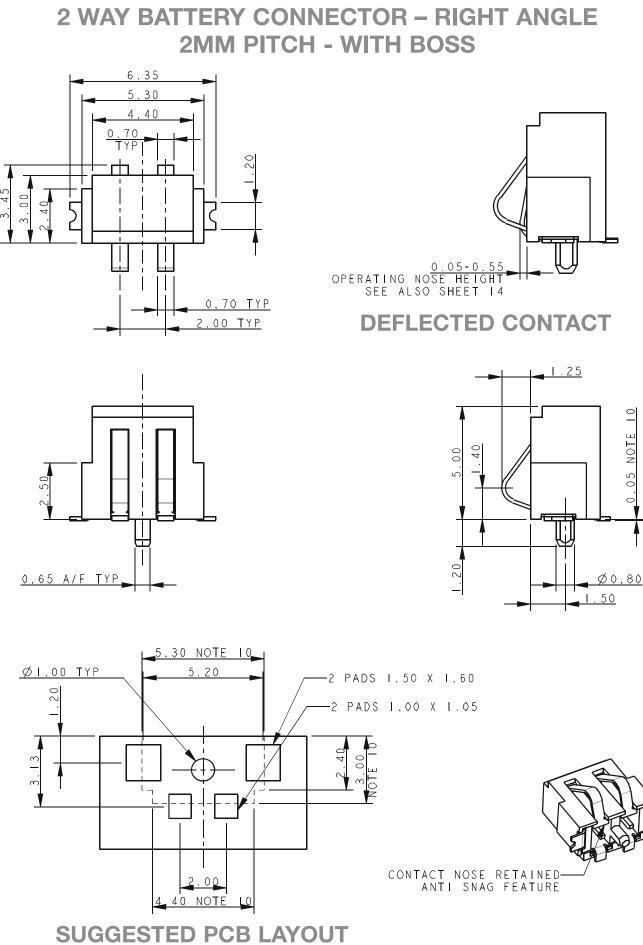
00

Downloaded from Arrow.com.



041816

9155-800



NOTES:

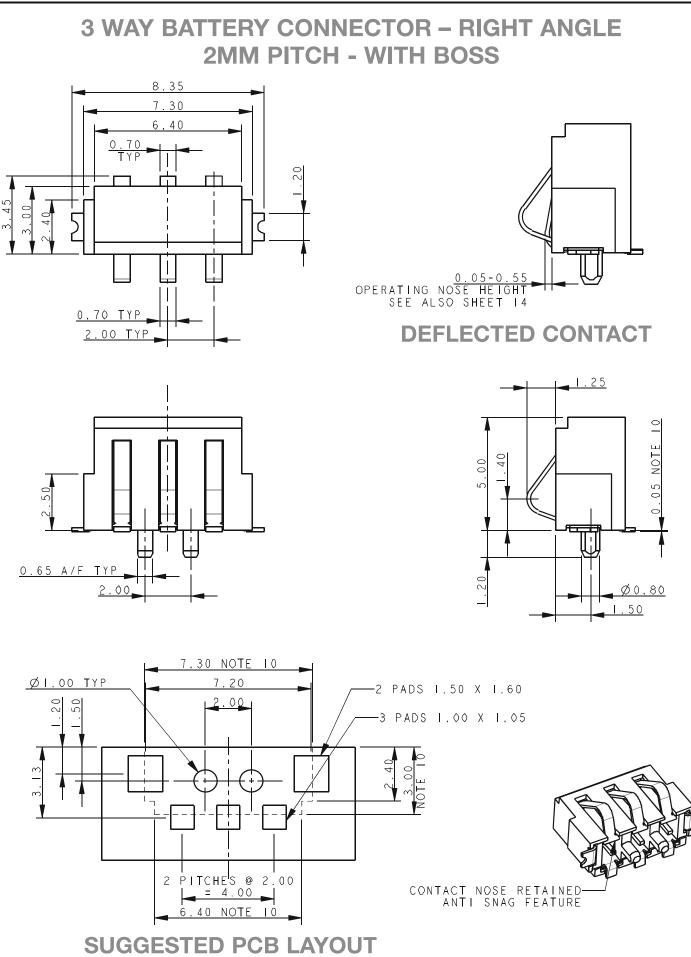
- 1. GENERAL TOLERANCE ±0.20 UNLESS STATED.
- 2. FOR FULL PRODUCT DETAILS REFER TO SPECIFICATION 201-01-2014. FOR APPLICATION DATA REFER TO SPECIFICATION 201-01-205.
- 3. FOR MATING PAD DETAILS REFER TO PAGE 44.
- 4. FOR PACKING DETAILS REFER TO PAGE 43
- 5. INSULATION MATERIAL: GLASS FILLED NYLON 46, UL94 V-O, COLOR BLACK.
- 6. CONTACT MATERIAL: BERYLLIUM COPPER.
- 7. CONTACT PLATING: SELECTIVE GOLD OVER NICKEL, PURE TIN ON TAILS.
- 8. BRACKET MATERIAL: TIN PLATED PHOSPHOR BRONZE.
- 9. CONNECTOR OUTLINE.
- 10. COPLANARITY ON ALL CONTACT TAILS AND PADS 0.12MM MAXIMUM.





39

9155-800



NOTES:

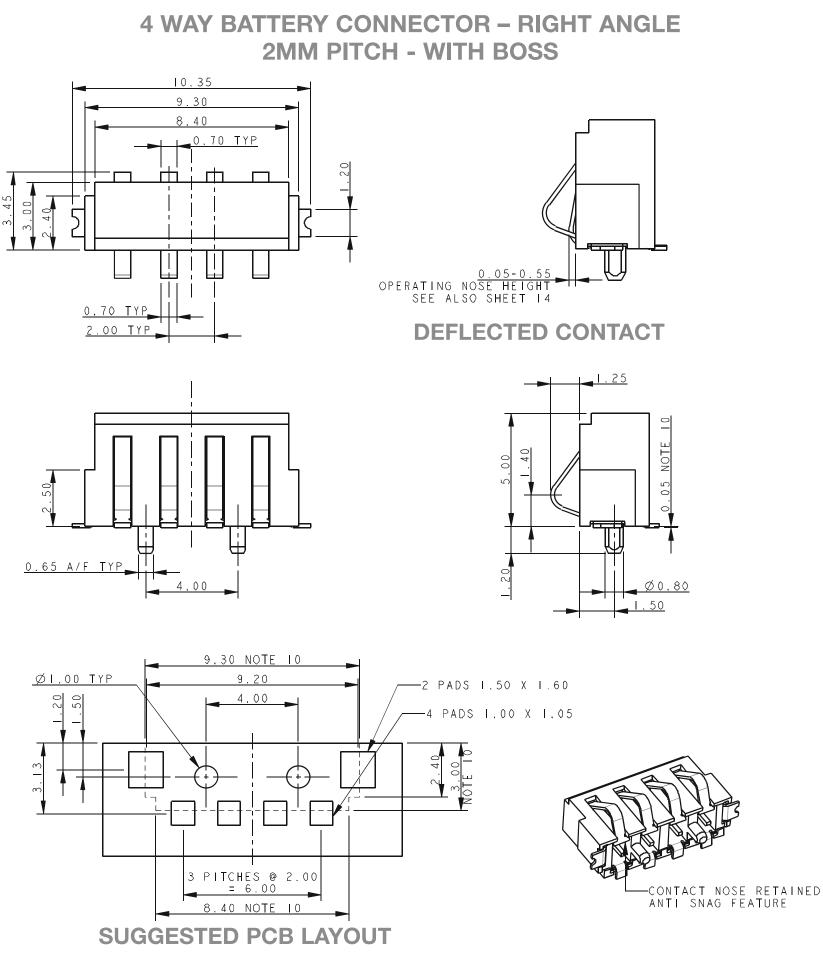
- 1. GENERAL TOLERANCE ±0.20 UNLESS STATED.
- 2. FOR FULL PRODUCT DETAILS REFER TO SPECIFICATION 201-01-2014. FOR APPLICATION DATA REFER TO SPECIFICATION 201-01-205.
- 3. FOR MATING PAD DETAILS REFER TO PAGE 44.
- 4. FOR PACKING DETAILS REFER TO PAGE 43
- 5. INSULATION MATERIAL: GLASS FILLED NYLON 46, UL94 V-O, COLOR BLACK.
- 6. CONTACT MATERIAL: BERYLLIUM COPPER.
- 7. CONTACT PLATING: SELECTIVE GOLD OVER NICKEL, PURE TIN ON TAILS.
- 8. BRACKET MATERIAL: TIN PLATED PHOSPHOR BRONZE.
- 9. CONNECTOR OUTLINE.
- 10. COPLANARITY ON ALL CONTACT TAILS AND PADS 0.12MM MAXIMUM.







9155-800



NOTES:

- 1. GENERAL TOLERANCE ±0.20 UNLESS STATED.
- 2. FOR FULL PRODUCT DETAILS REFER TO SPECIFICATION 201-01-2014. FOR APPLICATION DATA REFER TO SPECIFICATION 201-01-205.
- 3. FOR MATING PAD DETAILS REFER TO PAGE 44.
- 4. FOR PACKING DETAILS REFER TO PAGE 43
- 5. INSULATION MATERIAL: GLASS FILLED NYLON 46, UL94 V-O, COLOR BLACK.
- 6. CONTACT MATERIAL: BERYLLIUM COPPER.
- 7. CONTACT PLATING: SELECTIVE GOLD OVER NICKEL, PURE TIN ON TAILS.
- 8. BRACKET MATERIAL: TIN PLATED PHOSPHOR BRONZE.
- 9. CONNECTOR OUTLINE.
- 10. COPLANARITY ON ALL CONTACT TAILS AND PADS 0.12MM MAXIMUM.

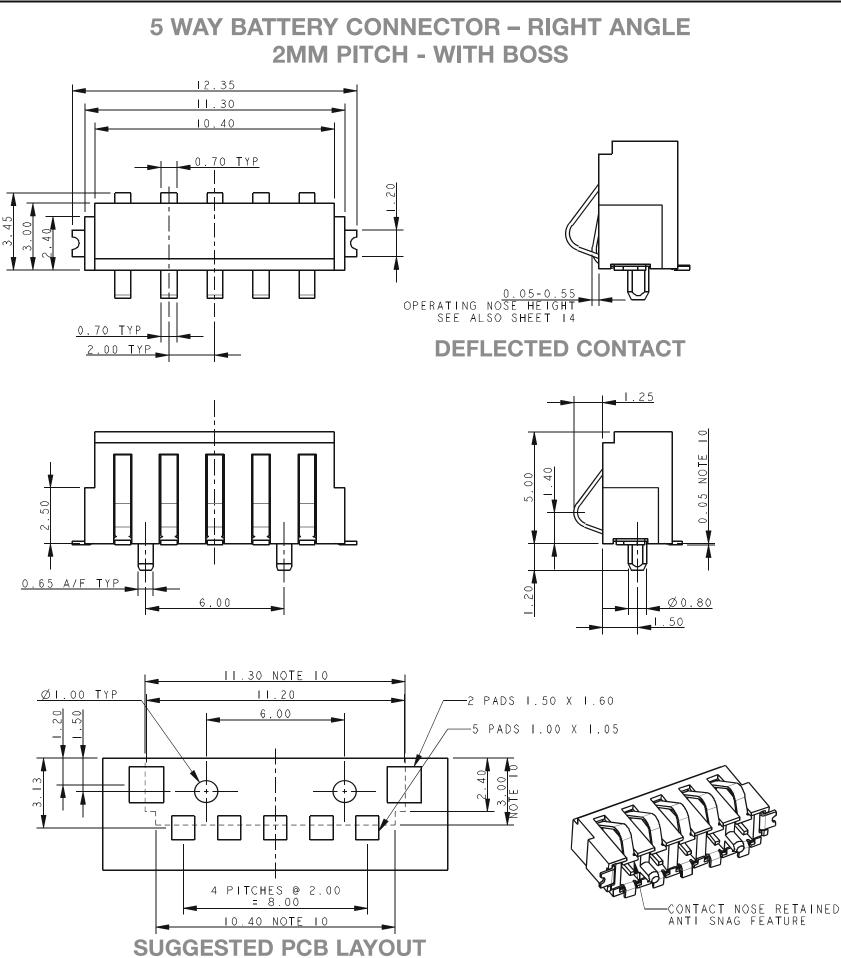


041816



41

9155-800



NOTES:

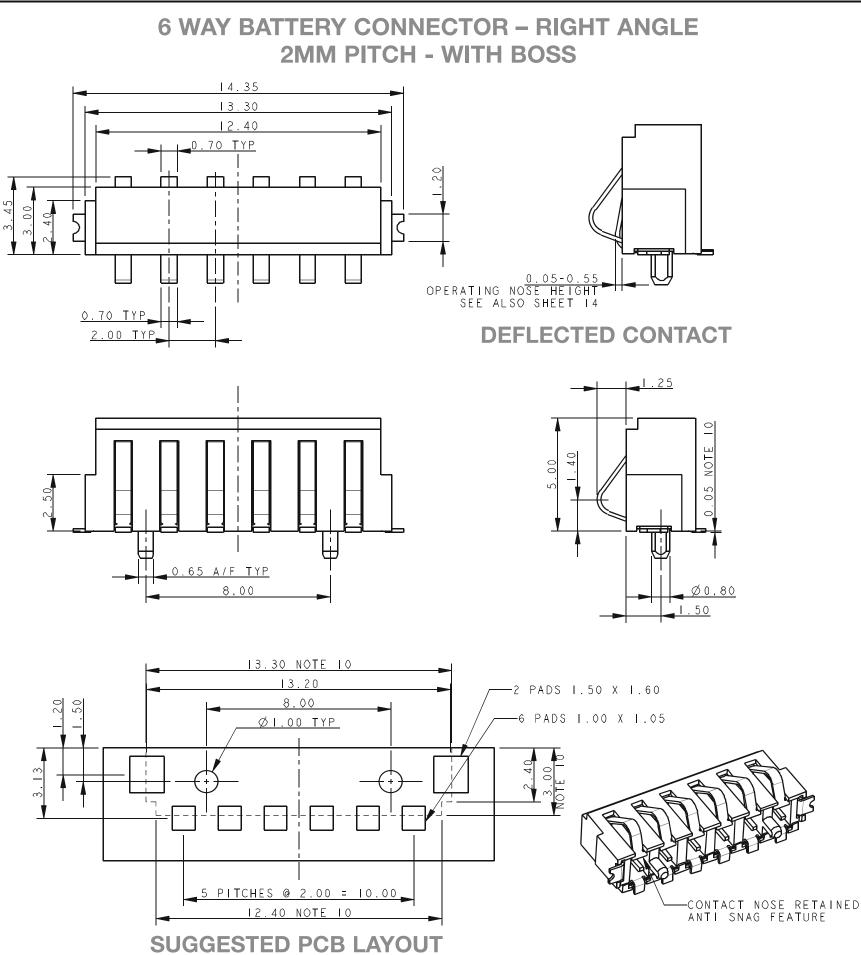
- 1. GENERAL TOLERANCE ±0.20 UNLESS STATED.
- 2. FOR FULL PRODUCT DETAILS REFER TO SPECIFICATION 201-01-2014. FOR APPLICATION DATA REFER TO SPECIFICATION 201-01-205.
- 3. FOR MATING PAD DETAILS REFER TO PAGE 44.
- 4. FOR PACKING DETAILS REFER TO PAGE 43
- 5. INSULATION MATERIAL: GLASS FILLED NYLON 46, UL94 V-O, COLOR BLACK.
- 6. CONTACT MATERIAL: BERYLLIUM COPPER.
- 7. CONTACT PLATING: SELECTIVE GOLD OVER NICKEL, PURE TIN ON TAILS.
- 8. BRACKET MATERIAL: TIN PLATED PHOSPHOR BRONZE.
- 9. CONNECTOR OUTLINE.
- 10. COPLANARITY ON ALL CONTACT TAILS AND PADS 0.12MM MAXIMUM.







9155-800



NOTES:

- 1. GENERAL TOLERANCE ±0.20 UNLESS STATED.
- 2. FOR FULL PRODUCT DETAILS REFER TO SPECIFICATION 201-01-2014.
 - FOR APPLICATION DATA REFER TO SPECIFICATION 201-01-205.
- 3. FOR MATING PAD DETAILS REFER TO PAGE 44.
- 4. FOR PACKING DETAILS REFER TO PAGE 43
- 5. INSULATION MATERIAL: GLASS FILLED NYLON 46, UL94 V-O, COLOR BLACK.
- 6. CONTACT MATERIAL: BERYLLIUM COPPER.
- 7. CONTACT PLATING: SELECTIVE GOLD OVER NICKEL, PURE TIN ON TAILS.
- 8. BRACKET MATERIAL: TIN PLATED PHOSPHOR BRONZE.
- 9. CONNECTOR OUTLINE.
- 10. COPLANARITY ON ALL CONTACT TAILS AND PADS 0.12MM MAXIMUM.

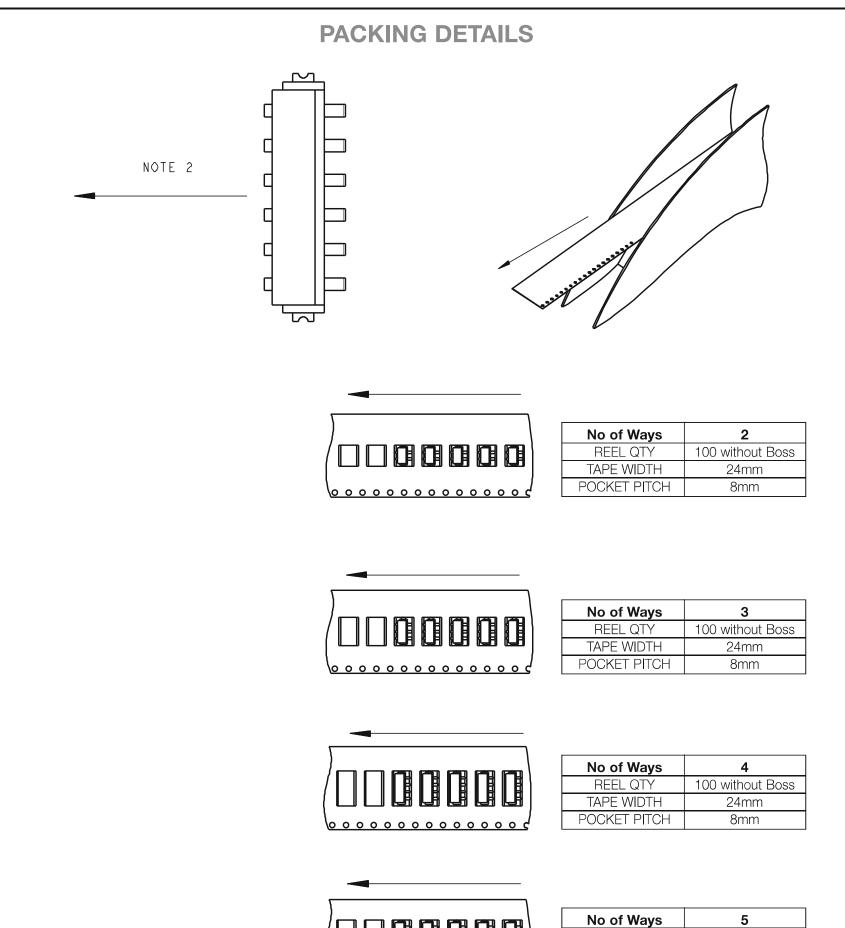


041816





9155-800

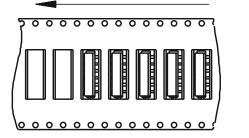


(Y	3	Y		Y		Y	3 0	y	1	
6	0	0	0	0	0	0	0	0	0	0	0	0	0	لے	

TAPE WIDTH	24000
POCKET PITCH	8mm

100 without Boss

REEL QTY



No of Ways	6
REEL QTY	100 without Boss
TAPE WIDTH	24mm
POCKET PITCH	8mm

NOTES:

041816

1. PARTS TO BE PACKED ON 330MM DIAMETER REELS.

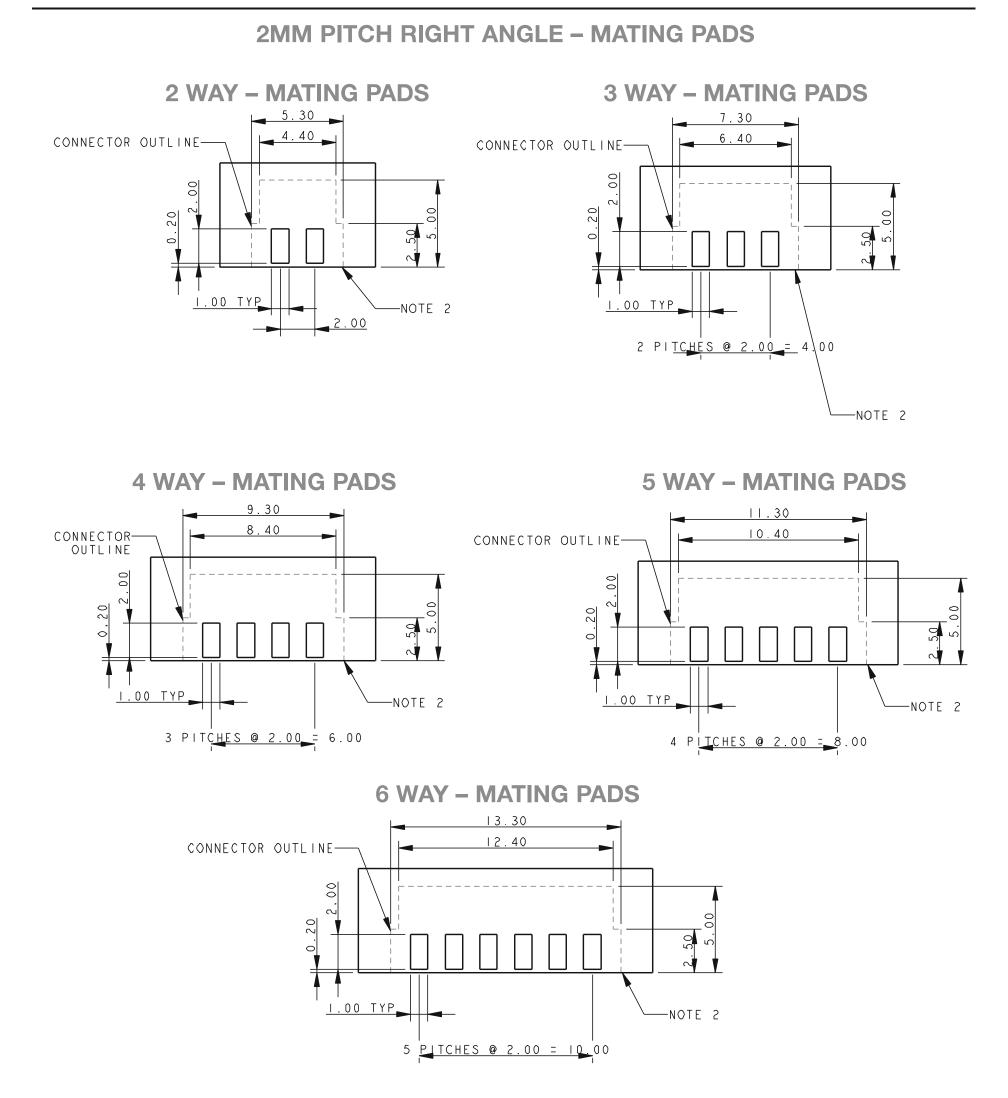
2. COMPONENT ORIENTATION SHOWN.







9155-800



NOTES:

SUGGESTED MATING PADS FOR RIGHT ANGLE BATTERY CONNECTOR.
TOP SURFACE OF SMT PCB/BASE OF CONNECTOR.
PREFERED PLATING ON PADS, GOLD OVER NICKEL.

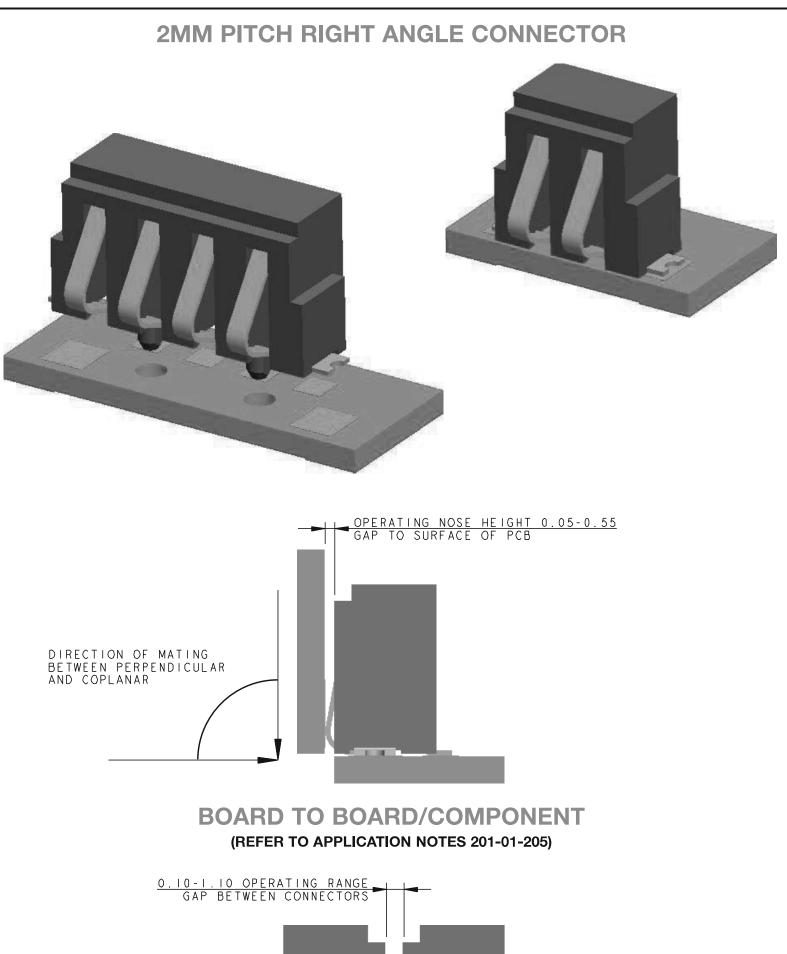
44







9155-800





CONNECTOR TO CONNECTOR

(REFER TO APPLICATION NOTES 201-01-205)

041816

