RoHS Reach Halogen Free Pb Free



MLG1005S27NJTD25

Applications	Automotive Grade
Feature	AEC-Q200 AEC-Q200 Multilayer
	Non-Mag Core Non-Magnetic Core (Dielectric Ceramic)
Series Type	MLG
Status	Production
Brand	TDK



Size		
Length(L)	1.00mm ±0.05mm	
Width(W)	0.50mm ±0.05mm	
Thickness Height	0.50mm ±0.05mm	
Recommended Land Pattern (A)	0.50mm Nom.	
Recommended Land Pattern (B)	0.40mm Nom.	
Recommended Land Pattern (C)	0.50mm Nom.	

Electrical Characteristics		
Inductance	27nH ±5% at 100MHz	
Rated Current	300mA	
DC Resistance [Typ.]	530mΩ	
DC Resistance [Max.]	800mΩ	
Self Resonant Frequency [Min.]	1.6GHz	
Self Resonant Frequency [Typ.]	2GHz	
Q [Min.]	8 at 100MHz	
Q [Typ.]	11 at 100MHz	

Other			
Operating Temp. Range (Including Self-Temp. Rise)	-55 to 125°C		
Coldaring Mathad	Reflow		
Soldering Method	Iron Soldering		
AEC-Q200	YES		
Packing	Punched (Paper)Taping [180mm Reel, Tape width 8mm]		
Package Quantity	10000pcs		
Weight	0.001g		

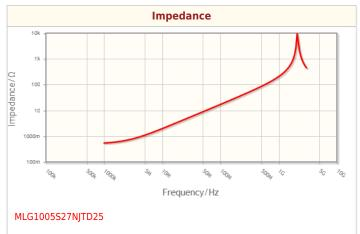
 $^{!\ \}mbox{Images}$ are for reference only and show exemplary products.

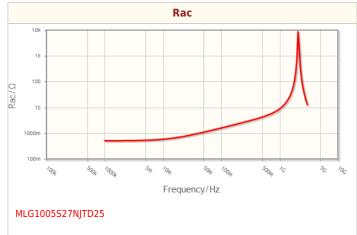
[!] This PDF document was created based on the data listed on the TDK Corporation website.

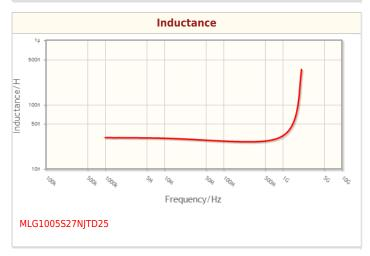
[!] All specifications are subject to change without notice.

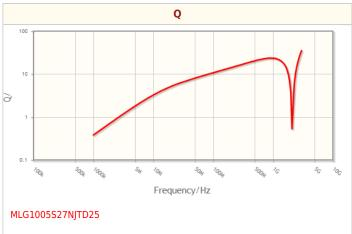
RoHS Reach Halogen Free Pb Free

Characteristic Graphs(This is reference data, and does not guarantee the products characteristics.)







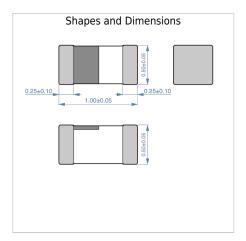



[!] Images are for reference only and show exemplary products.

[!] This PDF document was created based on the data listed on the TDK Corporation website.

[!] All specifications are subject to change without notice.

Associated Images





 $^{!\ \}mbox{Images}$ are for reference only and show exemplary products.

[!] This PDF document was created based on the data listed on the TDK Corporation website.

[!] All specifications are subject to change without notice.