BATTERY CONNECTORS

Vertical Mate 2.0mm Pitch 9155-800





Traditional battery connectors have been used for years in a number of applications: battery packs, removable or pluggable modules and conventional board-to-board to connect both signal level and power circuits. These ultra reliable and robust gold plated beryllium copper contacts provide high integrity connections in hash

The vertical mate 9155-800 series eliminates end user damage when pluggable modules or packs are pressed down vertically into a base unit. Traditional right angle connectors have contact geometries that rely on the pack being inserted at an angle and then rotated down into position. The unique contact design of this connector deflects cleanly and easily when a module or mating connector is pushed vertically into position, eliminating any end user damage.

APPLICATIONS

- · Handheld/portable devices requiring docking or cradle charging
- Patient monitoring or portable medical electronics
- Industrial devices requiring pluggable or programming modules
- Internet appliances requiring battery back-up
- Application notes; refer to 201-01-205

FEATURES AND BENEFITS

- · Gold plated BeCu contacts provide high electrical and mechanical performance over 5000 mating cycles
- Unique contact geometry allows for full vertical engagement in pluggable module applications
- Plastic locating bosses and SMT anchor tabs maximizes the mechanical stability of the connector in harsh conditions
- Contact nose incorporates an anti-snag feature to protect during deflection

ELECTRICAL

Current Rating: 2p-4p: 2.0 Amps, 5p-6p: 1.5 Amps

Voltage Rating; 125 VAC

ENVIRONMENTAL

· Operating Temperature: -40°C to +125°C

MECHANICAL

- Insulator Material; Glass-Filled Nylon 46; UL94V0
- Contact Material: Beryllium Copper
- Plating: Gold over Nickel, Tin leads
- · Durability: 5000 Cycles

HOW TO ORDER





No. of Ways

Code	No of Ways	Packing QTY
002	2	1000
003	3	1000
004	4	1000
005	5	1000
006	6	1000



Standard Battery Connector

852 = Battery Connector Right Angle Connector Height: 5.00mm Boss: Yes



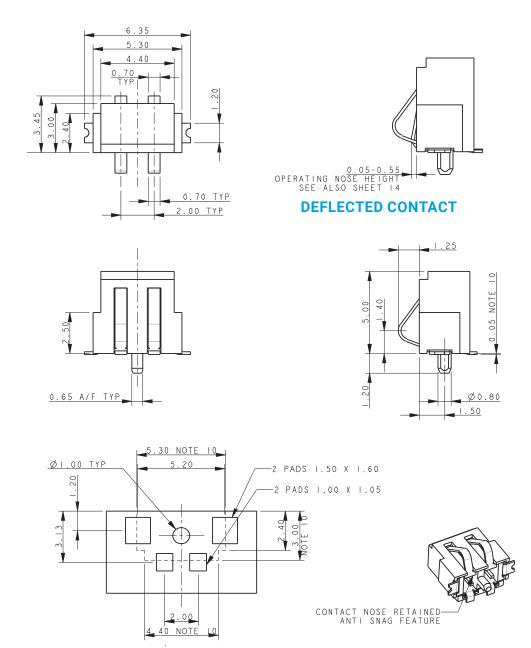
Plating Option

6 = 0.4µm Selective Gold, Pure Tin Tail 8 = 0.8µm Selective Gold, Pure Tin Tail



00





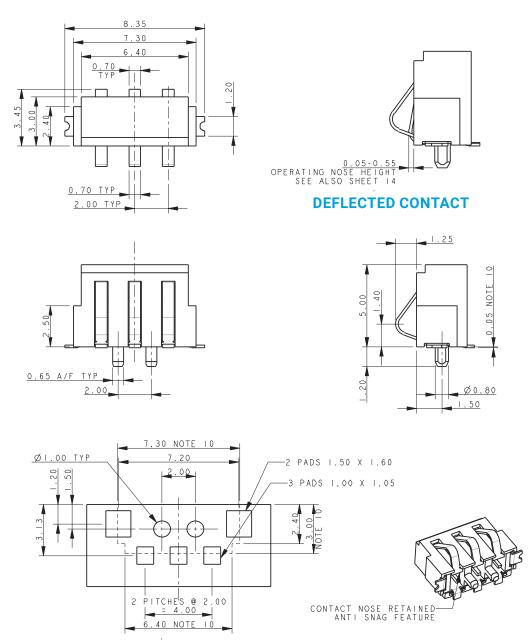
SUGGESTED PCB LAYOUT

NOTES:

- 1. GENERAL TOLERANCE ±0.20 UNLESS STATED.
- FOR FULL PRODUCT DETAILS REFER TO SPECIFICATION 201-01-2014. FOR APPLICATION DATA REFER TO SPECIFICATION 201-01-205.
- FOR MATING PAD DETAILS REFER TO PAGE 44.
- FOR PACKING DETAILS REFER TO PAGE 43
- INSULATION MATERIAL: GLASS FILLED NYLON 46, UL94 V-O, COLOR BLACK.
- CONTACT MATERIAL: BERYLLIUM COPPER.
- CONTACT PLATING: SELECTIVE GOLD OVER NICKEL, PURE TIN ON TAILS.
- BRACKET MATERIAL: TIN PLATED PHOSPHOR BRONZE.
- CONNECTOR OUTLINE.
- 10. COPLANARITY ON ALL CONTACT TAILS AND PADS 0.12MM MAXIMUM.

▼KY□CER3 | The Important Information/Disclaimer is incorporated in the catalog where these specifications came from or available online at www.avx.com/disclaimer/ by reference and should be reviewed in full before placing any order.





SUGGESTED PCB LAYOUT

NOTES:

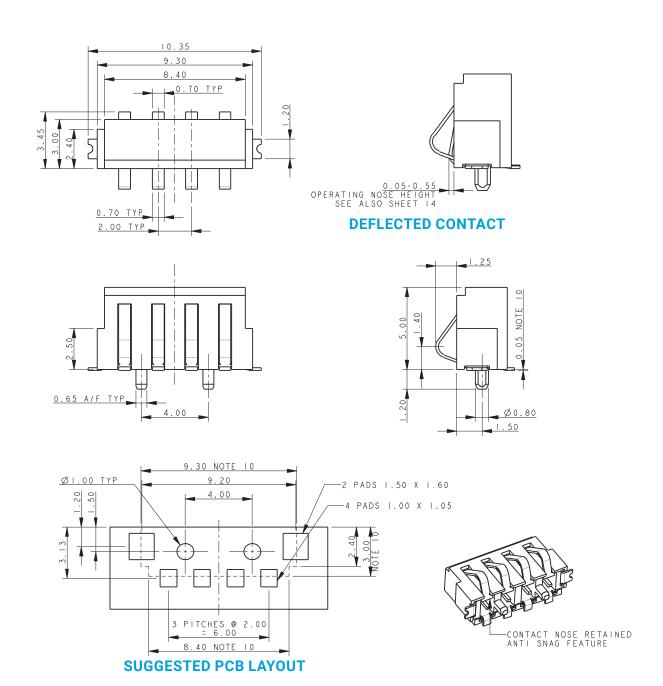
- 1. GENERAL TOLERANCE ±0.20 UNLESS STATED.
- FOR FULL PRODUCT DETAILS REFER TO SPECIFICATION 201-01-2014. FOR APPLICATION DATA REFER TO SPECIFICATION 201-01-205.
- FOR MATING PAD DETAILS REFER TO PAGE 44.
- FOR PACKING DETAILS REFER TO PAGE 43 4.
- INSULATION MATERIAL: GLASS FILLED NYLON 46, UL94 V-O, COLOR BLACK. 5.
- CONTACT MATERIAL: BERYLLIUM COPPER.
- CONTACT PLATING: SELECTIVE GOLD OVER NICKEL, PURE TIN ON TAILS. 7.
- BRACKET MATERIAL: TIN PLATED PHOSPHOR BRONZE. 8.
- CONNECTOR OUTLINE.
- 10. COPLANARITY ON ALL CONTACT TAILS AND PADS 0.12MM MAXIMUM.



☑ KU□CER∃ | The Important Information/Disclaimer is incorporated in the catalog where these specifications came from or available online at www.avx.com/disclaimer/ by reference and should be reviewed in full before placing any order.

41





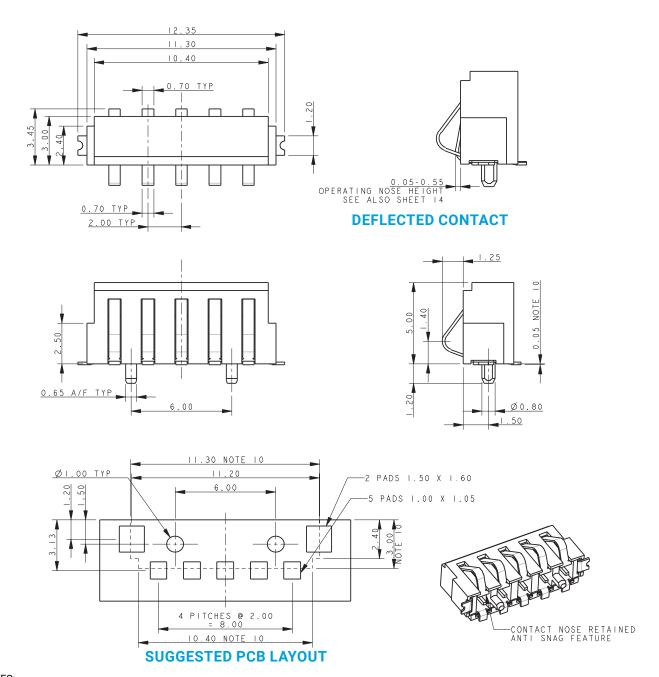
NOTES:

- 1. GENERAL TOLERANCE ±0.20 UNLESS STATED.
- FOR FULL PRODUCT DETAILS REFER TO SPECIFICATION 201-01-2014. FOR APPLICATION DATA REFER TO SPECIFICATION 201-01-205.
- FOR MATING PAD DETAILS REFER TO PAGE 44.
- FOR PACKING DETAILS REFER TO PAGE 43
- INSULATION MATERIAL: GLASS FILLED NYLON 46, UL94 V-O, COLOR BLACK.
- CONTACT MATERIAL: BERYLLIUM COPPER.
- CONTACT PLATING: SELECTIVE GOLD OVER NICKEL, PURE TIN ON TAILS.
- BRACKET MATERIAL: TIN PLATED PHOSPHOR BRONZE.
- CONNECTOR OUTLINE.
- 10. COPLANARITY ON ALL CONTACT TAILS AND PADS 0.12MM MAXIMUM.



▼KY□CER3 | The Important Information/Disclaimer is incorporated in the catalog where these specifications came from or available online at www.avx.com/disclaimer/ by reference and should be reviewed in full before placing any order.





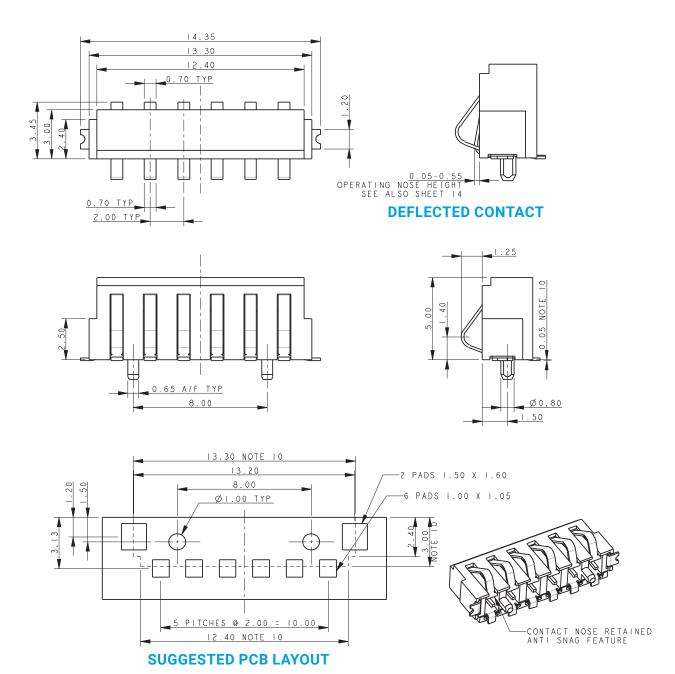
NOTES:

- 1. GENERAL TOLERANCE ±0.20 UNLESS STATED.
- FOR FULL PRODUCT DETAILS REFER TO SPECIFICATION 201-01-2014. FOR APPLICATION DATA REFER TO SPECIFICATION 201-01-205.
- FOR MATING PAD DETAILS REFER TO PAGE 44.
- FOR PACKING DETAILS REFER TO PAGE 43 4.
- INSULATION MATERIAL: GLASS FILLED NYLON 46, UL94 V-O, COLOR BLACK. 5.
- CONTACT MATERIAL: BERYLLIUM COPPER.
- CONTACT PLATING: SELECTIVE GOLD OVER NICKEL, PURE TIN ON TAILS. 7.
- BRACKET MATERIAL: TIN PLATED PHOSPHOR BRONZE. 8.
- CONNECTOR OUTLINE.
- 10. COPLANARITY ON ALL CONTACT TAILS AND PADS 0.12MM MAXIMUM.



☑ KU□CER∃ | The Important Information/Disclaimer is incorporated in the catalog where these specifications came from or available online at www.avx.com/disclaimer/ by reference and should be reviewed in full before placing any order.





NOTES:

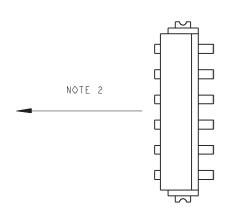
- 1. GENERAL TOLERANCE ±0.20 UNLESS STATED.
- FOR FULL PRODUCT DETAILS REFER TO SPECIFICATION 201-01-2014. FOR APPLICATION DATA REFER TO SPECIFICATION 201-01-205.
- FOR MATING PAD DETAILS REFER TO PAGE 44.
- FOR PACKING DETAILS REFER TO PAGE 43
- INSULATION MATERIAL: GLASS FILLED NYLON 46, UL94 V-O, COLOR BLACK.
- CONTACT MATERIAL: BERYLLIUM COPPER.
- CONTACT PLATING: SELECTIVE GOLD OVER NICKEL, PURE TIN ON TAILS.
- BRACKET MATERIAL: TIN PLATED PHOSPHOR BRONZE.
- CONNECTOR OUTLINE.
- 10. COPLANARITY ON ALL CONTACT TAILS AND PADS 0.12MM MAXIMUM.

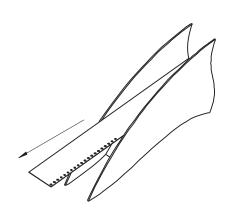
▼KY□CER3 | The Important Information/Disclaimer is incorporated in the catalog where these specifications came from or available online at www.avx.com/disclaimer/ by reference and should be reviewed in full before placing any order.

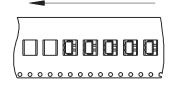
Vertical Mate 2.0mm Pitch 9155-800



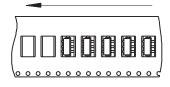
PACKING DETAILS



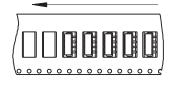




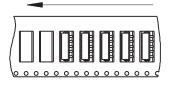
No of Ways	2
REEL QTY	100 without Boss
TAPE WIDTH	24mm
POCKET PITCH	8mm



No of Ways	3
REEL QTY	100 without Boss
TAPE WIDTH	24mm
POCKET PITCH	8mm



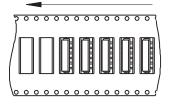
No of Ways	4
REEL QTY	100 without Boss
TAPE WIDTH	24mm
POCKET PITCH	8mm



No of Ways	5
REEL QTY	100 without Boss
TAPE WIDTH	24mm
POCKET PITCH	8mm

NOTES:

- 1. PARTS TO BE PACKED ON 330MM DIAMETER REELS.
- 2. COMPONENT ORIENTATION SHOWN.



No of Ways	6
REEL QTY	100 without Boss
TAPE WIDTH	24mm
POCKET PITCH	8mm

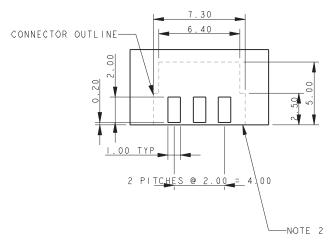


2MM PITCH RIGHT ANGLE - MATING PADS

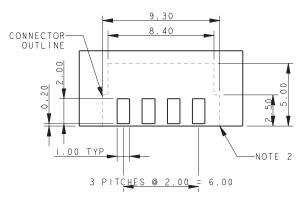
2 WAY - MATING PADS

CONNECTOR OUTLINE-00 1.00 TYP -NOTE 2 2.00

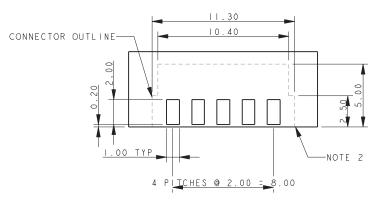
3 WAY - MATING PADS



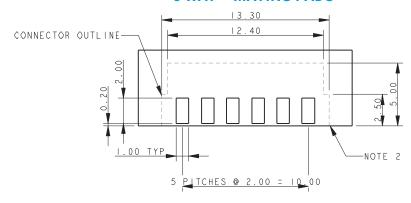
4 WAY - MATING PADS



5 WAY - MATING PADS



6 WAY - MATING PADS

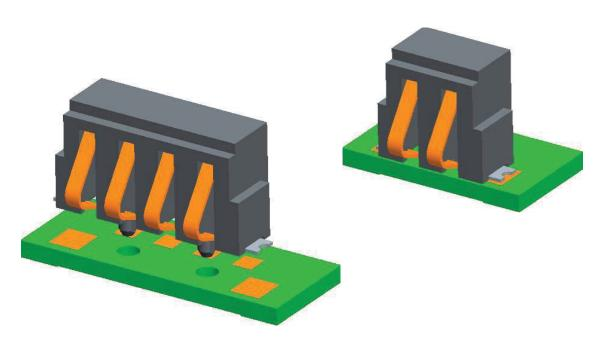


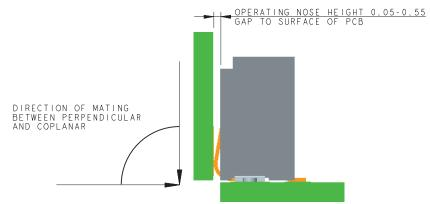
NOTES:

- 1. SUGGESTED MATING PADS FOR RIGHT ANGLE BATTERY CONNECTOR.
- TOP SURFACE OF SMT PCB/BASE OF CONNECTOR.
- PREFERED PLATING ON PADS, GOLD OVER NICKEL.



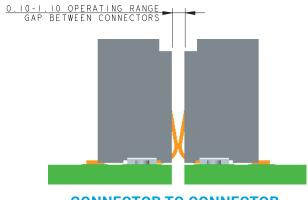
2MM PITCH RIGHT ANGLE CONNECTOR





BOARD TO BOARD/COMPONENT

(REFER TO APPLICATION NOTES 201-01-205)



CONNECTOR TO CONNECTOR

(REFER TO APPLICATION NOTES 201-01-205)

