RoHS Reach Halogen Free Pb Free



MLG0603P2N8CTD25

Applications	Automotive Grade
Feature	AEC-Q200 AEC-Q200  Multilayer  Mon-Mag Core Non-Magnetic Core (Dielectric Ceramic)  High Q High Q
Series   Type	MLG-P
Status	Production
Brand	TDK



Size		
Length(L)	0.60mm ±0.03mm	
Width(W)	0.30mm ±0.03mm	
Thickness   Height	0.30mm ±0.03mm	
Recommended Land Pattern (A)	0.25mm Nom.	
Recommended Land Pattern (B)	0.30mm Nom.	
Recommended Land Pattern (C)	0.30mm Nom.	

Electrical Characteristics			
Inductance	2.8nH ±0.2nH at 500MHz		
Rated Current	500mA		
DC Resistance [Typ.]	100mΩ		
DC Resistance [Max.]	200mΩ		
Self Resonant Frequency [Min.]	7.5GHz		
Self Resonant Frequency [Typ.]	9.9GHz		
Q [Min.]	14 at 500MHz		
Q [Typ.]	17 at 500MHz		

Other		
Operating Temp. Range (Including Self-Temp. Rise)	-55 to 125°C	
Soldering Method	Reflow	
AEC-Q200	YES	
Packing	Punched (Paper)Taping [180mm Reel, Tape width 8mm]	
Package Quantity	15000pcs	
Weight	0.0002g	

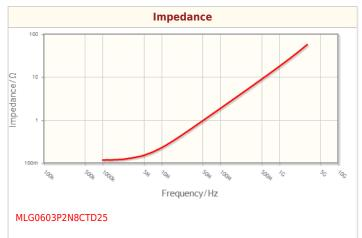
 $<sup>!\ \</sup>mbox{Images}$  are for reference only and show exemplary products.

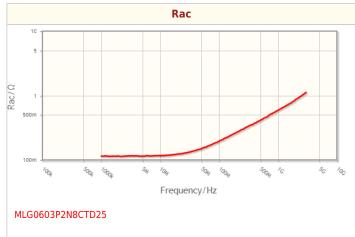
<sup>!</sup> This PDF document was created based on the data listed on the TDK Corporation website.

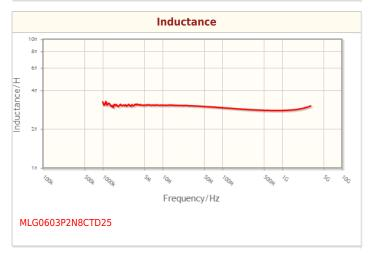
 $<sup>! \ \</sup>mbox{All specifications}$  are subject to change without notice.

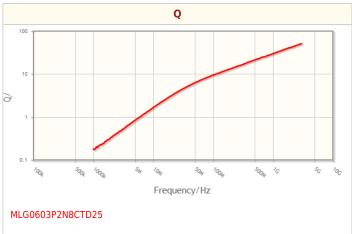
RoHS Reach Halogen Free Pb Free

## Characteristic Graphs(This is reference data, and does not guarantee the products characteristics.)







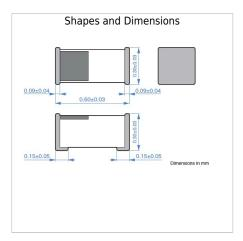


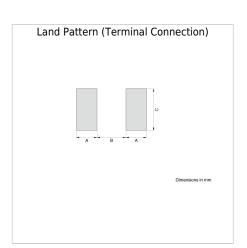
<sup>!</sup> Images are for reference only and show exemplary products.

<sup>!</sup> This PDF document was created based on the data listed on the TDK Corporation website.

<sup>!</sup> All specifications are subject to change without notice.

## **Associated Images**





 $<sup>!\ \</sup>mbox{Images}$  are for reference only and show exemplary products.

<sup>!</sup> This PDF document was created based on the data listed on the TDK Corporation website.

<sup>!</sup> All specifications are subject to change without notice.