

公TDK SMD / SMT Inductors (Coils)

NLV25T-015J-PF RoHS Reach Halogen Free

Applications	Commercial Grade	
Feature	No Directivity Wire Wound Wire Wound Ferrite Core	
Series Type	NLV25-PF	
Status	Production (Not Recommended for New Design) Recommended Alternate Part No. : NLV25T-015J-EF (Interchangeability is not guaranteed.)	
Brand	TDK	



Size		
Length(L)	2.50mm ±0.20mm	
Width(W)	2.00mm ±0.10mm	
Thickness Height	1.80mm ±0.10mm	
Recommended Land Pattern (A)	1.00mm Nom.	
Recommended Land Pattern (B)	1.50mm Nom.	
Recommended Land Pattern (C)	1.50mm Nom.	

Electrical Characteristics		
Inductance	15nH ±5% at 100MHz	
Rated Current	480mA	
DC Resistance [Typ.]		
DC Resistance [Max.]	290mΩ	
Self Resonant Frequency [Min.]	2GHz	
Self Resonant Frequency [Typ.]		
Q [Min.]	15 at 100MHz	
Q [Typ.]		

Other		
Operating Temp. Range (Including Self-Temp. Rise)	-40 to 105°C	
	Wave (Flow)	
Soldering Method	Reflow	
	Iron Soldering	
AEC-Q200	NO	
Packing	Embossed (Plastic)Taping [180mm Reel]	
Package Quantity	2000pcs	
Weight	0.025g	

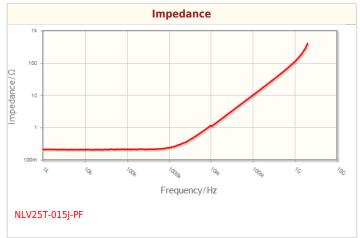
[!] Images are for reference only and show exemplary products.

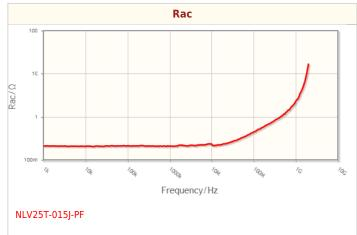
[!] This PDF document was created based on the data listed on the TDK Corporation website.

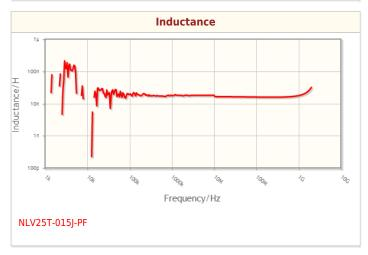
 $^{! \ \}mbox{All specifications}$ are subject to change without notice.

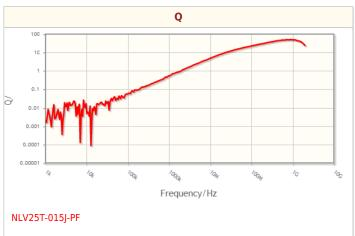
RoHS Reach Halogen Free

Characteristic Graphs(This is reference data, and does not guarantee the products characteristics.)









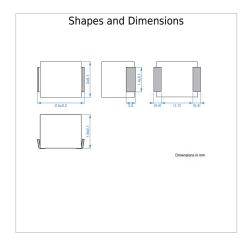
[!] Images are for reference only and show exemplary products.

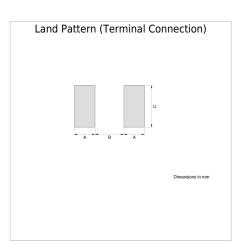
[!] This PDF document was created based on the data listed on the TDK Corporation website.

[!] All specifications are subject to change without notice.

RoHS Reach Halogen Free

Associated Images





[!] Images are for reference only and show exemplary products.

[!] This PDF document was created based on the data listed on the TDK Corporation website.

 $^{! \ \}mbox{All specifications}$ are subject to change without notice.