RoHS Reach Halogen Free Pb Free



MLG0603P3N1CTD25

Applications	Automotive Grade	
Feature	AEC-Q200 AEC-Q200	
	Multilayer Multilayer	
	Non-Mag Core Non-Magnetic Core (Dielectric Ceramic)	
	High Q High Q	
Series Type	MLG-P	
Status	Production	
Brand	TDK	



9	Size
Length(L)	0.60mm ±0.03mm
Width(W)	0.30mm ±0.03mm
Thickness Height	0.30mm ±0.03mm
Recommended Land Pattern (A)	0.25mm Nom.
Recommended Land Pattern (B)	0.30mm Nom.
Recommended Land Pattern (C)	0.30mm Nom.

Electrical Characteristics			
Inductance	3.1 nH ± 0.2 nH at 500 MHz		
Rated Current	450mA		
DC Resistance [Typ.]	100mΩ		
DC Resistance [Max.]	200mΩ		
Self Resonant Frequency [Min.]	7.5GHz		
Self Resonant Frequency [Typ.]	8.8GHz		
Q [Min.]	14 at 500MHz		
Q [Typ.]	17 at 500MHz		

Other			
Operating Temp. Range (Including Self-Temp. Rise)	-55 to 125°C		
Soldering Method	Reflow		
AEC-Q200	YES		
Packing	Punched (Paper)Taping [180mm Reel, Tape width 8mm]		
Package Quantity	15000pcs		
Weight	0.0002g		

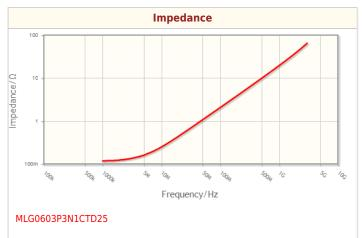
 $^{!\ \}mbox{Images}$ are for reference only and show exemplary products.

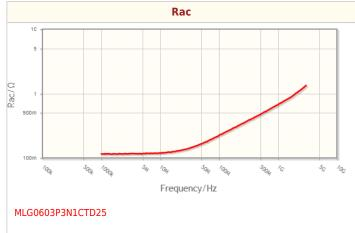
[!] This PDF document was created based on the data listed on the TDK Corporation website.

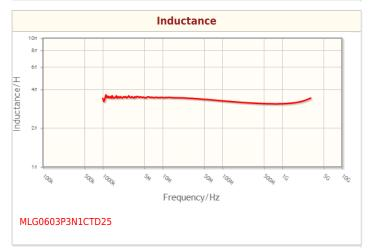
[!] All specifications are subject to change without notice.

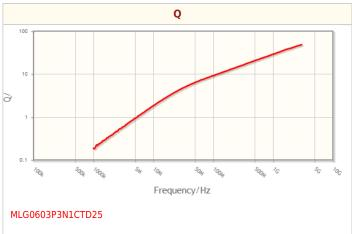
RoHS Reach Halogen Free Pb Free

Characteristic Graphs(This is reference data, and does not guarantee the products characteristics.)







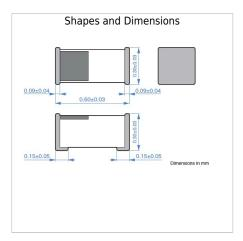


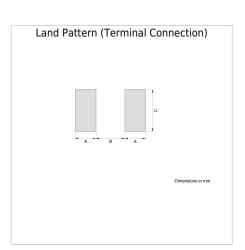
[!] Images are for reference only and show exemplary products.

[!] This PDF document was created based on the data listed on the TDK Corporation website.

[!] All specifications are subject to change without notice.

Associated Images





 $^{!\ \}mbox{Images}$ are for reference only and show exemplary products.

[!] This PDF document was created based on the data listed on the TDK Corporation website.

[!] All specifications are subject to change without notice.