⊘TDK Inductors(Coils)

MLG0603SR11JT000

Applications		Commercial Grade
Feature	Multilayer	Multilayer
_	Non-Mag Core	Non-Magnetic Core (Dielectric Ceramic)
Series	MLG Series / MLG0603S Type	
Status	PROD	



Size		
Length(L)	0.60mm +/-0.03mm	
Width(W)	0.30mm +/-0.03mm	
Thickness(T)	0.30mm +/-0.03mm	
Recommended Land Pattern (A)	0.25mm Nom.	
Recommended Land Pattern (B)	0.30mm Nom.	
Recommended Land Pattern (C)	0.30mm Nom.	

Electrical Characteristics			
Inductance	110nH +/-5% at 100MHz		
Rated Current (Temperature Rise) [Max.]	50mA (20degC Rise)		
Self-Resonant Frequency [Min.]	770MHz		
Self-Resonant Frequency [Typ.]	940MHz		
Q [Min.]	5 at 100MHz		
Q [Typ.]	7 at 100MHz		
DC Resistance [Nom.]	5.24Ω		
DC Resistance [Max.]	6.5Ω		

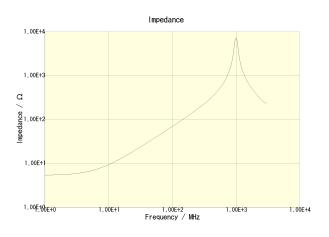
Other				
Operating Temp. Range (Including Self-Temp. Rise)	-55 to 125degC			
Soldering Method	Reflow, Iron Soldering			
AEC Q200	No			
Packing	Punched (Paper)Taping [180mm Reel]			
Package Quantity	15000Pcs Min.			
Weight	0.0002g			

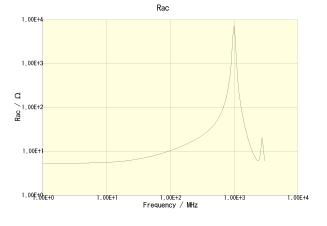
This PDF document was created based on the data listed on the TDK Corporation website.All specifications are subject to change without notice.

⊗TDK Inductors(Coils)

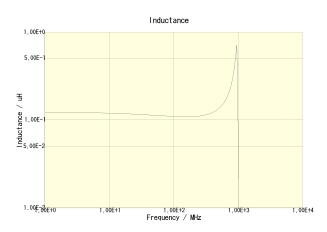
MLG0603SR11JT000

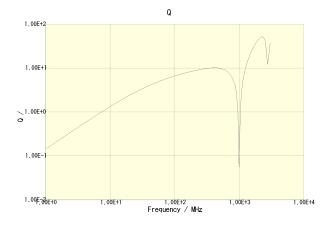
Characteristic Graphs (This is reference data, and does not guarantee the product's characteristics.)





MLG0603SR11JT000





MLG0603SR11JT000

MLG0603SR11JT000

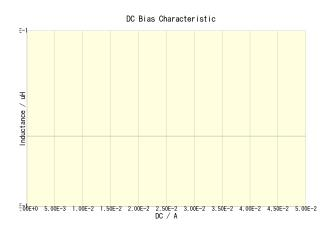
MLG0603SR11JT000

•This PDF document was created based on the data listed on the TDK Corporation website. •All specifications are subject to change without notice.





MLG0603SR11JT000

Characteristic Graphs (This is reference data, and does not guarantee the product's characteristics.)



MLG0603SR11JT000(Amb. Temp. = 20degc)





This PDF document was created based on the data listed on the TDK Corporation website.All specifications are subject to change without notice.