

Features

- 50 kA max. discharge current rating
- Multi-pole uni-block design
- DIN Rail mountable
- UL 60691 compliant integrated thermal disconnect
- Visual fault indicator
- Remote signalling capability

- Compact design ideal for limited spaces
- RoHS compliant*

1250 Series General Duty AC Surge Protective Device

General Information

The Bourns® Model 1250 Series is a general duty Surge Protective Device (SPD) designed to protect high risk electrical service entrance and branch panels. This SPD is intended to be installed at the front end of the installation, in the main switchboard, close to sensitive terminals or in installations without LPS (lightning rods).

The Model 1250 Series is a single-pole module that can be configured for both common mode and differential mode protection in single and three phase applications up to 480 V.

V: High energy varistor Ft: Thermal fuse C: Remote signaling contact t°: Thermal disconnection system

Electrical Characteristics

Characteristic	Model No.				
	1250-xS-120	1250-xS-230	1250-xS-400	1250-xS-480	
AC Network	120/240 V, 120/208 V	220/380 V, 240/415 V	220/380 V, 277/480 V, 347/600 V	347/600 V, 480 V	
Connection Mode	1-Pole, L-N or L-G				
AC System	IT, TT, TN, Single, Split Phase, Delta, Wye				
Max. Operating Voltage (MCOV)	150 V	275 V	420 V	550 V	
TOV Withstand	230 V	440 V	440 V	770 V	
Leakage Current at Uc	< 1 mA				
Follow Current	None				
UL Nominal Discharge Current (In) 15 Impulses 8/20 µs	20 kA				
Max. Discharge Current (I _{max}) 1 Impulse 8/20 µs	50 kA				
UL Voltage Protection Rating (VPR)	700 V	1000 V	1200 V	1800 V	
Protection Level (Up)	0.9 kV	1.25 kV	1.8 kV	2.5 kV	
UL Short-Circuit Current Rating (SCCR)	100kAIC				

General Characteristics

Characteristic	Model No.				
	1250-xS-120	1250-xS-230	1250-xS-400	1250-xS-480	
Thermal Disconnector	UL 60691				
Overcurrent Protection	Time Delay - 125 A Max.				
Connection	By Screw Terminals, #6 AWG Max.				
Dimensions	90 x 18 x 67 mm / (3.543 x 0.709 x 2.638 ln.)				
Mounting	DIN Rail, 35 mm Symmetrical				
Remote Signal Indicator	250 Vac Max., 2 A				
Enclosure Material	Thermoplastic UL 94V0				

Environmental Characteristics

Characteristic	Model No.				
Characteristic	1250-xS-120	1250-xS-230	1250-xS-400	1250-xS-480	
Operating Temperature	-50 °C to +85 °C				
Operating Altitude	13,000 ft. (4,000 m)				
Relative Humidity	5 to 95 % Non-condensing, up to 100 % External				
Environmental Rating	IP 20				

^{*}RoHS Directive 2015/863, Mar 31, 2015 and Annex.

Specifications are subject to change without notice.

Users should verify actual device performance in their specific applications.

The products described herein and this document are subject to specific disclaimers as set forth on the last page of this document, and at www.bourns.com/legal/disclaimer.pdf.

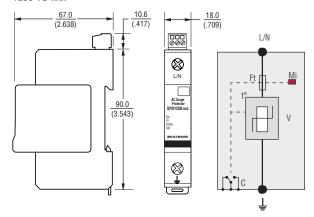
Applications

- Electrical service entrance
- Branch panels

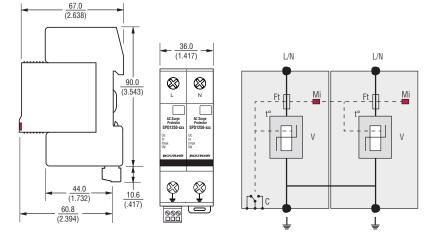
1250 Series General Duty AC Surge Protective Device

Product Dimensions and Schematics

1250-1S-xxx

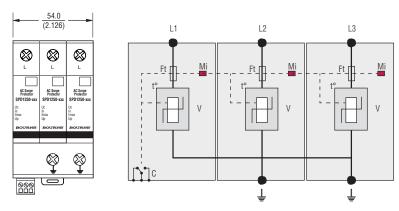


1250-2S-xxx



MM DIMENSIONS: (INCHES)

1250-3S-xxx



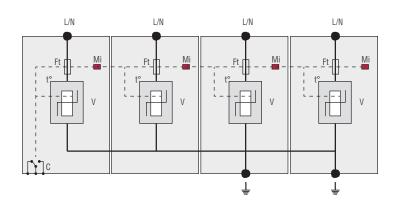
Specifications are subject to change without notice.
Users should verify actual device performance in their specific applications.
The products described herein and this document are subject to specific disclaimers as set forth on the last page of this document, and at www.bourns.com/legal/disclaimer.pdf.

1250 Series General Duty AC Surge Protective Device

Product Dimensions and Schematics (Continued)

1250-4S-xxx





MM DIMENSIONS: (INCHES)

Standards Compliance

IEC61643-1 - International Class I, Class II EN 61643-11 - Europe.......Class I, Class II NF EN 61643-11 - France Class I, Class II UL1449 3rd Edition - USA Type 4, Type 2 Location UL1449 3rd Edition - Canada......Type 4, Type 2 Location CSA C22.2 No. 8-M1986...... Class 9091 32, Class 9091 92 RoHS Directive 2002/95/EC Jan. 27, 2003 including annex and

RoHS Recast 2011/65/EU June 8, 2011

How To Order 1250 - x S - xxx Series Configuration -1 = One Protected Pole 2 = Two Protected Poles 3 = Three Protected Poles 4 = Four Protected Poles Remote Signaling Code S = Remote Signaling Operating Voltage

120 = 120/240 V, 120/208 V 230 = 220/380 V, 240/415 V

400 = 220/380 V, 277/480 V, 347/600 V

480 = 347/600 V, 480 V

BOURNS®

Asia-Pacific: Tel: +886-2 2562-4117 • Email: asiacus@bourns.com

EMEA: Tel: +36 88 885 877 • Email: eurocus@bourns.com

The Americas: Tel: +1-951 781-5500 • Email: americus@bourns.com

www.bourns.com

REV. 10/19

Specifications are subject to change without notice.

Users should verify actual device performance in their specific applications.

The products described herein and this document are subject to specific disclaimers as set forth on the last page of this document, and at www.bourns.com/legal/disclaimer.pdf.

Legal Disclaimer Notice

BOURNS

This legal disclaimer applies to purchasers and users of Bourns® products manufactured by or on behalf of Bourns, Inc. and its affiliates (collectively, "Bourns").

Unless otherwise expressly indicated in writing, Bourns® products and data sheets relating thereto are subject to change without notice. Users should check for and obtain the latest relevant information and verify that such information is current and complete before placing orders for Bourns® products.

The characteristics and parameters of a Bourns® product set forth in its data sheet are based on laboratory conditions, and statements regarding the suitability of products for certain types of applications are based on Bourns' knowledge of typical requirements in generic applications. The characteristics and parameters of a Bourns® product in a user application may vary from the data sheet characteristics and parameters due to (i) the combination of the Bourns® product with other components in the user's application, or (ii) the environment of the user application itself. The characteristics and parameters of a Bourns® product also can and do vary in different applications and actual performance may vary over time. Users should always verify the actual performance of the Bourns® product in their specific devices and applications, and make their own independent judgments regarding the amount of additional test margin to design into their device or application to compensate for differences between laboratory and real world conditions.

Unless Bourns has explicitly designated an individual Bourns® product as meeting the requirements of a particular industry standard (e.g., ISO/TS 16949) or a particular qualification (e.g., UL listed or recognized), Bourns is not responsible for any failure of an individual Bourns® product to meet the requirements of such industry standard or particular qualification. Users of Bourns® products are responsible for ensuring compliance with safety-related requirements and standards applicable to their devices or applications.

Bourns® products are not recommended, authorized or intended for use in nuclear, lifesaving, life-critical or life-sustaining applications, nor in any other applications where failure or malfunction may result in personal injury, death, or severe property or environmental damage. Unless expressly and specifically approved in writing by two authorized Bourns representatives on a case-by-case basis, use of any Bourns® products in such unauthorized applications might not be safe and thus is at the user's sole risk. Life-critical applications include devices identified by the U.S. Food and Drug Administration as Class III devices and generally equivalent classifications outside of the United States.

Bourns expressly identifies those Bourns® standard products that are suitable for use in automotive applications on such products' data sheets in the section entitled "Applications." Unless expressly and specifically approved in writing by two authorized Bourns representatives on a case-by-case basis, use of any other Bourns® standard products in an automotive application might not be safe and thus is not recommended, authorized or intended and is at the user's sole risk. If Bourns expressly identifies a sub-category of automotive application in the data sheet for its standard products (such as infotainment or lighting), such identification means that Bourns has reviewed its standard product and has determined that if such Bourns® standard product is considered for potential use in automotive applications, it should only be used in such sub-category of automotive applications. Any reference to Bourns® standard product in the data sheet as compliant with the AEC-Q standard or "automotive grade" does not by itself mean that Bourns has approved such product for use in an automotive application.

Bourns® standard products are not tested to comply with United States Federal Aviation Administration standards generally or any other generally equivalent governmental organization standard applicable to products designed or manufactured for use in aircraft or space applications. Bourns expressly identifies Bourns® standard products that are suitable for use in aircraft or space applications on such products' data sheets in the section entitled "Applications." Unless expressly and specifically approved in writing by two authorized Bourns representatives on a case-by-case basis, use of any other Bourns® standard product in an aircraft or space application might not be safe and thus is not recommended, authorized or intended and is at the user's sole risk.

The use and level of testing applicable to Bourns® custom products shall be negotiated on a case-by-case basis by Bourns and the user for which such Bourns® custom products are specially designed. Absent a written agreement between Bourns and the user regarding the use and level of such testing, the above provisions applicable to Bourns® standard products shall also apply to such Bourns® custom products.

Users shall not sell, transfer, export or re-export any Bourns® products or technology for use in activities which involve the design, development, production, use or stockpiling of nuclear, chemical or biological weapons or missiles, nor shall they use Bourns® products or technology in any facility which engages in activities relating to such devices. The foregoing restrictions apply to all uses and applications that violate national or international prohibitions, including embargos or international regulations. Further, Bourns® products and Bourns technology and technical data may not under any circumstance be exported or re-exported to countries subject to international sanctions or embargoes. Bourns® products may not, without prior authorization from Bourns and/or the U.S. Government, be resold, transferred, or re-exported to any party not eligible to receive U.S. commodities, software, and technical data.

To the maximum extent permitted by applicable law, Bourns disclaims (i) any and all liability for special, punitive, consequential, incidental or indirect damages or lost revenues or lost profits, and (ii) any and all implied warranties, including implied warranties of fitness for particular purpose, non-infringement and merchantability.

For your convenience, copies of this Legal Disclaimer Notice with German, Spanish, Japanese, Traditional Chinese and Simplified Chinese bilingual versions are available at:

Web Page: http://www.bourns.com/legal/disclaimers-terms-and-policies

PDF: http://www.bourns.com/docs/Legal/disclaimer.pdf