RoHS Reach Halogen Free Pb Free



Applications	Automotive Grade
Feature	AEC-Q200 AEC-Q200
	<u>Multilayer</u> Multilayer
	Shield Magnetic Shield
	Ferrite Core Ferrite Core
Series Type	MLF
Status	Production
Brand	TDK



Size		
Length(L)	2.00mm ±0.20mm	
Width(W)	1.25mm ±0.20mm	
Thickness Height	0.85mm ±0.20mm	
Recommended Land Pattern (A)	0.80mm Nom.	
Recommended Land Pattern (B)	1.00mm Nom.	
Recommended Land Pattern (C)	1.20mm Nom.	

Electrical Characteristics		
Inductance	1.8µH ±20% at 10MHz	
Rated Current (L Change) [Typ.]		
Rated Current (L Change) [Max.]	80mA	
Rated Current (Temperature Rise) [Typ.]		
Rated Current (Temperature Rise) [Max.]		
DC Resistance [Typ.]	200mΩ	
DC Resistance [Max.]	450mΩ	
Self Resonant Frequency [Min.]	90MHz	
Self Resonant Frequency [Typ.]	130MHz	
Q [Min.]	45 at 10MHz	
Q [Typ.]	60 at 10MHz	

Other		
Operating Temp. Range (Including Self-Temp. Rise)	-55 to 125°C	
Caldarina Mathad	Reflow	
Soldering Method	Iron Soldering	
AEC-Q200	YES	
Packing	Punched (Paper)Taping [180mm Reel]	
Package Quantity	4000pcs	
Weight	0.01g	

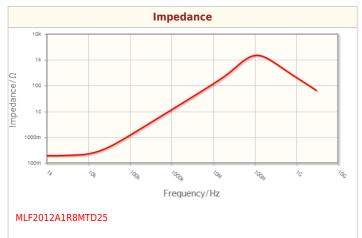
 $^{!\ \}mbox{Images}$ are for reference only and show exemplary products.

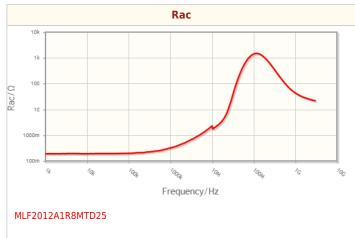
[!] This PDF document was created based on the data listed on the TDK Corporation website.

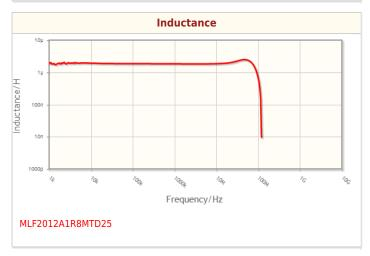
[!] All specifications are subject to change without notice.

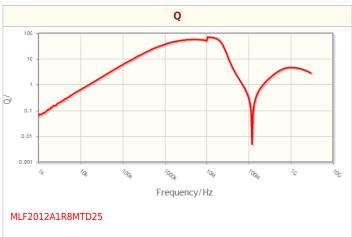
RoHS Reach Halogen Free Pb Free

Characteristic Graphs(This is reference data, and does not guarantee the products characteristics.)









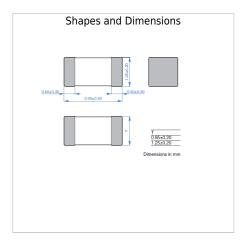
[!] Images are for reference only and show exemplary products.

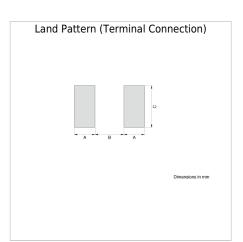
[!] This PDF document was created based on the data listed on the TDK Corporation website.

[!] All specifications are subject to change without notice.



Associated Images





 $^{!\ \}mbox{Images}$ are for reference only and show exemplary products.

[!] This PDF document was created based on the data listed on the TDK Corporation website.

[!] All specifications are subject to change without notice.