RoHS Reach Halogen Free Pb Free



MLF2012C330KTD25

Applications	Automotive Grade
Feature	AEC-Q200 AEC-Q200 Multilayer Multilayer Shield Magnetic Shield
	Ferrite Core
Series Type	MLF
Status	Production
Brand	TDK



9	Size
Length(L)	2.00mm ±0.20mm
Width(W)	1.25mm ±0.20mm
Thickness Height	1.25mm ±0.20mm
Recommended Land Pattern (A)	0.80mm Nom.
Recommended Land Pattern (B)	1.00mm Nom.
Recommended Land Pattern (C)	1.20mm Nom.

Electrical Characteristics		
Inductance	33μH ±10% at 400kHz	
Rated Current (L Change) [Typ.]		
Rated Current (L Change) [Max.]	5mA	
Rated Current (Temperature Rise) [Typ.]		
Rated Current (Temperature Rise) [Max.]		
DC Resistance [Typ.]	550mΩ	
DC Resistance [Max.]	1.1Ω	
Self Resonant Frequency [Min.]	15MHz	
Self Resonant Frequency [Typ.]	28MHz	
Q [Min.]	30 at 400kHz	
Q [Typ.]	45 at 400kHz	

Other		
Operating Temp. Range (Including Self-Temp. Rise)	-40 to 85°C	
Coldaring Mathad	Reflow	
Soldering Method	Iron Soldering	
AEC-Q200	YES	
Packing	Embossed (Plastic)Taping [180mm Reel]	
Package Quantity	2000pcs	
Weight	0.014g	

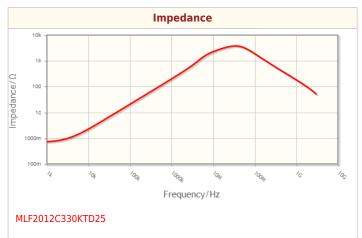
 $^{!\ \}mbox{Images}$ are for reference only and show exemplary products.

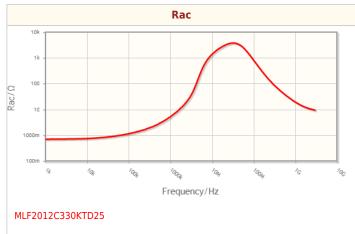
[!] This PDF document was created based on the data listed on the TDK Corporation website.

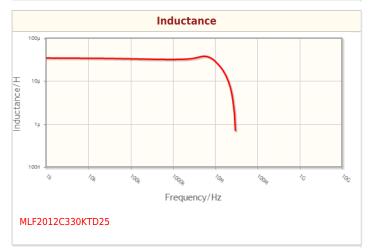
[!] All specifications are subject to change without notice.

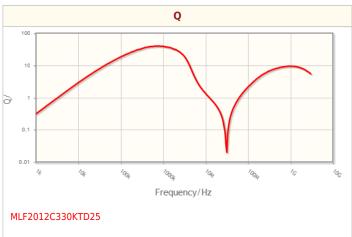
RoHS Reach Halogen Free Pb Free

Characteristic Graphs(This is reference data, and does not guarantee the products characteristics.)







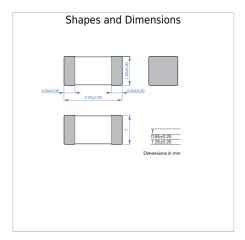


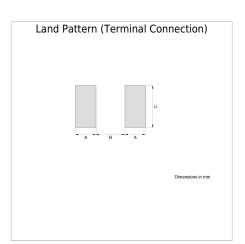
[!] Images are for reference only and show exemplary products.

[!] This PDF document was created based on the data listed on the TDK Corporation website.

[!] All specifications are subject to change without notice.

Associated Images





 $^{!\ \}mbox{Images}$ are for reference only and show exemplary products.

[!] This PDF document was created based on the data listed on the TDK Corporation website.

[!] All specifications are subject to change without notice.