

August 2016

Multilayer Triplexer

For 1560-1606MHz / 2400-2500MHz / 4900-5950MHz

TPX205950MT-7110A1

2.0x1.25mm [EIA 0805]*

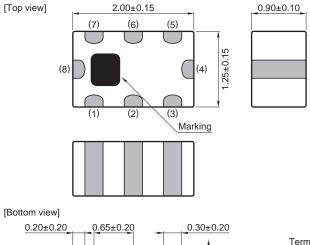
* Dimensions Code JIS[EIA]

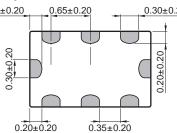
For 1560-1606MHz / 2400-2500MHz / 4900-5950MHz

公TDK

TPX205950MT-7110A1

SHAPES AND DIMENSIONS

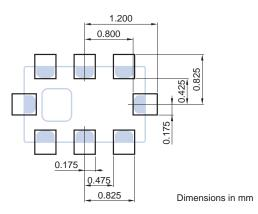




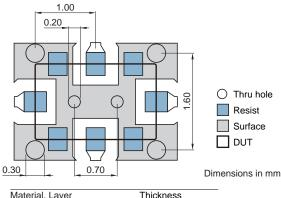
Terminal functions		
1	GND	
2	Common port	
2 3 4	GND	
	Low-band port	
5	GND	
6	High-band port	
7	GND	
8	Middle-band port	

Dimensions in mm

RECOMMENDED LAND PATTERN



EVALUATION BOARD



Material, Layer	Thickness
Top Resist	Resist
Copper Surface Pattern	0.035mm
FR-4	0.10mm
Copper Inner GND	0.018mm
FR-4	0.30mm
Copper Bottom GND	0.035mm

Line width should be designed to match 50Ω characteristic impedance, depending on PCB material and thickness.

O RoHS Directive Compliant Product: See the following for more details.https://product.tdk.com/info/en/environment/rohs/index.html

• All specifications are subject to change without notice.

TPX205950MT-7110A1

ELECTRICAL CHARACTERISTICS

LOW-BAND

ltem	Frequency Range (MHz)	Min.	Тур.	Max.
Incortion Loop (dP)	1560 to 1606	—	0.38	0.60
Insertion Loss (dB)	1560 to 1606	_	0.46	0.70 (-40 to +85°C)
Return Loss (dB)	1560 to 1606	9.54	20	_
	2400 to 2500	14	17	_
Attenuetion (dP)	4800 to 6000	15	21	_
Attenuation (dB)	2400 to 2500	13	17	_
	4800 to 6000	15	21	
Characteristic Impedance (Ω)			50 (Nominal)	

• Ta: +25±5°C

MIDDLE-BAND

Item	Frequency Range (MHz)	Min.	Тур.	Max.
Insertion Loss (dP)	2400 to 2500	<u> </u>	0.62	0.73
Insertion Loss (dB)	2400 to 2500	—	0.68	0.81 (-40 to +85°C)
Return Loss (dB)	2400 to 2500	9.54	13	—
	860 to 960	10	12	—
	1545 to 1605	13	18	—
	3600 to 3750	8	11	—
	4800 to 5000	20	34	_
	7200 to 7500	10	25	_
Attenuetion (dB)	9600 to 10000	5	13	_
Attenuation (dB)	860 to 960	10	12	— (–40 to +85°C)
	1545 to 1605	13	18	— (–40 to +85°C)
	3600 to 3750	8	10	— (–40 to +85°C)
	4800 to 5000	20	33	— (–40 to +85°C)
	7200 to 7500	10	26	— (–40 to +85°C)
	9600 to 10000	5	15	— (–40 to +85°C)
Characteristic Impedance (Ω)			50 (Nominal)	

• Ta: +25±5°C

HIGH-BAND

ltem	Frequency Range (MHz)	Min.	Тур.	Max.
Incertion Lass (dD)	4900 to 5950	_	0.50	0.80
Insertion Loss (dB)	4900 to 5950	—	0.60	0.92 (-40 to +85°C)
Return Loss (dB)	4900 to 5950	9.54	17	—
	860 to 960	24	26	—
	1545 to 1605	24	27	—
	1710 to 1990	25	28	—
	2170	30	32	—
	8820 to 9800	14	22	—
Attenuetion (dP)	9800 to 11800	25	29	_
Attenuation (dB)	860 to 960	24	26	— (–40 to +85°C)
	1545 to 1605	24	27	— (–40 to +85°C)
	1710 to 1990	25	28	— (–40 to +85°C)
	2170	30	33	— (–40 to +85°C)
	8820 to 9800	14	22	— (–40 to +85°C)
	9800 to 11800	22	28	— (-40 to +85°C)
Characteristic Impedance (Ω)			50 (Nominal)	

• Ta: +25±5°C

• All specifications are subject to change without notice.

ELECTRICAL CHARACTERISTICS

ltem		Frequency Range (MHz)	Min.	Тур.	Max.
Isolation (dB)	Middle to High	4800 to 5000	20	29	_
	Middle to Low	1559 to 1606	15	21	—
	High to Low	1559 to 1606	24	27	_
Characteristic Impedance (Ω)			50 (Nominal)		

• Ta: +25±5°C

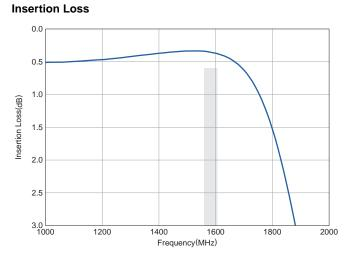
TEMPERATURE RANGE

Operating temperature	Storage temperature
(°C)	(°C)
-40 to +85	-40 to +85

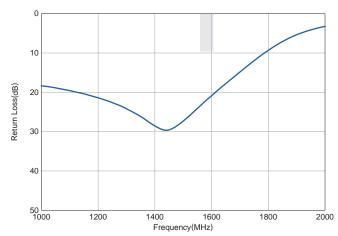
• All specifications are subject to change without notice.

FREQUENCY CHARACTERISTICS

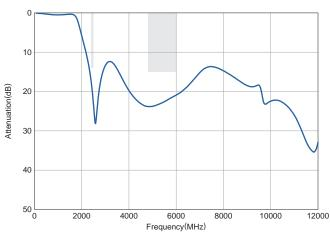


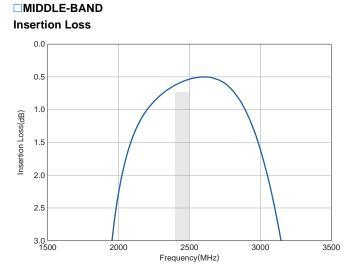


Return Loss

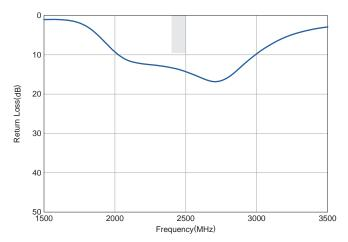




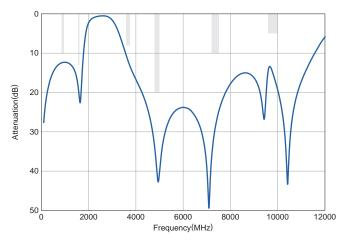




Return Loss



Attenuation



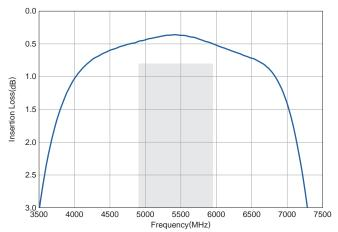
• All specifications are subject to change without notice.

TPX205950MT-7110A1

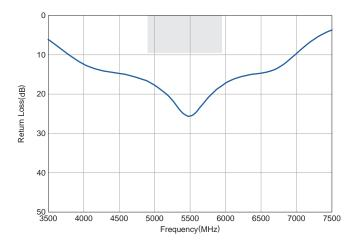
FREQUENCY CHARACTERISTICS

□HIGH-BAND

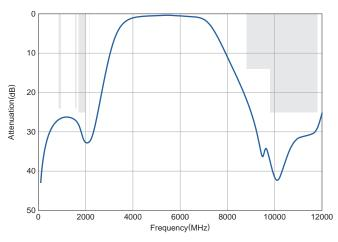
Insertion Loss







Attenuation

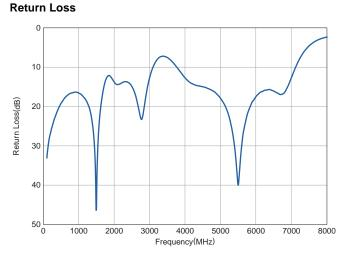


• All specifications are subject to change without notice.

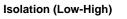
TPX205950MT-7110A1

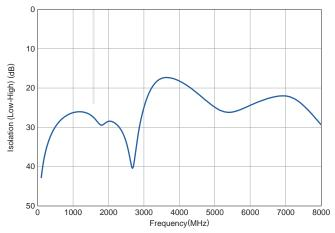
FREQUENCY CHARACTERISTICS

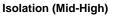


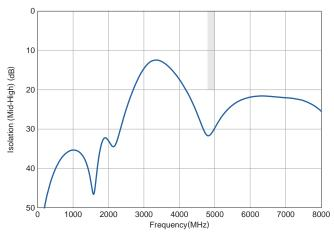


Isolation (Low-Mid) 0 10 Isolation (Low-Mid) (dB) 20 30 40 50 L 6000 8000 1000 2000 3000 4000 5000 7000 Frequency(MHz)



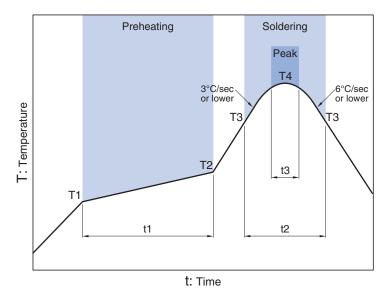






• All specifications are subject to change without notice.

RECOMMENDED REFLOW PROFILE



Soldering Preheating Critical zone (T3 to T4) Peak Temp. Time Temp. Time Temp. Time T1 T2 **T**4 t1 ТЗ t2 t3* 150°C 200°C 60 to 120sec 217°C 60 to 120sec 240 to 260°C 30sec max.

 * t3 : Time within 5°C of actual peak temperature

The maximum number of reflow is 3.

• All specifications are subject to change without notice.

REMINDERS FOR USING THESE PRODUCTS

Before using these products, be sure to request the delivery specifications.

SAFETY REMINDERS

Please pay sufficient attention to the warnings for safe designing when using these products.

▲ REMINDERS

The products listed on this catalog are intended for use in general electronic equipment (AV equipment, telecommunications equipment, home appliances, amusement equipment, computer equipment, personal equipment, office equipment, measurement equipment, industrial robots) under a normal operation and use condition.

The products are not designed or warranted to meet the requirements of the applications listed below, whose performance and/or quality require a more stringent level of safety or reliability, or whose failure, malfunction or trouble could cause serious damage to society, person or property.

Please understand that we are not responsible for any damage or liability caused by use of the products in any of the applications below or for any other use exceeding the range or conditions set forth in this catalog.

- (1) Aerospace/Aviation equipment
- (2) Transportation equipment (cars, electric trains, ships, etc.)
- (3) Medical equipment
- (4) Power-generation control equipment
- (5) Atomic energy-related equipment
- (6) Seabed equipment
- (7) Transportation control equipment

- (8) Public information-processing equipment
- (9) Military equipment
- (10) Electric heating apparatus, burning equipment
- (11) Disaster prevention/crime prevention equipment
- (12) Safety equipment
- (13) Other applications that are not considered general-purpose applications

When using this product in general-purpose applications, you are kindly requested to take into consideration securing protection circuit/ equipment or providing backup circuits, etc., to ensure higher safety.

· All specifications are subject to change without notice.