

Specifications					
Product Name	PIR MOTION SENSOR "P	aPIRs" Model No.	EKMC160611	Page: 2	
<u>4.Characteristics</u> 4-1 Detection Performance Conditions for measuring: Ambient temperature=25°C(77°F) Operating voltage=5VDC					
Temperature difference Value Conditions concerning the					

	unerence		
(Note1) Detection	8°C(14.4°F)		1.Movement speed: 1.0m/s 2.Target concept is human body
Range	4°C(7.2°F)	up to 12m	(Object size:Around 700×250mm)

Note1:Depending on the temperature difference between the target and the surroundings, detection range will change.

		Value	Notes
	Horizontal	62°(±31°)	
Detection Area	Vertical	62°(±31°)	Refer to the section 4-5.
	Detection zones	128	

4-2 Maximum Rated Values

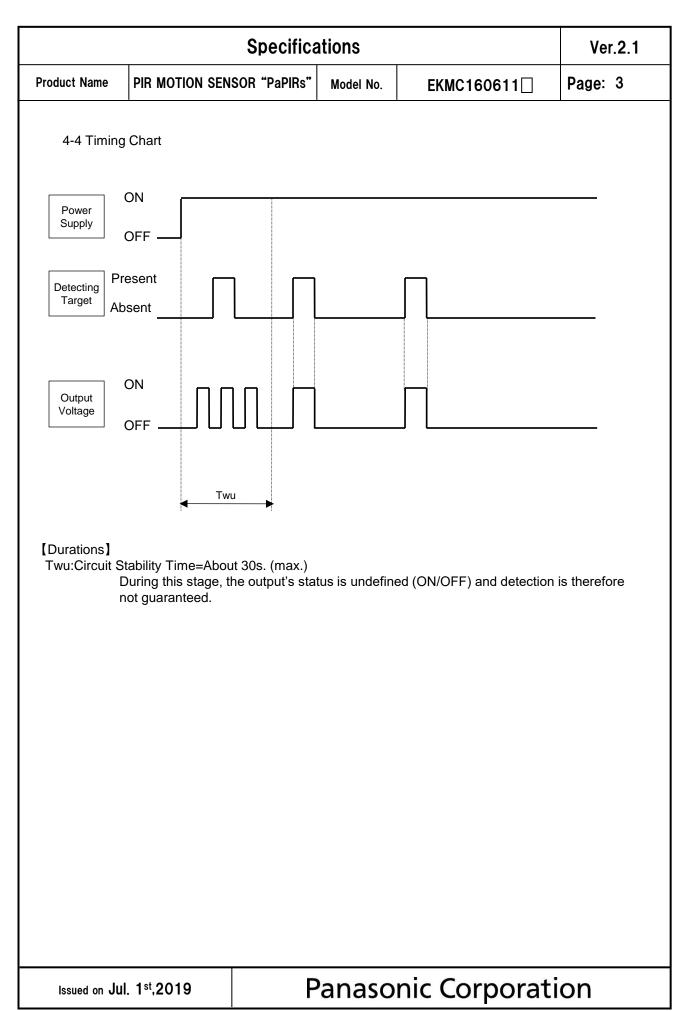
	Value	Unit
Power Supply Voltage	-0.3~7.0	VDC
Usable Ambient Temperature	-20∼+60°C (-4∼+140°F) Do not use in a freezing or condensation environment	
Storage Temperature	-20∼+70°C (-4∼+158°F)	

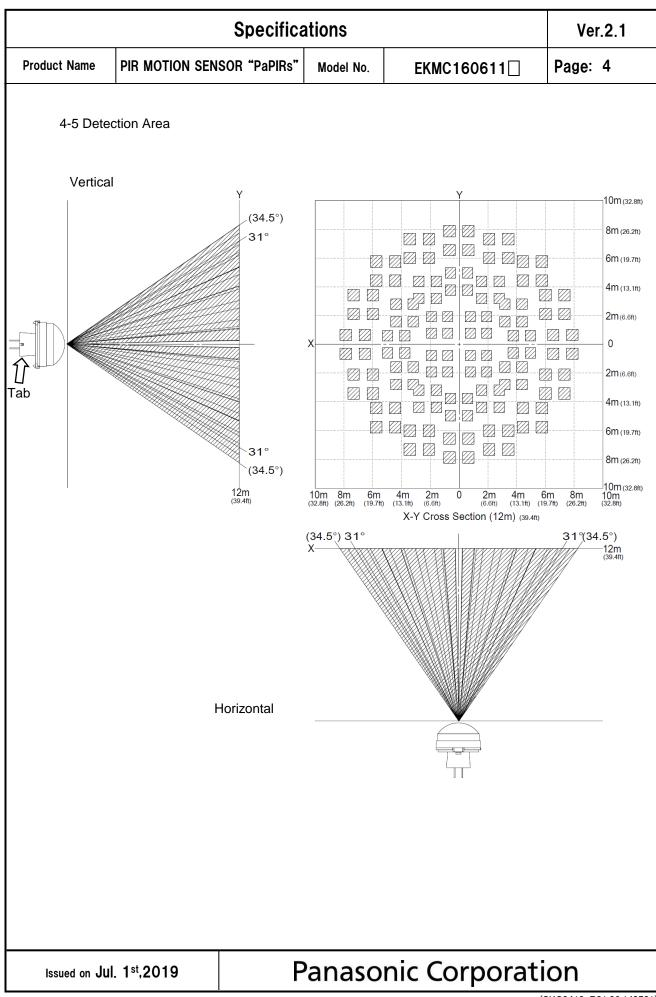
4-3 Electrical Characteristics

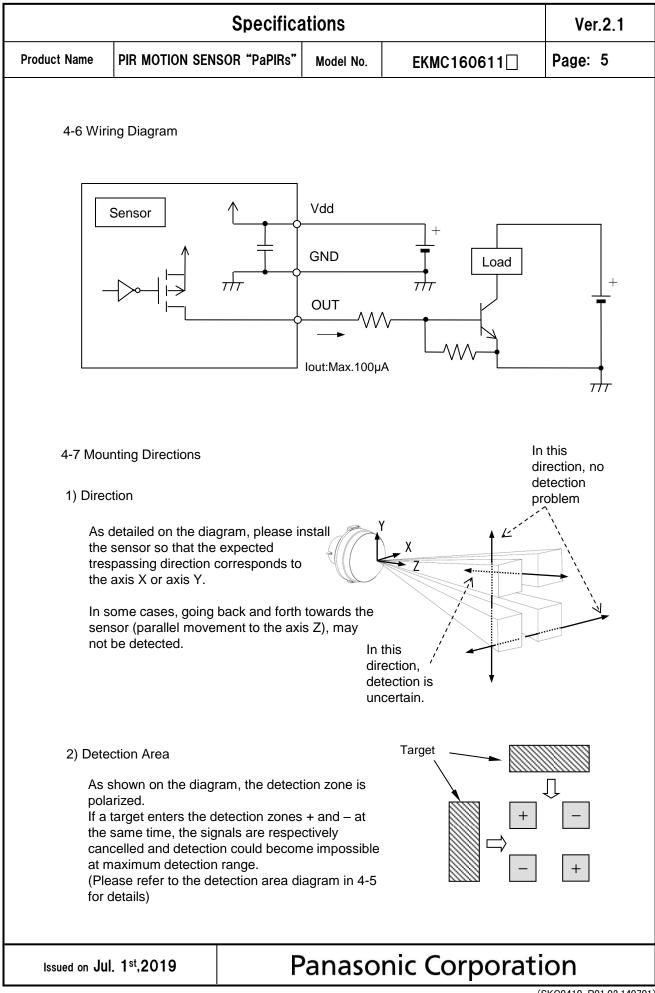
Conditions for Measuring: Ambient temperature=25°C(77°F)

	Symbol	Min	Avg.	Max	Unit	Special mention
Operating Voltage	Vdd	3.0	—	6.0	VDC	_
Electrical Current Consumption	Iw	—	170	300	μA	lout=0
Output Current	lout	—	_	100	μA	Vout≧Vdd-0.5
Output Voltage	Vout	Vdd-0.5	—	_	VDC	—
Circuit Stability Time (when voltage is applied)	Twu	_		30	S	_

Issued on Jul. 1st,2019







Specifications				
Product Name	PIR MOTION SENSOR "PaPIRs"	Page: 6		
	· · · ·			

5. Safety Precautions

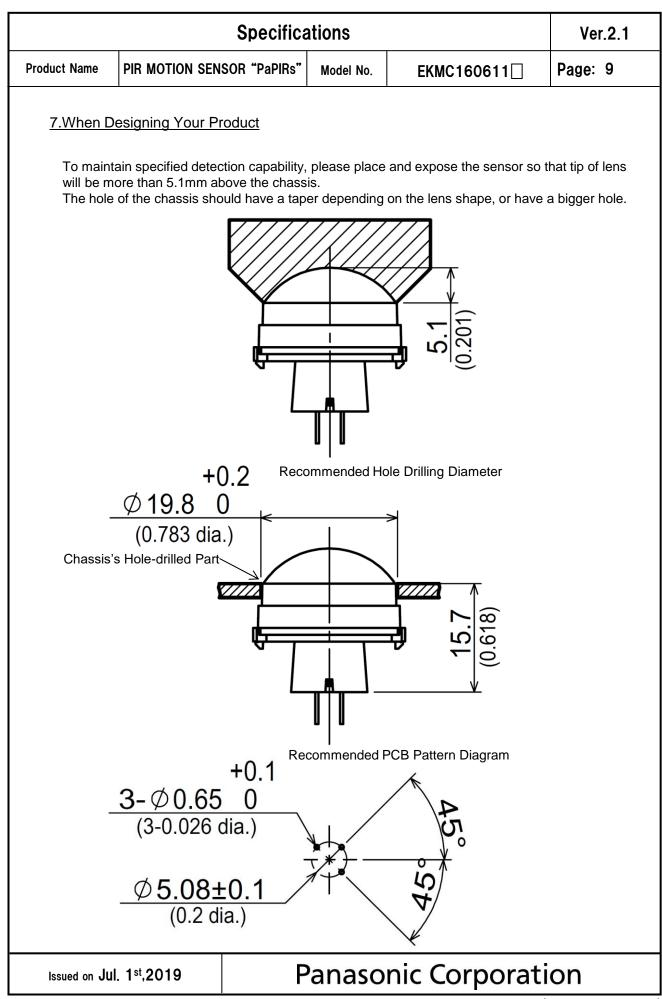
Head the following precautions to prevent injury or accidents.

- Do not use these sensors under any circumstance in which the range of their ratings, environment conditions or other specifications are exceeded. Using the sensors in any way which causes their specifications to be exceeded may generate abnormally high levels of heat, emit smoke, etc., resulting in damage to the circuitry and possibly causing an accident.
- 2) Our company is committed to making products of the highest quality and reliability. Nevertheless, all electrical components are subject to natural deterioration, and durability of a product will depend on the operating environment and conditions of use. Continued use after such deterioration could lead to overheating, smoke or fire. Always use the product in conjunction with proper fire-prevention, safety and maintenance measures to avoid accidents, reduction in product life expectancy or break-down.
- Before connecting, check the pin layout by referring to the connector wiring diagram, specifications diagram, etc., to verify that the connector is connected properly. Mistakes made in connection may cause unforeseen problems in operation, generate abnormally high levels of heat, emit smoke, etc., resulting in damage to the circuitry.
- 4) Do not use any motion sensor which has been disassembled or remodeled.
- 5) Failure modes of sensors include short-circuiting, open-circuiting and temperature rises. If this sensor is to be used in equipment where safety is a prime consideration, examine the possible effects of these failures on the equipment concerned, and ensure safety by providing protection circuits or protection devices. Example :
 - ·Safety equipments and devices
 - Traffic signals
 - ·Burglar and disaster prevention

	Ver.2.1					
Product Name	PIR MOTION SENSOR "PaPIRs"	Model No.	EKMC160611	Page: 7		
6.Operating	Precautions					
6-1 Basic F	Principles					
However, heat sour	s a pyroelectric infrared sensor th it may not detect in the following rce. Besides, it could also detect to and reliability of the system may	cases: lack o the presence	of movement, no temperatur of heat sources other than a	human body.		
1) Detect	ing heat sources other than the h	numan body, s	such as:			
b) Whe beam c) Sudd	I animals entering the detection a n a heat source for example sun hit the sensor regardless inside len temperature change inside or HVAC, or vapor from the humidifi	light, incande or outside the around the d	detection area.			
2) Difficu	Ity in sensing the heat source					
a cor b) Non-	s, acrylic or similar materials star rect transmission of infrared rays movement or quick movements of se refer to 4-1 for details about m	s, of the heat so	urce inside the detection are	-		
3) Expan	sion of the detection area					
	of considerable difference in the on area may be wider apart from			y temperature,		
4) Malfun	4) Malfunction / Detection error					
output o	Unnecessary detection signal might be outputted, on rare occasions, come from sudden outbreak output due to the nature of pyro-electric element. When the application does not accept such condition strictly, please implement the countermeasure by introducing pulse count circuit etc.					
6-2 Optima	al Operating Environment Conditi	ons				
2) Humid 3) Pressu	erature : Please refer to the ma lity Degree :15~85% Rh (Avoid ure : 86~106kPa	l condensation	n or freezing of this product)			
 Overheating, oscillations, shocks can cause the sensor to malfunction. This sensor is not waterproof or dustproof. Avoid use in environments subject to excessive moisture, condensation, frost, containing salt air or dust. 						
	use in environments with corrosiv	-				

Issued on Jul. 1st,2019

	Specifications				
Product Name	PIR MOTION SEN	ISOR "PaPIRs"	Model No.	EKMC160611	Page: 8
6-3 Hand	ling Cautions				
	ot solder with a sol sensor should be h	-		2°F), or for more than 3 sec	onds.
2) To m	naintain stability of	the product, alv	ways mount o	n a printed circuit board.	
,	ot use liquids to wa ormance.	ash the sensor.	If washing flu	id gets through the lens, it o	can reduce
4) Do r	ot use a sensor aft	er it fell on the	ground.		
,	sensor may be dan bins and be very ca			c electricity. Avoid direct ha duct.	nd contact with
,	n wiring the produce disturbances.	et, always use s	shielded cable	s and minimize the wiring le	ength to prevent
is hi	 The inner circuit board could be destroyed by a voltage surge. Use of surge absorption elements is highly recommended. Surge resistance : below the power supply voltage value indicated in the maximum rated values section. 				
Nois	Please use a stabilized power supply. Power supply noise can cause operating errors. Noise resistance : $\pm 20V$ or less (Square waves with a width of 50ns or 1µs) To reduce the effect of power supply noise, install a capacitor on the sensor's power supply pin.				
	 Operating errors can be caused by noise from static electricity, lightning, cell phone, amateur radio, broadcasting offices etc 				
10) Detection performance can be reduced by dirt on the lens, please be careful.					
,	11) The lens is made of soft materials (Polyethylene). Please avoid adding weight or impacts that might change its shape, causing operating errors or reduced performance.				
12) Operating "temperatures" and "humidity level" are suggested to prolong usage. However, they do not guarantee durability or environmental resistance. Generally, high temperatures or high humidity levels will accelerate the deterioration of electrical components. Please consider both the planned usage and environment to determine the expected reliability and length of life of the product.					
13) Do not attempt to clean this product with any detergent or solvent, such as benzene or alcohol, as these can cause shape or color alterations.					
14) Avoid storage in high, low temperature or liquid environments. As well, avoid storage in environments containing corrosive gas, dust, salty air etc. It could cause performance deterioration and the sensor's main part or the metallic connectors could be damaged.					
-	age conditions Femperature: Humidity: ase use within 1 yea	+5 ~ +40°C (- 30 ~ 75% ar after product		·)	
		1			
Issued on J I	ıl. 1 st ,2019	F	Panaso	nic Corporat	ion



	Ver.2.1			
Product Name	PIR MOTION SENSOR "PaPIRs"	Model No.	EKMC160611	Page: 10

8.Special Notice

As improvements are continually being made, the specifications or design of this product are subject to change without notice.

Please strictly follow the "Safety Precautions" and "Operating Precautions" on the specifications sheet. Normal functioning cannot be expected if used in environments or conditions other than those specified above.

We are deeply committed to providing the highest quality control for this product. Nevertheless:

- For issues not addressed above, we invite you to share your suggestions, or details about your company's usage conditions, installation, specifications, needs of end users, and applications for this sensor.
- 2) To reduce the risk of harm caused by product failure to human life or assets, this product should always be used in conjunction with other safety measures, such as protective circuitry, double layered circuit boards, etc., and used within the guaranteed performance, efficiency or special characteristics values stated in the specification sheet.
- 3) This product is warranted for a period of one year, from date of delivery, applicable only if the product is used in accordance with the precautions mentioned above and the specifications sheet. We will replace or repair at the delivery location any malfunctioning or defective part or entire product if such defect or malfunction is caused by us.

However, the above warranty shall be void in the following circumstances:

- a) Damage caused to something else than the product itself.
- b) Damage or loss resulting during transportation, storage or handling after the date of supply.
- c) Phenomenon unforeseeable in the state of the technology as of the supply date.
- d) Damage caused by natural or unnatural events such as fire, earthquake, flood, or conflicts beyond our control.

Issued on Jul. 1st,2019