

	Ver.1.1			
Product Name	PIR MOTION SENSOR "PaPIRs"	Model No.	EKMB120511	Page: 2

4.Characteristics

4-1 Detection Performance (Detection Area A) Conditions for measuring: Ambient temperature=25°C(77° F) Operating voltage=3VDC

	Temperature difference	Value	Conditions concerning the target
(Note1)			1.Movement speed: 1.0m/s
Detection	4°C(7.2° F)	Max 5m	2.Target concept is human body
Range			(Object size:Around 700 × 250mm)

Note1:Depending on the temperature difference between the target and the surroundings, detection range will change.

		Value	Notes
	Horizontal	122 $^{\circ}$ (\pm 61 $^{\circ}$)	
Detection Area	Vertical	35° $\begin{pmatrix} +10^{\circ} \\ -25^{\circ} \end{pmatrix}$	Refer to the section 4-6.
	Detection zones	88	

4-2 Detection Performance (Detection Area B) Conditions for measuring: Ambient temperature=25°C(77° F) Operating voltage=3VDC

	Temperature difference	Value	Conditions concerning the target
(Note1) Detection Range	8°C(14.4°F)	Max 5m	1.Movement speed: 1.0m/s 2.Target concept is human body (Object size:Around 700 × 250mm)

Note1:Depending on the temperature difference between the target and the surroundings, detection range will change.

		Value	Notes
	Horizontal	150° ($\pm75^\circ$)	
Detection Area	Vertical	20° ($\pm10^\circ$)	Refer to the section 4-6. (Ditection Area A is not included.)
	Detection zones	16	

Issued on Jul. 12th,2017

	Ver.1.1			
Product Name	PIR MOTION SENSOR "PaPIRs"	Model No.	EKMB120511	Page: 3

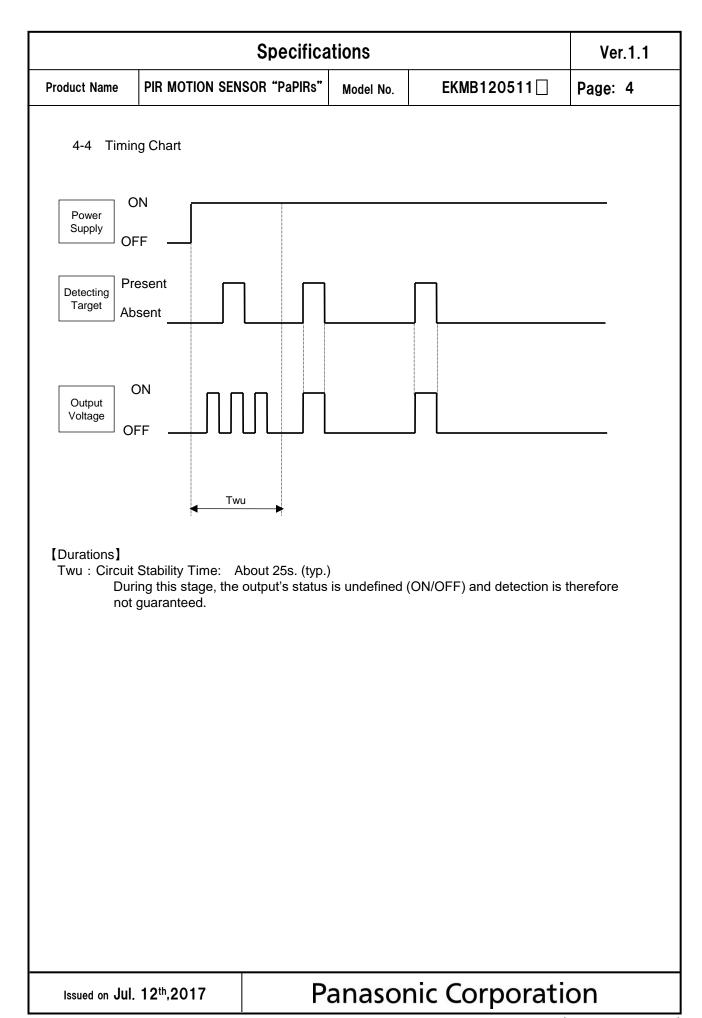
4-3 Maximum Rated Values

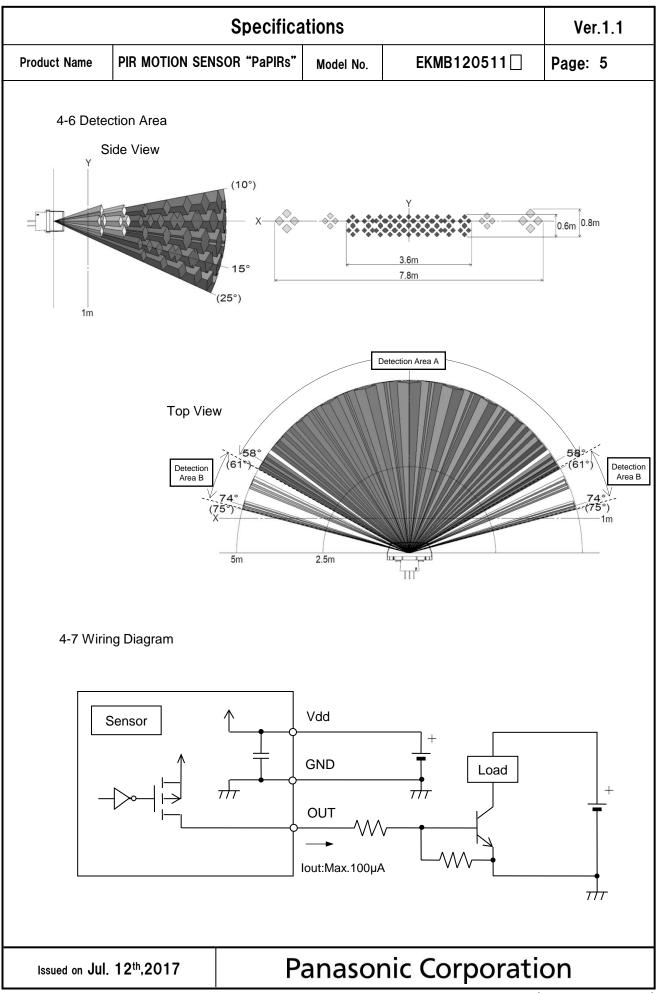
	Value	Unit
Power Supply Voltage	-0.3~4.5	VDC
Usable Ambient Temperature	-20∼+60°C (-4∼+140° F) Do not use in a freezing or condensation environment	
Storage Temperature	-20∼+70°C (-4∼+158° F)	

4-4 Electrical Characteristics

Conditions for Measuring: Ambient temperature: 25°C(77°F)

	Symbol	Min	Avg.	Max	Unit	Special mention
Operating Voltage	Vdd	2.3	_	4.0	VDC	—
Electrical Current Consumption	Iw	_	1.9	3.0	μA	lout=0
Output Current	lout	_	_	100	μA	Vout≧Vdd−0.5
Output Voltage	Vout	Vdd-0.5	_	_	VDC	_
Circuit Stability Time (when voltage is applied)	Twu	_	25	210	S	—





Specifications					
Product Name	PIR MOTION SENSOR "PaPIRs"	Model No.	EKMB120511	Page: 6	

5. Safety Precautions

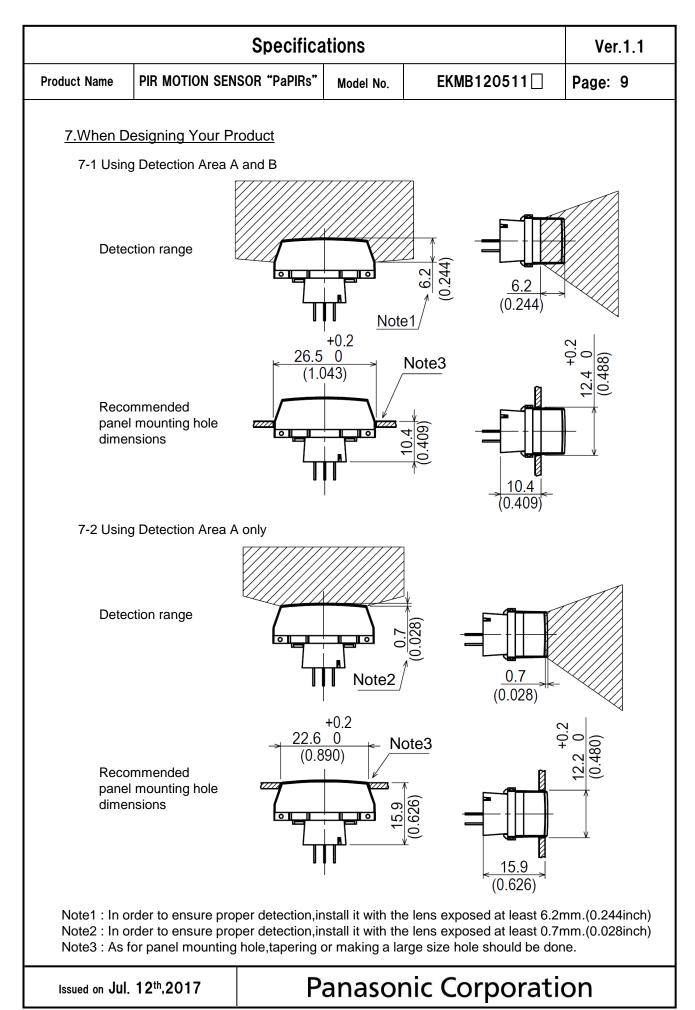
Head the following precautions to prevent injury or accidents.

- Do not use these sensors under any circumstance in which the range of their ratings, environment conditions or other specifications are exceeded. Using the sensors in any way which causes their specifications to be exceeded may generate abnormally high levels of heat, emit smoke, etc., resulting in damage to the circuitry and possibly causing an accident.
- 2) Our company is committed to making products of the highest quality and reliability. Nevertheless, all electrical components are subject to natural deterioration, and durability of a product will depend on the operating environment and conditions of use. Continued use after such deterioration could lead to overheating, smoke or fire. Always use the product in conjunction with proper fire-prevention, safety and maintenance measures to avoid accidents, reduction in product life expectancy or break-down.
- Before connecting, check the pin layout by referring to the connector wiring diagram, specifications diagram, etc., to verify that the connector is connected properly. Mistakes made in connection may cause unforeseen problems in operation, generate abnormally high levels of heat, emit smoke, etc., resulting in damage to the circuitry.
- 4) Do not use any motion sensor which has been disassembled or remodeled.
- 5) Failure modes of sensors include short-circuiting, open-circuiting and temperature rises. If this sensor is to be used in equipment where safety is a prime consideration, examine the possible effects of these failures on the equipment concerned, and ensure safety by providing protection circuits or protection devices. Example :
 - Safety equipments and devices
- Traffic signals
- Burglar and disaster prevention

	Specifica	itions		Ver.1.1
Product Name	PIR MOTION SENSOR "PaPIRs"	Model No.	EKMB120511	Page: 7
6.Operating	Precautions			
6-1 Basic	Principles			
Howeve heat sou	is a pyroelectric infrared sensor th r, it may not detect in the following irce. Besides, it could also detect t cy and reliability of the system may	cases: lack o the presence	of movement, no temperatur of heat sources other than a	a human body.
1) Dete	cting heat sources other than the	human body,	such as:	
b) Whe bean c) Sud	Ill animals entering the detection a en a heat source for example sun n hit the sensor regardless inside o den temperature change inside or HVAC, or vapor from the humidifi	light, incandes or outside the around the de	detection area.	
2) Diffic	ulty in sensing the heat source			
a co b) Non	es, acrylic or similar materials stan rrect transmission of infrared rays movement or quick movements o ase refer to 4-1 for details about m	, If the heat sou	irce inside the detection are	-
3) Expa	nsion of the detection area			
	e of considerable difference in the on area may be wider apart from t			y temperature,
4) Malf	unction / Detection error			
output	essary detection signal might be o due to the nature of pyro-electric o on strictly, please implement the o	element. Whe	en the application does not a	ccept such
6-2 Optin	nal Operating Environment Condit	ions		
2) Hum 3) Pres 4) Over 5) This mois	perature : Please refer to the ma idity Degree :15~85% Rh (Avoid sure : 86~106kPa heating, oscillations, shocks can d sensor is not waterproof or dustpr ture, condensation, frost, containin d use in environments with corrosi	d condensatio cause the sen roof. Avoid use ng salt air or c	on or freezing of this product sor to malfunction. e in environments subject to	

Issued on Jul. 12th,2017

			Specific	ations		Ver.1.1
Product N	ame	PIR MOTION SEN	SOR "PaPIRs'	, Model No.	EKMB120511	Page: 8
6-3	Handli	ing Cautions		·		
1)		t solder with a sol ensor should be h	-		2°F), or for more than 3 se	conds.
2)	To ma	aintain stability of t	he product, al	ways mount or	a printed circuit board.	
3)		t use liquids to wa mance.	sh the sensoi	. If washing flu	id gets through the lens, it c	an reduce
4)	Do no	t use a sensor aft	er it fell on the	ground.		
5)		ensor may be dan ns and be very ca	• •		c electricity. Avoid direct har duct.	nd contact with
6)		wiring the produc disturbances.	t, always use	shielded cable	s and minimize the wiring le	ngth to prevent
7)	is hig	hly recommendec e resistance : be			age surge. Use of surge abs e value indicated in the max	
8)	Noise	resistance : ±2	20V or less (S	quare waves w	noise can cause operating vith a width of 50ns or 1µs) capacitor on the sensor's po	
9)		ating errors can be broadcasting offic		bise from static	electricity, lightning, cell pho	one, amateur
10)	Detec	ction performance	can be reduc	ed by dirt on th	e lens, please be careful.	
11)			•	• • •	lease avoid adding weight o r reduced performance.	or impacts that
12)	12) Operating "temperatures" and "humidity level" are suggested to prolong usage. However, they do not guarantee durability or environmental resistance. Generally, high temperatures or high humidity levels will accelerate the deterioration of electrical components. Please consider both the planned usage and environment to determine the expected reliability and length of life of the product.					
13)		ot attempt to clean ese can cause sha	-		ent or solvent, such as benz	zene or alcohol,
14)	14) Avoid storage in high, low temperature or liquid environments. As well, avoid storage in environments containing corrosive gas, dust, salty air etc. It could cause performance deterioration and the sensor's main part or the metallic connectors could be damaged.					
15)	T€ Hi	ge conditions emperature: umidity: se use within 1 yea	30 ~ 75%	(+41 ∼ +104° cts delivery.	F)	
Issued	Issued on Jul. 12 th ,2017 Panasonic Corporation					on



Downloaded from Arrow.com.

(SKC0410-P01,02,140701)

	Specifica	tions		Ver.1.1
Product Name	PIR MOTION SENSOR "PaPIRs"	Model No.	EKMB120511	Page: 10
7-3 Rec	ommended PCB Pattern Diagram			
	+0.1 <u>3-ϕ 0.65 0</u> (3-0.026 dia.) <u>ϕ 5.08 \pm 0.1</u>			
	(0.2 dia.)			
8.Special	Notice			
	vements are continually being made without notice.	de, the specifi	cations or design of this pro	oduct are subject
	trictly follow the "Safety Precaution unctioning cannot be expected if us above.			
We are d Neverthe	leeply committed to providing the h less:	nighest quality	control for this product.	
or det	sues not addressed above, we inv ails about your company's usage o pplications for this sensor.		,	eds of end users,
alway layere	duce the risk of harm caused by pr s be used in conjunction with other d circuit boards, etc., and used wit cteristics values stated in the spec	r safety meas thin the guara	ures, such as protective cir nteed performance, efficier	cuitry, double
produ We w	product is warranted for a period of ct is used in accordance with the p ill replace or repair at the delivery l ct if such defect or malfunction is c	precautions mo	entioned above and the sp	ecifications sheet.
Howeve	r, the above warranty shall be void	in the followir	ng circumstances:	
b) Da	amage caused to something else t amage or loss resulting during trar ate of supply.			
d) Da	nenomenon unforeseeable in the s amage caused by natural or unnat conflicts beyond our control.			

Issued on Jul. 12th,2017